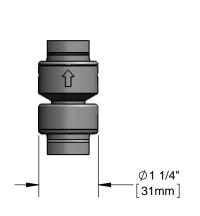
TAG:

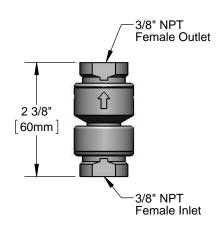
Dual Check Vacuum Breaker w/ Intermediate Vent

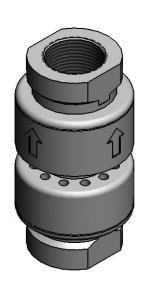
Architect/Engineering Specifications:

In-line continuous pressure dual check vacuum breaker with intermediate vent, polished chrome plated brass body, 3/8" NPT female inlet and outlet. Certified to ASME A112.18.1/CSA B125.1, NSF 61-Section 9, NSF 372 and CSA B64.8.

Job Name	
Model Specified	Quantity
Variations Specified	
Date	







Features & Benefits:

- In-line 3/8" continuous pressure dual check vacuum breaker with intermediate vent
- Polished chrome plated brass body
- 3/8" NPT female inlet and outlet
- Design prevents back siphonage and back-flow
- Material: Polished chrome plated brass body

Product Compliance:

- ASME A112.18.1 / CSA B125.1
- NSF 61 Section 9
- NSF 372 (Low Lead Content)
- CSA B64.8 (VB)

Warranty: One Year (Limited)

Performance Data:

• Pressure: 20 - 125 psi

Temperature: 40 °F - 140 °FFlow Rate: 7.27 GPM @ 60 psi











