

#### **Channels**

#### **Material**

Steel channels are cold-roll formed from strip steel. Aluminum and Fiberglass channels are extruded profiles.

#### **Material Thickness**

All Series 1200 12 gauge material
All Series 1400 14 gauge material
All Series 1600 16 gauge ribbed material


#### **Standard Lengths**

Standard lengths for channels are 10 ft. and 20 ft. with a tolerance of  $\pm 1/8$  in. Special lengths can be requested; however, minimum quantities may apply. Channels are sold per foot.

#### Warning

Load tables, charts, and design criteria provided in this catalogue are intended as guides only. Selection of proper product, support spacing, erection, and placement are the responsibility of the user.

When improperly used as tools of erection, pipe hanger products have occasionally failed. To avoid an accident, the user is cautioned to use the product only as it was intended.



#### **Concrete Inserts**

#### Materia

Superstrut continuous insert channel is manufactured from 12 gauge hot rolled strip steel in two basic sizes as follows:

#### **Cat. No. A302**

1-5/8 in. x 1-5/8 in. 7/8 in. slot

#### Cat. No. C302

1-5/8 in. x 1-3/8 in. 7/8 in. slot

#### **Standard Lengths**

Standard lengths are 10 ft. and 20 ft. Product is supplied with foam filler and end caps to prevent concrete from seeping into channel.

#### **Application**

For casting into concrete walls, floors or ceilings to provide for attachment anywhere along the continuous slot.

#### **Design Data**

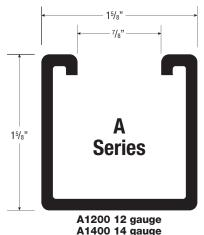
Load ratings as shown have a safety factor of 3 in 3000 lb. hard rock concrete. Where sound concrete does not exist, the load ratings shall not apply.

GoldGalv® hardware finish is standard for all Superstrut Concrete insert products. This is a multi-process finish of electro-plated zinc, followed by gold coloured zinc dichromate to give excellent corrosion resistance and a superior paint base.

For more information on load design, see page A57 for Engineering Data and Specifications



## **Channels at Full Scale** Available in 10 and 20 foot length

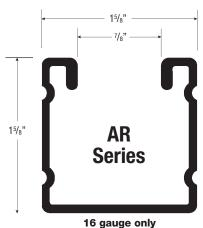


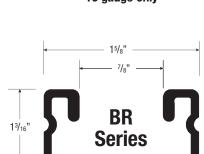
A1400 14 gauge

7/8"

B

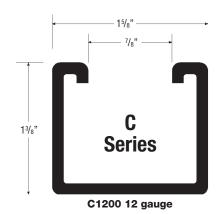
**Series** 





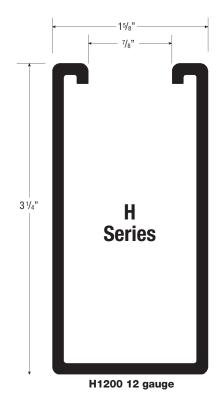
16 gauge only

B1200 12 gauge B1400 14 gauge



15/8" D **Series** D1200 12 gauge

27/16" **Series** E1200 12 gauge



13/16"



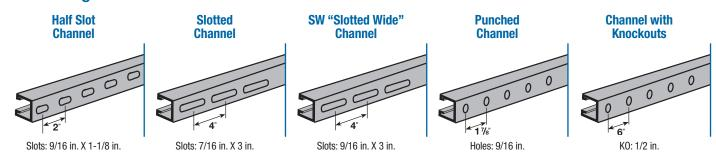
#### **Channel Selection Chart**

CHANNEL	HOLE CONFIGURATIONS				LENGTH	FINISH ON STEEL				SPECIAL MATERIALS					
Series	HS	S	SW	P	КО	ft.	B(C)	PG(C)	EG(C)	GoldGalv®	HDG(C)	GR(C),GY(C),WH(C)	AL(C)	T316L	SS6(C)
A1200						10 or 20									
A1400						10 or 20									
AR1600						10 or 20									
B1200						10 or 20									
B1400						10 or 20									
BR1600						10 or 20									
C1200						10 or 20									
D1200						10 or 20									
E1200						10 or 20									
H1200						10 or 20									

#### Legend

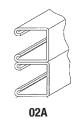
EXAMPLES		HOLE CONFIGURATION		FINISH ON STEEL		SPECIAL MATERIALS
A120010PG	Suffix		Suffix		Suffix	
Plain channel, 10 ft., pre-	blank	Plain, no holes	ВС	Bare	AL	Aluminum
galvanized finish	HS	Half slot	PGC	Pre-galvanized	SS6 (C)	Stainless Steel Type 316
B1400P10 Punched channel, 10 ft., GoldGalv® finish  E1200HS20HDG Half slot channel, 20 ft. hot dipped galvanized	s	Slotted	EGC	Electrogalvanized	T316L	Stainless Steel Type 316L
	sw	Slotted wide	Blank	GoldGalv®		
	P	Punched	HDGC	Hot dipped galvanized		
	ко	Knockout	GR,GY,WH	Epoxy paint in green (GR), grey (GY), or white (WH)		
		Standard offering		A minimum order quantity may apply		

# **Hole Configuration**



#### **Welded Combinations**

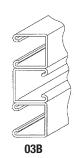






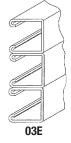


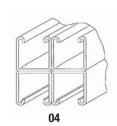












#### **EXAMPLES**

Two A1200 channels back to back are ordered as A1202. Two A1200 channels back to side are ordered as A1202C.

Back to back steel channel is riveted at every 4 inches. Aluminum back to back channel are extruded profiles. All other combinations are spot welded at every 4 inches. E and H series are not available in triple and quadruple.

#### **End Caps and Closure Strips**

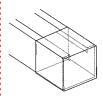
#### A804 End Cap

**RAWSEC** End Cap for D1200 Channel



Cat. No.	For Channel	Wt./C lb.		
A804EG	A1200	10		
	A1400 AR1600	10		
B804EG	B1400 BR1600	5		
C804EG	C1200	8		
E804EG	E1200	15		
H804	H1400	20		
RAWSEC	A1200	5 a (0.18 oz)		

# Safety End Cap



Cat. No.	For Channel	Wt./C lb.
A804NEOPWH	A1200 AR1600	1.75
	A1400	
<b>B804NEOPWH</b>	B1200 BR1600	5
H804NEOPWH	H1200	2

1-5/8 in. x 1-5/8 in. White Plastisol

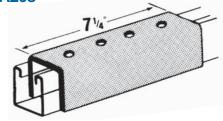
#### A243-1EGC End Cap



For A1200 Channel

Wt./C 16 lb.

# **A208**



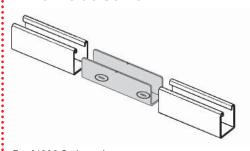
A208HDGC **A208EG** 

Does not include stud nut or bolts.

A208 A208SS6C

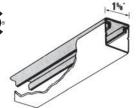
For A and AR Series channel. Wt./C 275 lb.

#### **A213 Inside Joiner**



For A1200 Series only. Available only in GoldGalv® finish.





AB844PGC

Pre-Galvanized Closure Strip

**AB844PCGY** 

Plastic Closure Strip Colour: Grey

AB844PC

Plastic Closure Strip Colour: Gold

For all channel. Standard lenghts 10 ft.

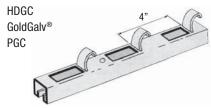




#### **Concrete inserts**

#### Concrete Channel Inserts

#### \*Finishes



Insert with end caps and foam closure strip installed.

Cat. No.	Length (ft.)	Gauge	Wt. (lb./ft.)
A302-10*	10		2.19
A302-20*	20	10	2.19
B302-10*	10	12	1.36
B302-20*	20		1.36

Design Load 2000 lb. per foot in hard rock concrete with a safety factor of 3.

Standard lengths: 10 ft. and 20 ft.

Length tolerance: 3/16 in.

# **Anchor Caps**


# \*Finishes EGC GoldGalv®

12 gauge, Wt./C: 30 lb./C A450\* For A Series

C450\* For C Series

From pieces of A, B, C channel and a pair of anchor caps, short concrete inserts can be fabricated in the field.

## 460-10TB Removable Plastic Closure Strip



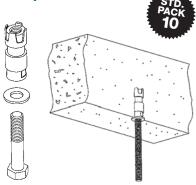
Designed as an added precaution to keep insert free of concrete. Closure strip fits all 1-5/8 in. wide strip inserts, regardless of depth.

Order per 10 foot, standard length is 10 ft.

Material - Black Plastic

Wt./C 52 lb.

# SI400 Spot Insert Kit



Cat. No.	Thred size	O.D. Insert	Wt./C lb.	
SI400-3/8	3/8 – 16	2x5/8	10	
SI400-1/2	1/2x13x1-1/4	2-1/2x7/8	35	

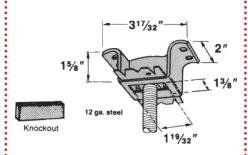
Other sizes available.

Maximum recommended load:

**SI400-3/8** = 450 lb./204 kg

**SI400-1/2** = 1000 lb./454 kg

# **452TB Spot Insert**



#### Standard Finish - GoldGalv®

An insert with a knockout saves covering the opening. Accommodates hanger rod sizes from 1/4 in. through 7/8 in. by means of an AB102 insert nut, to be ordered separately.

**Design load:** 1350 lb. in 3000 lb. hard rock concrete with a safety factor of 3.

Complies with Specification MSS SP69, Type 18.