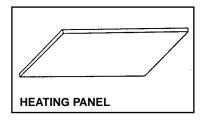
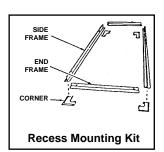


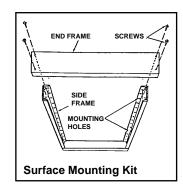
SUBMITTAL SHEET CP SERIES ELECTRIC RADIANT CEILING PANELS

470 Beauty Spot Rd. E, Bennettsville, SC 29512









CEILING PANELS

TAG	QTY.	CATALOG NUMBER	SIZE	VOLTS	WATTS	CUSTOM FEATURES

ACCESSORIES AND CONTROLS

TAG	QTY.	CAT. NO.	DESCRIPTION

DATE:	
PROJECT:	
ARCHITECT:	
ENGINEER:	
CONTRACTOR:	
SUBMITTED BY:	

STANDARD FEATURES CUTAWAY DRAWING OF A HEATING PANEL

24 GAUGE STEEL
BACK OF UNIT

MIN. 1 INCH. 1 POUND DENSITY
HIGH TEMPÉRATURE
FIBERGLASS INSULATION

ENCAPSULATED CASSETTE

ENCAPSULATED CASSETTE

22 GAUGE STEEL
FRONT OF UNIT
CRYSTALLINE SURFACE

METAL:

Back - 24 Gauge Galvanized or Aluminized Steel. Front - 22 Gauge Galvanized or Aluminized Steel. Sides - Overlapping Front and Back.

WIRE:

Internal - 200°C, 14 Gauge, Teflon insulated.
External - Pig Tails with 48" of 1/2" flexible conduit and connector for J-Box.

ELEMENT:

The encapsulated cassette element delivers a uniform temperature distribution over entire panel surface.

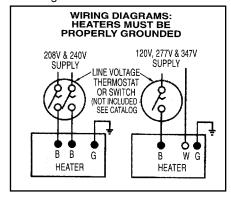
INSULATION:

Minimum 1 inch, 1 pound density, high temperature fiberglass.

SURFACE:

All ceiling and wall mounted panels are coated with unique crystalline surface. Birch white finish.

WIRING - For connection to the main power supply, the heater is completely prewired including green ground wire, with the lead wires housed in a 48-inch length of flexible metal conduit and connector for J-Box mounting.



UNIVERSAL HANGING CLIPS - All radiant ceiling panels are supplied with COMBINATION EARTHQUAKE/T-BAR GRIP CLIPS as a standard feature. These clips have holes for support chains or can be folded over the T-BAR to reduce lateral movement.

CERTIFICATION AND SAFETY

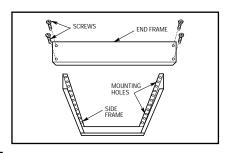
FIRE RATING - Heating panels do not have a fire rating, but construction is of fire retardant materials. Panels normally are treated like light fixtures. If necessary, acoustical tile can be placed on top of the panels.

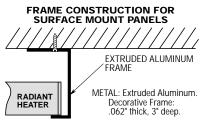
HAZARDOUS AREAS - Heating panels do not have a hazardous rating.

ACCESSORIES

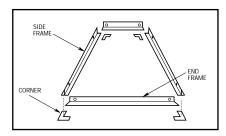
PRODUCT	DESCRIPTION
QSF2424	Surface Mounting Frame for
40. 2 . 2 .	24" x 24" Panels
QSF2448	Surface Mounting Frame for
Q3F2446	24" x 48" Panels
QRF2424	Recess Mounting Frame for
QRF2424	24" x 24" Panels
QRF2448	Recess Mounting Frame for
UKF2448	24" x 48" Panels

STANDARD FINISH - Standard mounting kits finished white to blend with standard panel birch white finish.

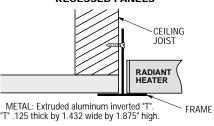




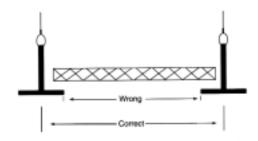
WOOD: Heaters can be framed in wood Consult your factory representative for specifics.



FRAME CONSTRUCTION FOR RECESSED PANELS



- * Measuring for Custom Ceiling Panels:
 - Panels are built to fit inside the dimensions given.
 - Measurements must be from "T" Bar OCenter Line to "T" Bar Center Line
 - Do Not Measure Opening



T-BAR SYSTEM CEILING TILE RADIANT MOUNTING CLIP CEILING TILE T-BAR GRID

CAT. NO.	VOLTS	WATTS	DIM. (IN.)
CP251F	120		
CP258F	208		
CP252F	240	250	
CP257F	277		
CP253F	347		
CP311F	120		24
CP318F	208		х
CP312F	240	310	24
CP317F	277		х
CP313F	347		1
CP371F	120		
CP378F	208		
CP372F	240	375	
CP377F	277		
CP373F	347		
CP501F	120		
CP508F	208		
CP502F	240	500	
CP507F	277		
CP503F	347		
CP621F	120		24
CP628F	208		Х
CP622F	240	625	48
CP627F	277		X
CP623F	347		1
CP751F	120		
CP758F	208		
CP752F	240	750	
CP757F	277		
CP753F	347		

CRYSTALLINE SURFACE - The panel's unique crystalline surface greatly enhances the radiant characteristics of the heating panel.

Radiant output is in the 8-10 micron wavelength. This is ideal for comfort. Human skin will absorb 99% of the radiant energy in these wavelengths. Humans themselves radiate heat predominately in that micron range. Without the panel's crystalline surface a panel will be less radiant, operate at higher temperature and produce energy at shorter wavelengths.

ELEMENT - Encapsulated cassette heating element assures uniform temperatures and long life.

CUSTOM FEATURES

1. CUSTOM SIZE PANELS

While a wide variety of panel sizes are listed as standard, the factory produces thousands of panels each year of varying widths and lengths to order.

SELECTION CHART

CATALOG	PANEL	WATT	WATTS PER PANEL NOMINAL PANEL LENGTH						
NUMBER	WIDTH	DENSITY	24"-35"	36"-47"	48"-59"	60"-71"	72"-83"	84"-95"	96"
	10-13	High Med. Low	155 130 105	235 195 155	315 260 210	390^ 325^ 260^	N/A N/A N/A	N/A N/A N/A	N/A N/A N/A
QT+**@@#	14-17	High Med. Low	235 195 155	350 295 235	470 390 315	585^ 490^ 390^	N/A N/A N/A	N/A N/A N/A	N/A N/A. N/A
	18-21	High Med. Low	315 260 210	470 390 315	625 520 415	780 650 520	940^ 780^ 625^	N/A N/A N/A	N/A N/A N/A
	22-28	High Med. Low	375 310 250	565 470 375	750 625 500	940 785 625	1125 940 750	1315 1095 875	1500 1250 1000

LEGEND: + Watt Density: H = High, M = Medium, L = Low
**Width of Panel

- 2. CUSTOM SIZE FRAMES

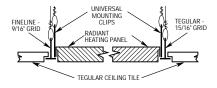
ACCESSORIES

CATALOG NO.	DESCRIPTION				
QSF**@@	Surface Mounting Frame				
QRF**@@	Recess Mounting Frame				
** Width of Heater (10" to 28") @ @Length of Heater (10" to 96")					

3. TEGULAR (revealed edge)

Tegular systems may utilize a standard grid with a 15/16" cross-T or a "fine line" grid with a 9/16" cross-T. The acoustical tile is notched to hang below the grid creating the revealed edge. Tegular panels are built with a support angle on all four sides to allow the panel front to drop flush with the finished ceiling.

REVEALED EDGE CEILING SYSTEM TEGULAR FINELINE TEGULAR



Tegular and Fine line Tegular panels are supplied **standard** with universal mounting clips installed for support chain.

4. CONCEALED SPLINE SYSTEMS

^ Maximum Panel Length = 60 inches

These systems utilize ceiling tiles notched to hide the T-bar grid. heating panels will be treated in a manner similar to the lights in such a system. We will build a custom recessed frame and panel to fit inside the grid opening. The recessed frame will be suspended independently from the T-bar grid. The result is a flush-mounted panel with an exposed trim finishing off the adjacent tiles and supporting the panel.

5. SILKSCREEN

Radiant heating panels can be silk screened to provide an architectural blend with leading acoustical tiles. For T-bar, concealed spline and tegular ceiling systems.

6. CUSTOM COLORS

Radiant heating panels can be painted any color desired with high temperature acrylic paints without affecting panel performance.

Radiant energy is emitted from heating panels in the 8-10 micron wavelength range. One of the principal characteristics of this wavelength is that it is not color selective as are shorter wavelengths. Consequently, the surface color of the panel is unimportant to heating efficiency and can be considered solely in the light of aesthetics.

7. PANEL FRONTS FOR A CONTINUOUS CEILING LINE

To provide a continuous ceiling line around the perimeter of a building, the factory can provide panel fronts to be interspersed between the functioning heating panels. Field-trimmable filler panels also are available.

8.SEAL TIGHT FLEXIBLE CONDUIT AND CONNECTORS

Radiant ceiling panels come with 1/2" Greenfield flexible conduit and straight connectors as standard equipment. Seal tight connectors and conduit can be substituted at the factory if panels are to be used in high moisture areas or if required by local electrical codes.

9. FACTORY SILICONE SEALED

PANELS FOR USE IN HIGH MOISTURE AREAS - Exterior moisture and condensation do not affect heating panel performance, but water inside the unit can cause the panel to fail. Panels being used in locker rooms and swimming pool areas should be totally sealed with silicone at the factory before shipment. If there is a chance of moisture above the ceiling, then seal tight conduit and seal tight connectors also should be used.

10. LONGER FLEXIBLE CONDUIT

Panels will replace the standard 48" Greenfield with up to 11' of 1/2" flexible conduit.

11. CONTROLS

P/E Switches - factory prewired to heaters. 20 amps - 120V, 240V, 208V and 277V.

Power Relay - factory prewired to heaters. 30 amps single pole, 120 volt holding coil.

12. HEAVIER DUTY PANELS

For special installations the factory can use heavier gauge steel in the construction of the panels.

13. STAINLESS STEEL CONSTRUCTION

PANELS FOR CHLORINE STORAGE AREAS - Special stainless steel panels are available for chlorine storage areas. Panels will be equipped with seal tight connectors and silicone sealed.

14. MODULAR WIRING SYSTEMS

For specific jobs, the factory can substitute modular connectors for the straight connectors and pig tails that are standard equipment.

ARCHITECT'S & ENGINEER'S SPECIFICATIONS *

The electric ceiling heating panel shall be as manufactured by QMark, A Division of Marley Engineered Products,
Bennettsville, SC. The construction and design shall permit it to be: recessed ceiling mounted with the use of Recessed Mounting Kit, fit into standard or custom designed modules of a T-bar suspended ceiling, or surface mounted with the use of a Surface Mounting Kit. Panels shall include the custom features listed below.

HEATING ASSEMBLY: The heating assembly shall be UL Listed and CSA Certified and shall consist of powdered graphite encapsulated in a plastic laminate with heavy duty copper buss bars running the entire length, backed by 1 inch, 1 pound density high temperature fiberglass insulation to insulate against heat loss to the ceiling and separated from the inside of the panel by a dielectric insulation to assure uniform heat transfer throughout the entire radiating surface of the heater. The rated input shall be: (62.5 watts/sq. ft. with an average temperature of not more than 165 degree F.) or (95 watts/sq. ft. with an average surface temperature of 200 degree F.), to assure long trouble free life.

The panel voltage shall be _______(120, 208, 240, 277)

WIRING: For connection to the main power supply, the heater shall be

completely prewired, with the lead wires housed in a 48 inch length of flexible metal conduit and connector for J-Box mounting. Appropriate wiring diagrams shall appear on the back of the panel.

PANEL ASSEMBLY: The metal heating panel, containing the completely prewired heating assembly, shall be of 22 gauge formed galvanized steel front and 24 gauge formed galvanized steel back. Sides are overlapping front and back panels riveted together.

FINISH: The front of the heating panel shall be QMark's unique multi-faceted crystalline type surface finished with high temperature silicone paint.

CUSTOM FEATURES: Radiant heating panels shall be provided with the following custom features:

CUSTOM SIZE
in. Length, in Width.
SILK SCREENING to blend with
acoustical tile.
TEGULAR (Revealed edge)
CUSTOM COLOR to match
architectural samples.
PAINTED FRAME to match heater
(Surface or Recess only)
FACTORY SILICONE SEALED
SEAL TIGHT FLEXIBLE CONDUIT
and CONNECTORS
LONGER FLEXIBLE CONDUIT

Total length ____ in. by 1/2"
(Max Length 132")
___HEAVY DUTY CONSTRUCTION
___Gauge front
___Gauge back

__STAINLESS STEEL
CONSTRUCTION
___Panel

___Frame ___**EARTHQUAKE CLIPS**

SURFACE MOUNTING

Surface Mounting Kit shall come in a separate carton which contains: two side frames, two end frames and eight assembly screws.

Frame shall be field assembled before installing on ceiling.

RECESS MOUNTING

Recess Mounting Kit shall come in a separate carton which contains: four frame sections and four corner pieces.

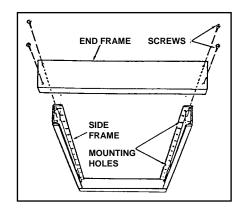
Recess mounting shall require a: (Panel Length + 3/8") X (Panel Width + 3/8") cutout in the ceiling and a secure method of support.

*QMark reserves the right to change specifications without prior notice.

SURFACE MOUNTING

Surface Mounting Kit shall come in a separate carton which contains: two side frames, two end frames and eight assembly screws

Frame shall be field assembled before installing on ceiling.



RECESS MOUNTING

Recess Mounting Kit shall come in a separate carton which contains: four frame sections and four corner pieces.

Recess mounting shall requires a: (Panel Length + 3/8") X (Panel Width + 3/8") cutout in the ceiling and a secure method of support.

