TRC | safety products

High Power Equipment Ground Fault Protective Devices (EGFPD) and GFCI/ELCI Adjustables

High Power Equipment Ground Fault Protective Devices (EGFPD) and GFCI/ELCI Adjustables

Configured for both in-line and bulk head mount. Engineered to trip within 25 milliseconds. Protects:

- Motors
- Manufacturing Equipment

44610 001-1 GFCI/ELCI

Volts/Amps: 208-240V/30A

44640 001-1 GFCI/ELCI

Volts/Amps: 208-240V/60A

44620 001-1 GFCI/ELCI

Volts/Amps: 480V/30A

Volts/Amps: 480V/60A

Trip Level: 6,10 & 30 mA

Trip Level: 6,10 & 30 mA

44630 001-1 GFCI/ELCI

Trip Level: 6,10 & 30 mA

Trip Level: 6,10 & 30 mA

Three Phase

Three Phase

Three Phase

Three Phase

- Pumping Systems
- Welders Hoists
- Pressure Washers

To prevent equipment startup after EGFPD or GFCI/ELCI trips, manual reset required. Will reset on power restoration following disruption of primary power. Key enables trip level selection and locks at a trip level with key removal.

FEATURES

44110 012-1 EGFPD*

- Volts/Amps: 208-240V/30A
- Trip Level: 10, 30 & 50 mA
- Three Phase

44140 012-1 EGFPD*

- Volts/Amps: 208-240V/60A
- Trip Level: 10, 30 & 50 mA
- Three Phase

44120 012-1 EGFPD*

- Volts/Amps: 480V/30A
- Trip Level: 10, 30 & 50 mA
- Three Phase

44130 012-1 EGFPD*

- Volts/Amps: 480V/60A
- Trip Level: 10, 30 & 50 mA

Three Phase

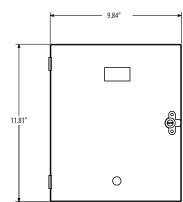


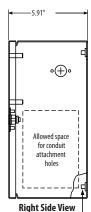
TECHNICAL DATA

Response time for ground fault	25mS - typical
Frequency	50 / 60 Hz
Endurance	3,000 operations minimum
Overload Current	six times rated current
Operating temperature range	-20°C to+40°C
Insulation voltage	1500 VRMS - 1 Min.
Power On indication	lighted indicator
Drop out voltage	60% rated voltage - typical
Reset type	auto
Connection type	user attachable
Enclosure	NEMA 4 16 gauge steel




44110 012-1





Front View







Coleman Cable Inc. 800.323.9355 • www.colemancable.com