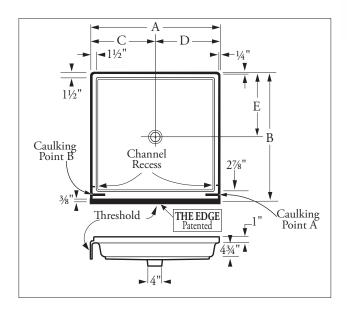


One Piece, single threshold model for recessed installation. Features 1" flange on three remaining sides. Note: The Edge is a 4th Flange. Integral drain with Wedge-Lok[®] Seal.



Edge Dimension: 3/8" w x 3/8" h

Model	Α	В	С	D	Е	WT.
3636-1	36"	36"	18"	18"	18"	44
3642-1	36"	42"	18"	18"	21"	53
4234-1	42"	34"	21"	21"	17"	54
4242-1	42"	42"	21"	21"	21"	58
4832-1	48"	32"	24"	24"	16"	54
4834-1	48"	34"	24"	24"	17"	56
6034-1	60"	34"	30"	30"	17"	66

Dimensions subject to change without notice.

Contact Florestone Products to verify product specifications.

Standards:

I.A.P. M.O. International Association of Plumbing and Mechanical Officials File No. 0687

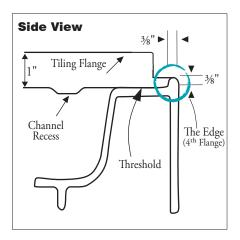
ANSI American National Standards Institute - Specifications Z-124.2.

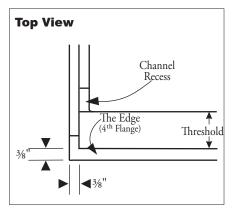
HUD/FHA National Specifications UN-73.



Florestone Recess Shower Receptors with THE EDGE Patent No. US D540, 926 S









FLORESTONE PRODUCTS CO., INC.

2851 Falcon Drive • Madera, CA 93637

T. 559.661.4171 • T. 800.446.8827

Florestone Saflor® **Recess Shower** Receptors

Architect's **Specifications**

Furnish and install Saflor® Shower Receptor manufactured by Florestone Products Co. (Model Number - see table.) The receptor shall be furnished with slip-resistant design that does not interfere with the flow of water nor trap it. Receptor to have integral molded drain (Note: 3634-1 not available with integral drain or as a Corner Model). Receptor to have not less than 1" flange on remaining sides. Receptor to be stain, and fungus resistant. Color to be off-white (unless other specified) and will be resistant to fading and abrasion.

Model shall conform to ANSI-Z124.1.2-2005

SAFLOR® Options and Accessories

Strainer, Chrome Biscuit, Bone Strainer, Plastic Josam Jiffy-Joint™ Wedge-Lok® Seal Repair Kit

Strainer, Brass

Dimensions subject to change without notice

Contact Florestone Products to verify product specifications.



FLORESTONE PRODUCTS CO., INC.

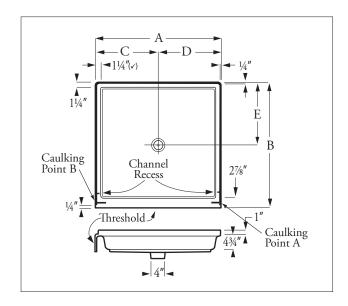
2851 Falcon Drive • Madera, CA 93637

T. 559.661.4171 • T. 800.446.8827

F. 559.661.2070 • florestone.com



One piece, single threshold model for recessed installation. Features 1" flange on three remaining sides. Integral drain with Wedge-Lok® Seal.



			_			
Model	Α	В	С	D	Е	WT.
3232-1*	32"	32"	16"	16"	16"	40
3434-1	34"	34"	17"	17"	17"	42
3634-1**	35½"	33½"	17½"	17¾"	16"	56
5434-1	54"	34"	27"	27"	17"	76
6032-1	60"	32"	30"	30"	16"	76

^{*} Does not meet I.A.P.M.O. minimum size requirements. Check local codes.

Standards:

I.A.P.M.O. International Association of Plumbing and Mechanical Officials

ANSI American National Standards Institute - Specifications Z-124.2.

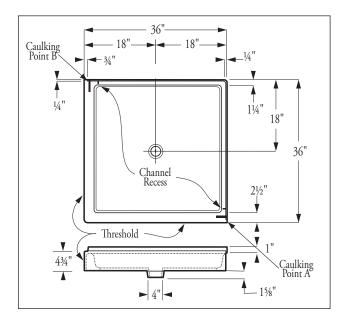
HUD/FHA National Specifications UN-73.



^{**} Integral drain not available with this model (3634-1). Supplied with 101 PNC non-caulk drain.



One piece, double threshold model for corner installation. Square 36" x 36" dimension allows either right-hand or left-hand corner installation.



Model	Weight	
3636-2	53	

Florestone Saflor® Model 3636-2 Corner Shower Receptors

Architect's Specifications

Furnish and install 3636-2 Saflor® Shower Receptor manufactured by Florestone Products Co. The receptor shall have a slip-resistant design that does not interfere with the flow of water nor trap it. Receptor to have integral molded drain and square finished design to allow either right-hand or left-hand installation. Receptor to have not less than 1" flange on two sides and to be stain and fungus resistant. Color to be off-white (unless other specified) and will be resistant to fading and abrasion.

Model shall conform to ANSI-Z-124.2.

SAFLOR® Options and Accessories

Biscuit, Bone

Josam Jiffy-Joint™

Wedge-Lok® Seal

Strainer, Brass

Strainer. Chrome

Strainer, Plastic

Repair Kit

Dimensions subject to change without notice.

Contact Florestone Products to verify product specifications.

Standards:

I.A.P.M.O. International Association of Plumbing and Mechanical Officials

File No. 0687.

ANSI American National Standards Institute - Specifications Z-124.2.

HUD/FHA National Specifications UN-73.





FLORESTONE PRODUCTS CO., INC.

2851 Falcon Drive • Madera, CA 93637

T. 559.661.4171 • T. 800.446.8827

Florestone Saflor® Corner Shower Receptors

Architect's Specifications

Furnish and install Saflor® Shower
Receptor manufactured by Florestone
Products Co. (Model Number - see table)
The receptor shall be furnished with a
slip-resistant design that does not interfere
with the flow of water nor trap it. Receptor
to have integral molded drain and sill with
aluminum cap on the side adjacent to the
threshold. Receptor to have not less than 1"
flange on remaining sides. Receptor to be
stain and fungus resistant. Color to be
off-white and will be resistant to fading and
abrasion. Model shall conform to
ANSI-Z-124.2.

SAFLOR® Options and Accessories

Josam Jiffy-Joint™

Wedge-Lok® Seal

Strainer, Brass

Strainer, Chrome

Strainer, Plastic

Repair Kit

SPECIFY RIGHT OR LEFT-HAND SILL.

CORNER





Right Hand

Left Hand



FLORESTONE PRODUCTS CO., INC.

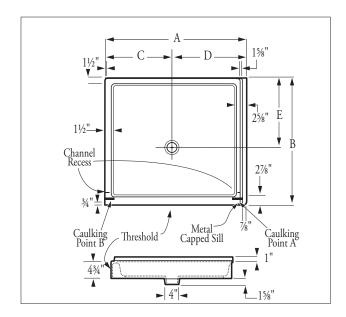
2851 Falcon Drive • Madera, CA 93637

T. 559.661.4171 • T. 800.446.8827

F. 559.661.2070 • florestone.com



One piece, right or left-hand corner model with metal capped sill 3/4" wide and 11/4" high for glass side wall installation on left or right side of threshold.



Model	Α	В	С	D	Ε	WT.
3232-2	33%"	32"	16"	173⁄8"	16"	50
3434-2	35%"	34"	17"	18%"	17"	54
4234-2	43%"	34"	21"	223/8"	17"	64
4832-2	49%"	32"	24"	25%"	16"	70
4834-2	49%"	34"	24"	25%"	17"	75
5434-2	55%"	34"	27"	28%"	17"	84
6032-2	61%"	32"	30"	31%"	16"	86
6034-2	61%"	34"	30"	31%"	17"	96

Dimensions subject to change without notice.

Contact Florestone Products to verify product specifications.

Standards:

I.A.P.M.O. International Association of Plumbing and Mechanical Officials

File No. 0687.

ANSI American National Standards Institute - Specifications Z-124.2.

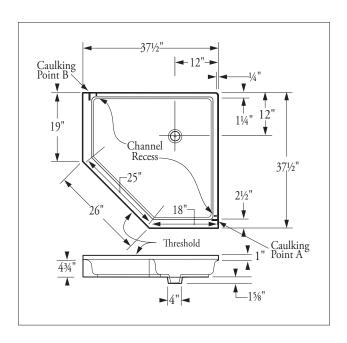
HUD/FHA National Specifications UN-73.





Neo Angle Model

One piece, molded receptor with center door opening for corner installation. 1" flange on two sides. Integral drain with Wedge-Lok® Seal.



Model	Weight	
371/2 NFO	60	

Dimensions subject to change without notice.

Contact Florestone Products to verify product specifications.

Standards:

I.A.P. M.O. International Association of Plumbing and Mechanical Officials

File No. 0687.

ANSI American National Standards Institute - Specifications Z-124.2.

HUD/FHA National Specifications UN-73.



Florestone Saflor® Molded NEO-Angle Corner Receptor Model 37½ NEO

Architect's Specifications

Furnish and install Saflor® Model 37½
Neo Shower Receptor manufactured by
Florestone Products Co. The receptor shall
be furnished with slip-resistant design that
does not interfere with the flow of water nor
trap it. Receptor to have integral molded
drain. Receptor to have not less than 1"
flange on two sides. Receptor to be stain,
and fungus resistant. Color to be off-white
(unless other specified) and will be
resistant to fading and abrasion. Model
shall conform to ANSI-Z-124.2.

SAFLOR® Options and Accessories

Biscuit, Bone

Josam Jiffy-Joint™

Wedge-Lok® Seal

Strainer, Brass

Strainer. Chrome

Strainer, Plastic

Repair Kit

FLORESTONE A Spec Above:

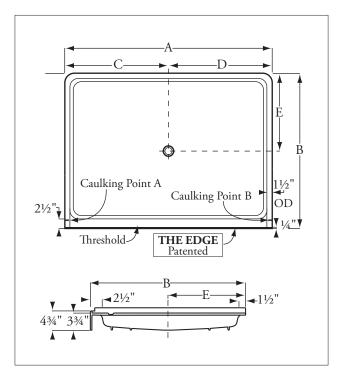
FLORESTONE PRODUCTS CO., INC.

2851 Falcon Drive • Madera, CA 93637

T. 559.661.4171 • T. 800.446.8827



One piece, single threshold model for recessed installation. Features 1" flange on three remaining sides. Center drain.



Mode	I A	В	С	D	E	WT.
3636F	36"	35¾"	18"	18"	18"	38
3642F	42"	36"	21"	21"	18"	45
4242F	42"	42"	21"	21"	21"	50
3448F	48"	34"	24"	24"	17"	44
3648F	473/4"	351/2"	24"	24"	18"	36
4248F	473/4"	413/4"	24"	24"	21"	47
4848F	473/4"	48"	24"	24"	24"	50
3460F	60"	34"	30"	30"	17"	50
3660F	60"	351/2"	30"	30"	17¾"	50
4260F Standard	59¾" s:	41½"	30"	30"	203/4"	60

I.A.P.M.O. International Association of Plumbing and Mechanical Officials

File No. 0687.

ANSI American National Standards Institute - Specifications Z-124.2.

HUD/FHA National Specifications UN-73.



Florestone Molded Fiberglass Shower Receptors with THE EDGE

Architect's Specifications

Furnish and install molded fiberglass one piece shower unit manufactured by Florestone Products Company. Unit to be manufactured of gel-coated fiberglass meeting Class C Flame Retardance and to be supplied with slip-resistant floor laminated for extra rigidity. Color will be white (unless otherwise specified). Unit to be supplied with a 2" PNC non-caulk drain.

Standard Color: White

Optional Colors

Color matching most major manufacturers' colors are available.

Colors

Standard: White, Bone

Special: Granite (see pg. 12)

Dimensions may vary ± 1/4" inch.

Please check unit before installation.

Place receptor on a bed of mortar or plaster for warranty compliance.

Dimensions subject to change without notice.

Contact Florestone Products to verify product specifications.



FLORESTONE PRODUCTS CO., INC.

2851 Falcon Drive • Madera, CA 93637

T. 559.661.4171 • T. 800.446.8827

Florestone Saflor® Model 3232F Corner Molded Fiberglass Shower Receptors

Architect's Specifications

Furnish and install 3232F Corner Shower Receptor manufactured by Florestone Products Co. The receptor shall be furnished with slip- resistant design that does not interfere with the flow of water nor trap it. Receptor to have not less than 1" flange on two sides. Receptor to be stain and fungus resistant. Color to be white (unless other specified) and will be resistant to fading and abrasion. Model shall conform to ANSI-Z-124.2.

SAFLOR® Options and Accessories

Standard: White, Bone, Biscuit Special: Granite (see pg. 12)

Strainer, Brass

Strainer, Chrome

Strainer, Plastic

Repair Kit

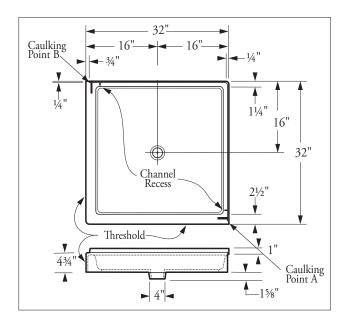
Dimensions may vary ± 1/4" inch.

Please check unit before installation.

Place receptor on a minimum 1/4" bed of mortar or plaster for warranty compliance.



One piece, double threshold model for corner installation. Square 32" x 32" dimension allows either right-hand or left-hand corner installation.



Model	Weight	
3232F	59	



FLORESTONE PRODUCTS CO., INC.

2851 Falcon Drive • Madera, CA 93637

T. 559.661.4171 • T. 800.446.8827

F. 559.661.2070 • florestone.com

Dimensions subject to change without notice.

Contact Florestone Products to verify product specifications.

Standards:

I.A.P. M.O. International Association of Plumbing and Mechanical Officials

File No. 0687.

ANSI American National Standards Institute - Specifications Z-124.2.

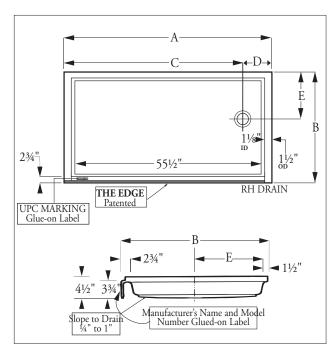
HUD/FHA National Specifications UN-73.





One piece, single threshold model for recessed installation. Features 1" flange on three remaining sides. End drain.

Specify RH or LH Drain



One piece, single threshold model for recessed installation. Features 1" flange on three remaining sides. End drain.

MOLDED FIBERGLASS END-DRAIN SHOWER RECEPTORS

Model	Α	В	С	D	Е	WT.
3060F	60"	30"	52"	8"	15"	45
3260F	60"	32"	52"	8"	15"	45

Dimensions subject to change without notice.

Contact Florestone Products to verify product specifications.

Standards:

I.A.P.M.O. International Association of Plumbing and Mechanical Officials

File No. 0687.

ANSI American National Standards Institute - Specifications Z-124.2.

HUD/FHA National Specifications UN-73.



Florestone Model 3060F & Model 3260F Molded Fiberglass Shower Receptor with THE EDGE

60" x 30" Weight: 45 lbs.

Architect's Specifications

Furnish and install one piece shower unit Model 3060F and 3260F as manufactured by Florestone Products Company. Unit to be manufactured of gel-coated fiberglass meeting Class C Flame Retardance and to be supplied with slip-resistant floor laminated for extra rigidity. Color will be white (unless otherwise specified). Unit to be supplied with a 2" PNC non-caulk drain.

Standard Color: White

Optional Colors

Color matching most major manufacturers' colors are available.

Colors

Standard: White, Bone, Biscuit Special: Granite (see pg. 12)

Dimensions may vary ± 1/4" inch.

Please check unit before installation.

Place receptor on a minimum 1/4" bed of mortar or plaster for warranty compliance.



FLORESTONE PRODUCTS CO., INC.

2851 Falcon Drive • Madera, CA 93637

T. 559.661.4171 • T. 800.446.8827

Florestone Model 3060F-BF **Barrier-Free Molded Fiberglass Shower Receptor**

60" x 30" Weight: 40 lbs.

Architect's **Specifications**

Furnish and install one piece, barrier-free shower unit Model 3060F-BF as manufactured by Florestone Products Company. Unit to be manufactured of gel-coated fiberglass meeting Class C Flame Retardance and to be supplied with slip-resistant floor laminated for extra rigidity. Color will be white (unless otherwise specified). Unit to be supplied with a 2" PNC non-caulk drain.

Standard Color: White

Optional Colors

Color matching most major manufacturers' colors are available.

Colors

Standard: White, Bone, Biscuit Special: Granite (see pg. 12)

Dimensions may vary $\pm \frac{1}{4}$ " inch. Please check unit before installation.

Place receptor on a minimum 1/4" bed of mortar or plaster for warranty compliance.

A Spec Above."

FLORESTONE PRODUCTS CO., INC.

2851 Falcon Drive • Madera, CA 93637

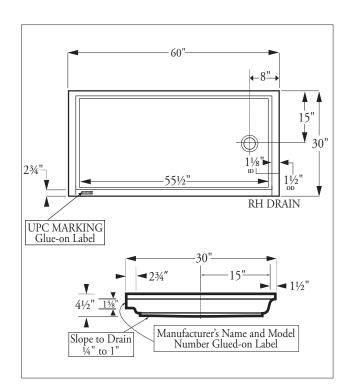
T. 559.661.4171 • T. 800.446.8827

F. 559.661.2070 • florestone.com



One piece, single threshold model for recessed installation. Features 1" flange on three remaining sides. End drain.

Specify RH or LH Drain



Dimensions subject to change without notice. **Contact Florestone Products to** verify product specifications.


Standards:

I.A.P. M.O. International Association of Plumbing and Mechanical Officials

ANSI American National Standards Institute - Specifications Z-124.2.

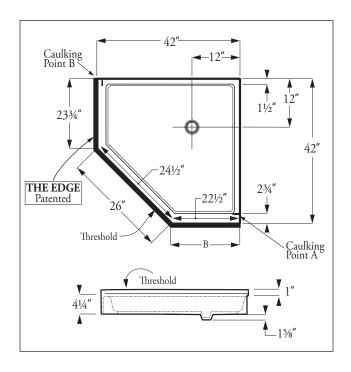
HUD/FHA National Specifications UN-73.





Neo Angle Model

One piece, molded receptor with center door opening for corner installation. 1" flange on two sides.



Model	Weight	
42F NEO	48	

Dimensions subject to change without notice.

Contact Florestone Products to verify product specifications.

Standards:

I.A.P.M.O. International Association of Plumbing and Mechanical Officials

File No. 0687.

ANSI American National Standards Institute - Specifications Z-124.2.

HUD/FHA National Specifications UN-73.



Florestone Model 42F Neo Molded Fiberglass Neo Shower Receptor

Architect's Specifications

Furnish and install Model 42F Neo Shower Receptor manufactured by Florestone Products Co. The receptor shall be furnished with slip-resistant design that does not interfere with the flow of water nor trap it. Receptor to have not less than 1" flange on two sides. Receptor to be stain, and fungus resistant. Color to be white (unless other specified) and will be resistant to fading and abrasion. Model shall conform to ANSI-Z-124.2.

SAFLOR® Options and Accessories

Standard: White, Bone, Biscuit

Special: Granite (see pg. 12)

Strainer, Brass

Strainer, Chrome

Strainer, Plastic

Repair Kit

Dimensions may vary ± 1/4" inch.

Please check unit before installation.


Place receptor on a minimum 1/4" bed of mortar or plaster for warranty compliance.



FLORESTONE PRODUCTS CO., INC.

2851 Falcon Drive • Madera, CA 93637

T. 559.661.4171 • T. 800.446.8827



Α	В	С	D	Е	WT.
30"	30"	15"	15"	15"	160
30"	36"	18"	18"	15"	250
30"	60"	30"	30"	15"	400
32"	32"	16"	16"	16"	241
32"	36"	18"	18"	16"	295
32"	42"	21"	21"	16"	325
32"	46"	23"	23"	16"	340
32"	48"	24"	24"	16"	360
32"	54"	27"	27"	16"	425
32"	60"	30"	30"	16"	435
34"	34"	17"	17"	17"	253
34"	42"	21"	21"	17"	335
34"	48"	24"	24"	17"	346
36"	30"	15"	15"	18"	250
36"	32"	16"	16"	18"	295
36"	34"	17"	17"	18"	300
36"	36"	18"	18"	18"	315
36"	42"	21"	21"	18"	365
36"	48"	24"	24"	18"	445
36"	54"	27"	27"	18"	465
36"	60"	30"	30"	18"	500
40"	40"	20"	20"	20"	390
40"	48"	24"	24"	20"	510
42"	32"	16"	16"	21"	325
42"	34"	17"	17"	21"	335
42"	36"	18"	18"	21"	365
42"	42"	21"	21"	21"	381
48"	32"	16"	16"	24"	360
48"	34"	17"	17"	24"	346
48"	36"	18"	18"	24"	445
48"	48"	24"	24"	24"	550
54"	36"	18"	18"	27"	465
60"	30"	15"	15"	30"	400
60"	32"	16"	16"	30"	435
60"	36"	18"	18"	30"	500

Model 100 is not I.A.P.M.O. listed.

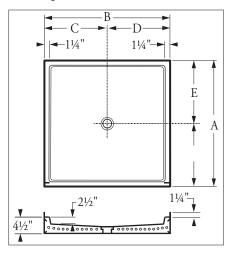
Dimensions subject to change without notice.

Contact Florestone Products to verify product specifications.

Dimensions may vary $\pm \frac{1}{4}$ inch. Please check unit before installation. Place receptor on a minimum $\frac{1}{4}$ bed of mortar or plaster for warranty compliance.

Florestone Terrazzo Model 100 Shower Receptors

Center drain terrazzo shower receptor with 1¼" flanges on all four sides.



Architect's Specifications

Furnish and install Model 100 terrazzo receptor as manufactured by Florestone Products Company. Shoulder will be not less than 2½" inside. Flange, cast integral, will be galvanized-bonderized steel and extend not less than one inch (1") above shoulder on four sides for installation. Drain body will be brass, cast integral, and will provide for a non-caulked connection not less than one inch deep to a two inch pipe. Receptor will be manufactured of tan and white marble chips cast in white Portland cement to produce a compressive strength of not less than 3,000 PSI, seven days after casting. Terrazzo surface will be ground, polished, and the entire unit sealed to resist stains and moisture after any air holes and/or pits are grouted. Receptor will be reinforced with 16 gauge wire. Removable type stainless steel strainer plate will be supplied.

Options

Offset drain. (Drawings required)

Note: Terrazzo is not designed to be used with anything that is over 130 degrees Fahrenheit.



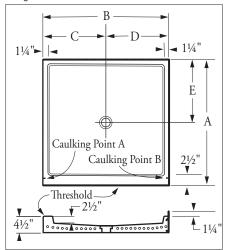
FLORESTONE PRODUCTS CO., INC.

2851 Falcon Drive • Madera, CA 93637

T. 559.661.4171 • T. 800.446.8827

Florestone Terrazzo Model 200 Recess Shower Receptors

Center drain terrazzo shower receptor with 11/4" flanges on three sides for recess installation.



Architect's Specifications

Furnish and install Model 200 receptor as manufactured by Florestone Products Company. Shoulder will be not less than 2½" inside. Flange, cast integral, will be galvanized-bonderized steel and extend not less than one inch (1") above shoulder on three sides for installation. Drain body will be brass, cast integral, and will provide for a non-caulked connection not less than one inch deep to a two inch pipe. Receptor will be manufactured of tan and white marble chips cast in white Portland cement to produce a compressive strength of not less than 3,000 PSI, seven days after casting. Terrazzo surface will be ground, polished, and the entire unit sealed to resist stains and moisture after any air holes and/or pits are grouted. Receptor will be reinforced with 16 gauge wire. Removable type stainless steel strainer plate will be supplied.

Options

Offset drain.

Additional flanges. (Drawings required)

Note: Terrazzo is not designed to be used with anything that is over 130 degrees Fahrenheit.



FLORESTONE PRODUCTS CO., INC.

2851 Falcon Drive • Madera, CA 93637

T. 559.661.4171 • T. 800.446.8827

F. 559.661.2070 • florestone.com



Α	В	С	D	Е	WT.
30"	30"T	15"	15"	15"	160
30"	36"T	18"	18"	15"	250
30"	60"T	30"	30"	15"	400
32"	32"T	16"	16"	16"	241
32"	36"T	18"	18"	16"	295
32"	42"T	21"	21"	16"	325
32"	46"T	23"	23"	16"	340
32"	48"T	24"	24"	16"	360
32"	54"T	27"	27"	16"	425
32"	60"T	30"	30"	16"	435
34"	34"T	17"	17"	17"	253
34"	42"T	21"	21"	17"	335
34"	48"T	24"	24"	17"	346
36"	30"T	15"	15"	18"	250
36"	32"T	16"	16"	18"	295
36"	34"T	17"	17"	18"	300
36"*	36"T	18"	18"	18"	315
36"*	42"T	21"	21"	18"	365
36"*	48"T	24"	24"	18"	445
36"*	54"T	27"	27"	18"	465
36"*	60"T	30"	30"	18"	500
40"*	40"T	20"	20"	20"	390
40"*	48"T	24"	24"	20"	510
42"	32"T	16"	16"	21"	325
42"	34"T	17"	17"	21"	335
42"*	36"T	18"	18"	21"	365
42"*	42"T	21"	21"	21"	381
48"	32"T	16"	16"	24"	360
48"	34"T	17"	17"	24"	346
48"*	36"T	18"	18"	24"	445
48"*	48"T	24"	24"	24"	550
54"*	36"T	18"	18"	27"	465
60"	30"T	15"	15"	30"	400
60"	32"T	16"	16"	30"	435
60"*	36"T	18"	18"	30"	500

*Meets I.A.P.M.O. minimum size requirements.



Standards: International Association of Plumbing and Mechanical Officials File No. 0687.

Dimensions subject to change without notice.

Contact Florestone Products to verify product specifications.

Dimensions may vary $\pm \frac{1}{4}$ " inch. Please check unit before installation. Place receptor on a minimum $\frac{1}{4}$ " bed of mortar or plaster for warranty compliance.



Α	В	С	D	Е	WT.
30"	30"T	15"	15"	15"	160
30"	36"T	18"	18"	15"	250
30"	60"T	30"	30"	15"	400
32"	32"T	16"	16"	16"	241
32"	36"T	18"	18"	16"	295
32"	42"T	21"	21"	16"	325
32"	46"T	23"	23"	16"	340
32"	48"T	24"	24"	16"	360
32"	54"T	27"	27"	16"	425
32"	60"T	30"	30"	16"	435
34"	34"T	17"	17"	17"	253
34"	42"T	21"	21"	17"	335
34"	48"T	24"	24"	17"	346
36"	30"T	15"	15"	18"	250
36"	32"T	16"	16"	18"	295
36"	34"T	17"	17"	18"	300
36"*	36"T	18"	18"	18"	315
36"*	42"T	21"	21"	18"	365
36"*	48"T	24"	24"	18"	445
36"*	54"T	27"	27"	18"	465
36"*	60"T	30"	30"	18"	500
40"*	40"T	20"	20"	20"	390
40"*	48"T	24"	24"	20"	510
42"	32"T	16"	16"	21"	325
42"	34"T	17"	17"	21"	335
42"*	36"T	18"	18"	21"	365
42"*	42"T	21"	21"	21"	381
48"	32"T	16"	16"	24"	360
48"	34"T	17"	17"	24"	346
48"*	36"T	18"	18"	24"	445
48"*	48"T	24"	24"	24"	550
54"*	36"T	18"	18"	27"	465
60"	30"T	15"	15"	30"	400
60"	32"T	16"	16"	30"	435
60"*	36"T	18"	18"	30"	500

*Meets I.A.P.M.O. minimum size requirements



Standards: International Association of Plumbing and Mechanical Officials File No. 0687.

Dimensions subject to change without notice.

Contact Florestone Products to verify product specifications.

MODEL 300 CORNER 2 TILING FLANGES

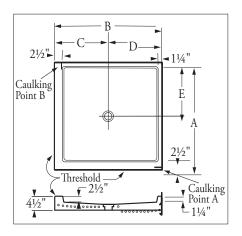




Left Hand Right Hand

Florestone Terrazzo Model 300 Corner Shower Receptors

Center drain terrazzo shower receptor with 1¼" flange on two sides and double threshold for corner installation.



Architect's Specifications

Furnish and install Model 300 terrazzo receptor as manufactured by Florestone Products Company. Shoulder will be not less than 21/2" inside. Flange, cast integral, will be galvanizedbonderized steel and extend not less than one inch (1") above shoulder on two sides for installation. Drain body will be brass, cast integral, and will provide for a non-caulked connection not less than one inch deep to a two inch pipe. Receptor will be manufactured of tan and white marble chips cast in white Portland cement to produce a compressive strength of not less than 3,000 PSI, seven days after casting. Terrazzo surface will be ground, polished, and the entire unit sealed to resist stains and moisture after any air holes and/or pits are grouted. Receptor will be reinforced with 16 gauge wire. Removable type stainless steel strainer plate will be supplied.

Options

Offset drain.

Additional flanges. (Drawings required)

Note: Terrazzo is not designed to be used with anything that is over 130

Place receptor on a minimum 1/4" bed of mortar or plaster for warranty compliance.



FLORESTONE PRODUCTS CO., INC.

2851 Falcon Drive • Madera, CA 93637

T. 559.661.4171 • T. 800.446.8827

Florestone Terrazzo Model 350 NEO-Angle Shower Receptors

Neo angle terrazzo shower receptor for corner installation, with 12" center drain and flanges on two sides for corner installation. Center door opening.

Architect's Specifications

Furnish and install Model 350 terrazzo receptor as manufactured by Florestone Products Company. Shoulder will be not less than 2½" inside. Nailing flange, cast integral, will be galvanized-bonderized steel and extend not less than one inch (1") above shoulder on two sides for installation. Drain body will be brass, cast integral, and will provide for a non-caulked connection not less than one inch deep to a two inch pipe. Receptor will be manufactured of tan and white marble chips cast in white Portland cement to produce a compressive strength of not less than 3,000 PSI, seven days after casting. Terrazzo surface will be ground, polished, and the entire unit sealed to resist stains and moisture after any air holes and/or pits are grouted. Receptor will be reinforced with 16 gauge wire. Removable type stainless steel strainer plate will be supplied.

Options

Offset drain. Additional flanges. (Drawings required)

Note: Terrazzo is not designed to be used with anything that is over 130 degrees Fahrenheit.



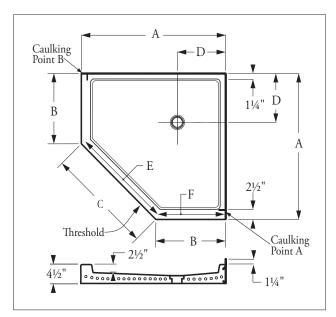
FLORESTONE PRODUCTS CO., INC.

2851 Falcon Drive • Madera, CA 93637

T. 559.661.4171 • T. 800.446.8827

F. 559.661.2070 • florestone.com





A	В	C	D	E	F	WT.
34"	17½"	22¾"	12"	22"	16"	250
36"	17¼"	263/8"	12"	25½"	16½"	277
38"*	19"	26½"	12"	25½"	18½"	300
40"*	18¾"	29½"	12"	28"	18"	325
42"	221⁄4"	27%"	12"	25"	20"	?

*Meets I.A.P. M.O. minimum size requirements.




Standards: International Association of Plumbing and Mechanical Officials File No. 0687.

Dimensions may vary $\pm \frac{1}{4}$ inch. Please check unit before installation.

Place receptor on a minimum $^{1/4}$ " bed of mortar or plaster for warranty compliance.

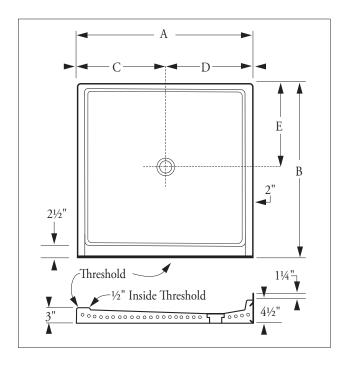
Dimensions subject to change without notice.

Contact Florestone Products to verify product specifications.



Model 400

Barrier free, center drain Terrazzo Shower Receptors with reduced threshold height.



A *	В	C	D	Ε	WT
36"	36"	18"	18"	18"	315
√ 40"	38"	20"	20"	19"	370
42"	42"	21"	21"	21"	381
42"	36"	21"	21"	18"	365
48"	36"	24"	24"	18"	445
48"	48"	24"	24"	24"	550
60"	32"	30"	30"	16"	435
60"	36"	30"	30"	18"	500
√ 63"	33"	31½"	31½"	16½"	500

- ★ Width of threshold (other sizes available upon request)
- ✓ Conforms to ADA Requirements

Dimensions subject to change without notice.

Contact Florestone Products to verify product specifications.

Florestone Model 400 Barrier-Free TerrazzoShower Receptors



Some Models Conform to ADA REQUIREMENTS*

Architect's Specifications

Furnish and install wheelchair accessible Terrazzo Shower Receptor Model 400 as manufactured by Florestone Products Company. Flanges on three sides, cast integral, shall be of galvanized-bonderized steel and shall extend not less than 1" above the shoulders. Shoulders on three sides shall be not less than 21/2" inside. Threshold shall be not more than 1/2" above receptor floor to allow for barrier free entrance. Drain body shall be brass, cast integral, and shall provide for a non-caulked connection not less than one inch deep to a 2" pipe. Removable type stainless steel strainer plate shall be supplied. Receptor shall be manufactured of tan and white marble chips cast in white Portland cement to produce a compressive strength of not less than 3,000 PSI, seven days after casting. Terrazzo surface shall be ground, polished, and the entire unit sealed to resist stains and moisture. Receptors reinforced with 16-gauge wire.

Options

Offset drain. Additional flanges. (Drawings required)

Note: Terrazzo is not designed to be used with anything that is over 130 degrees Fahrenheit.



FLORESTONE PRODUCTS CO., INC.

2851 Falcon Drive • Madera, CA 93637

T. 559.661.4171 • T. 800.446.8827

Florestone Model 500 Barrier-Free Terrazzo-Shower Receptors

Architect's Specifications

Furnish and install wheelchair accessible Terrazzo Shower Receptor Model 500 as manufactured by Florestone Products Company. Flanges on three sides, cast integral, shall be of galvanized-bonderized steel and shall extend not less than 1" above the shoulders. Shoulders on three sides shall be not less than 21/2" inside. Threshold shall be not more than 1/2" above receptor floor to allow for barrier free entrance with an integral ramp. Drain body shall be brass, cast integral, and shall provide for a non-caulked connection not less than one inch deep to a 2" pipe. Removable type stainless steel strainer plate shall be supplied. Receptor shall be manufactured of tan and white marble chips cast in white Portland cement to produce a compressive strength of not less than 3,000 PSI, seven days after casting. Terrazzo surface shall be ground, polished, and the entire unit sealed to resist stains and moisture. Receptors reinforced with 16-gauge wire.

Options

Offset drain. Additional flanges. (Drawings required)

Note: Terrazzo is not designed to be used with anything that is over 130 degrees Fahrenheit.




FLORESTONE PRODUCTS CO., INC.

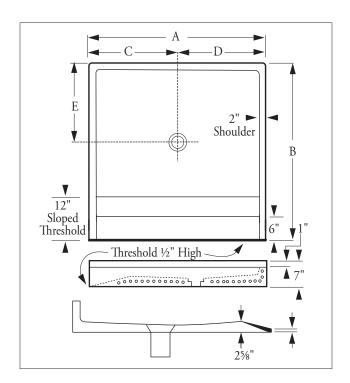
2851 Falcon Drive • Madera, CA 93637

T. 559.661.4171 • T. 800.446.8827

F. 559.661.2070 • florestone.com



Model 500Barrier free Terrazzo Shower Receptors with built-in stainless steel ramp.



_A	В	C	D	Е	HT	WT
36"	36"	18"	18"	12"	7"	315
40"	40"	20"	20"	12"	7"	370
42"	48"	21"	21"	12"	7"	510
48"	48"	24"	24"	18"	7"	550

Note: Exterior floor drain for water run-off recommended.

Place receptor on a minimum 1/4 bed of mortar or plaster for warranty compliance.



Standards:

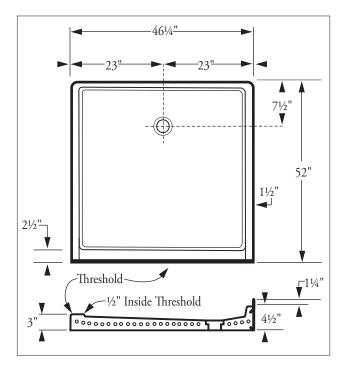
I.A.P.M.O. International Association of Plumbing and Mechanical Officials File No. 0687.

Dimensions subject to change without notice.

Contact Florestone Products to verify product specifications.



Model 23-2HRBarrier free, wheelchair accessible Terrazzo Shower Receptor. Reduced threshold height for wheelchair accessibility.



Dimensions may vary $\pm \frac{1}{4}$ inch. Please check unit before installation.

Place receptor on a minimum $\frac{1}{4}$ bed of mortar or plaster for warranty compliance.

Dimensions subject to change without notice.

Contact Florestone Products to verify product specifications.


Florestone Model 23-2HR Barrier-Free Terrazzo Shower Receptor

46°" x 52" x 3" Weight: 500 lbs.

Architect's Specifications

Furnish and install wheelchair accessible terrazzo shower receptor Model 23-2HR as manufactured by Florestone Products Company. Flanges on three sides, cast integral, shall be of galvanized-bonderized steel and shall extend not less than 1" above the shoulders. Shoulders on three sides shall be not less than 2½" inside. Threshold shall be not more than 1/2" above receptor floor to allow for barrier free entrance. Drain body shall be brass, cast integral, and shall provide for a non-caulked connection not less than one inch deep to a 2" pipe. Removable type stainless steel strainer plate shall be supplied. Receptor shall be manufactured of tan and white marble chips cast in white Portland cement to produce a compressive strength of not less than 3,000 PSI, seven days after casting. Terrazzo surface shall be ground, polished, and the entire unit sealed to resist stains and moisture after any air holes and/or pits are grouted. Receptors reinforced with 16-gauge wire.

Note: Terrazzo is not designed to be used with anything that is over 130 degrees Fahrenheit.





FLORESTONE PRODUCTS CO., INC.

2851 Falcon Drive • Madera, CA 93637

T. 559.661.4171 • T. 800.446.8827