
Log Lighter Valves & Hearthlight Kits





Gas Fireplace Valves & Kits Valves, Bar, Keys, Flanges & Propane Adapter

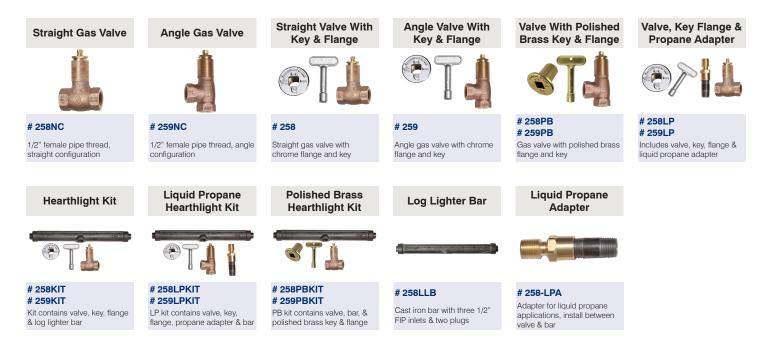
Features & Benefits

- Heavy duty bronze valve with Teflon seat washer.
- Every valve is tested at 100PSI.
- IAPMO Certified.
- Cast iron log lighter bar with ledges to prevent ash from blocking orifices.
- Log lighter bar has three 1/2" female pipe thread inlets with 2 countersunk plugs to fit most installations.
- Natural Gas only- or propane application with available adapter.
- Valves are rated at 154,000 BTU/hour at 1.0" water column.
- 2-1/4" x 5/16" square drive loose key operation.
- 12" keys available.

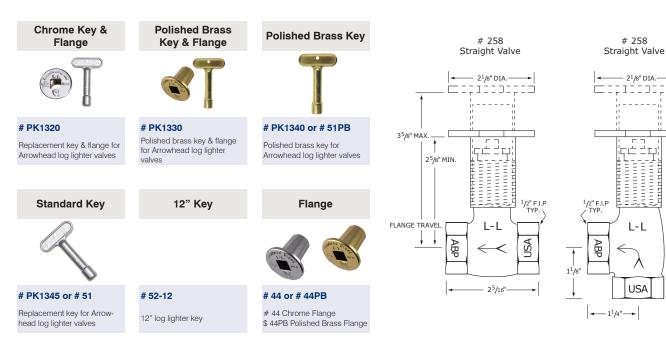




Base Models & Options



Valve Accessories



UPC



Arrowhead Brass & Plumbing, LLC 5147 Alhambra Ave., Los Angeles, CA 90032 Tel: (323) 221-9137 | Fax: (323) 221-2579 | Email: customer.service@arrowheadbrass.com | Website: www.arrowheadbrass.com © Copyright: 2016 Arrowhead Brass & Plumbing, LLC. 3⁵/8" MAX

25/s'

MIN.

FLANGE TRAVEL

↓ ↓