






Contents

Introduction	4
TRADITIONAL INSPIRATION	6
Camelot trim	8
Wakefield trim	10
Brookshire trim	12
Andover trim	14
TRANSITIONAL INSPIRATION	16
Addison trim	18
Collins trim	20
CONTEMPORARY INSPIRATION	22
Century trim	24
Greenwich trim	26
Greyson trim	28
Upland trim	29
KEYLESS CONVENIENCE	30
Schlage Sense™	30
Schlage Connect™	31
Schlage Touch™	32
Keypad locks	33
Full product offering	34





They call it **classic** for a reason.

Traditional style is rooted in the past and is focused on comfort, familiarity and romanticism.

It hails from 19th century European design and encompasses the Georgian, Federal and Victorian movements.


6 • SCHLAGE DESIGN ALBUM • 7







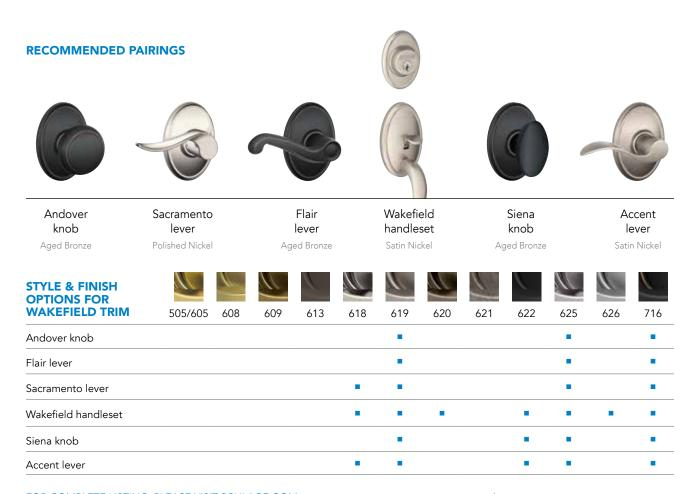
Our flagship trim can make any room charming and approachable. The Camelot trim blends colonial inspiration with Victorian Era edges for a versatile look.







Soft and simple, bringing a warm, welcoming style to any room. The Wakefield trim's unique oval design is inspired by classic Federal-style homes.



 $FOR\ COMPLETE\ LISTING,\ PLEASE\ VISIT\ SCHLAGE.COM\ \ (\textit{finishes don't include handleset interiors})$





The Brookshire trim is reminiscent of styles in areas like San Francisco and Cape May, and takes its inspiration from the rich, ornamental look of the Victorian Era.



 $FOR\ COMPLETE\ LISTING,\ PLEASE\ VISIT\ SCHLAGE.COM\ \ (\textit{finishes don't include handleset interiors})$

= TRADITIONAL INSPIRATION =



RECOMMENDED PAIRINGS

Andover trim features concealed screws













Birmingham lever Aged Bronze

Andover knob Antique Brass

Siena knob

Aged Bronze

Accent lever Satin Nickel

Flair lever Aged Bronze

Plymouth knob

Satin Nickel

STYLE & FINISH OPTIONS FOR ANDOVER TRIM 505/605 608 609 620 621 622 625 613 618 619 626 716 Birmingham lever Andover knob Siena knob Accent lever

Flair lever Plymouth knob






















Anything but a **compromise**.

Transitional style is adaptable yet ever evolving, borrowing trends and fashions from design movements throughout history.

It stems from a movement focused on blending design styles and eras, a concept that became popular in American homes around the mid-1940s and has carried through to present day.

16 • SCHLAGE DESIGN ALBUM • 17






The Addison trim was inspired by Edwardian architecture. A simple shape paired with thoughtful detail makes Addison an exceptional choice.

RECOMMENDED PAIRINGS Georgian knob Addison Andover Accent Avila Birmingham handleset knob lever lever lever Aged Bronze Satin Nickel Matte Black Distressed Nickel Bright Chrome Aged Bronze **STYLE & FINISH** OPTIONS FOR ADDISON TRIM 505/605 608 609 618 619 626 Accent lever Georgian knob Avila lever Addison handleset Andover knob Birmingham lever

TRANSITIONAL INSPIRATION W



RECOMMENDED PAIRINGS



















Accent lever

Satin Nickel

Bowery knob Satin Nickel

Latitude lever Satin Nickel

lever Satin Nickel


Broadway

Plymouth knob Satin Nickel

Sacramento lever Satin Nickel

Addison handleset in Matte Black

COLLINS TRIM IS ONLY AVAILABLE IN SATIN NICKEL. FOR COMPLETE LISTING, PLEASE VISIT SCHLAGE.COM



Forward **looks** for forward-thinkers.

Contemporary spaces rely on the simplicity of color and shape to provide their aesthetic appeal, rather than elaborate design.

It is focused on clean lines and basic shapes, all made popular throughout the design movements of the late 20th century.

22 • SCHLAGE DESIGN ALBUM • 23


CONTEMPORARY INSPIRATION








The Century trim is a Mid-Century Modern design, characterized by homes built between 1945 and 1980 and made popular in Southern Californian cities like Santa Monica.



 $FOR\ COMPLETE\ LISTING,\ PLEASE\ VISIT\ SCHLAGE.COM\ \ (\textit{finishes don't include handleset interiors})$

CONTEMPORARY INSPIRATION





The Greenwich trim has a subtle arch design with a Californian flair and was inspired by the look and feel of Mid-Century Modern homes.



CONTEMPORARY INSPIRATION



RECOMMENDED PAIRINGS

Greyson trim features concealed screws















Merano lever Satin Nickel

Andover knob Aged Bronze

Broadway

lever Matte Black

Bowery

knob Polished Nickel

Sacramento lever Aged Bronze

Latitude lever Bright Chrome

626	716
•	•
•	•

STYLE & FINISH OPTIONS FOR GREYSON TRIM



























FOR COMPLETE LISTING, PLEASE VISIT SCHLAGE.COM (FINISHES DON'T INCLUDE HANDLESET INTERIORS)



RECOMMENDED PAIRINGS













Northbrook lever Satin Nickel

Bowery knob Satin Nickel

Latitude lever Satin Nickel

Plymouth knob Satin Nickel

Broadway lever Satin Nickel

Orbit knob Satin Nickel

UPLAND TRIM IS ONLY AVAILABLE IN SATIN NICKEL. FOR COMPLETE LISTING, PLEASE VISIT SCHLAGE.COM

28 • SCHLAGE DESIGN ALBUM SCHLAGE DESIGN ALBUM • 29





The Schlage Sense™ Smart Deadbolt makes every day easier and more convenient. Use the free app for iOS and Android™ to share access, update the lock to the latest features, and more. Add the Schlage Sense Wi-Fi Adapter (sold separately) to your home Wi-Fi network so you can lock/unlock from anywhere.*

STYLE & FINISH OPTIONS FOR		1										
SCHLAGE SENSE	505/605	608	609	613	618	619	620	621	622	625	626	716
Camelot deadbolt						•						•
Century deadbolt						•						

^{*}For best results, Schlage Sense Wi-Fi Adapter must be connected to Wi-Fi and in Bluetooth range (about 40 feet) from the lock.

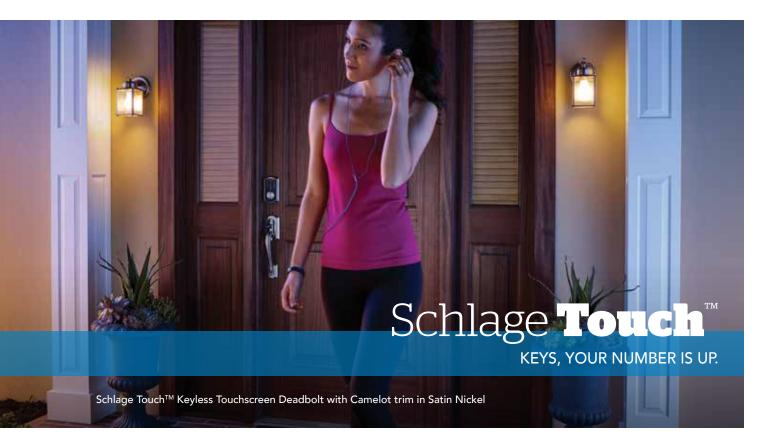




The sophisticated Schlage Connect[™] Touchscreen Deadbolt is a chic choice for any home's exterior. It is open-platform, which means it works with most Z-Wave® home automation systems.

STYLE & FINISH OPTIONS FOR												
SCHLAGE CONNECT	505/605	608	609	613	618	619	620	621	622	625	626	716
Camelot deadbolt	•					•			•	•		•
Century deadbolt						•			•	•	•	•

30 SCHLAGE DESIGN ALBUM 31



RECOMMENDED PAIRINGS

















Camelot deadbolt	Camelot trim w Flair lever	Camelot trim with Accent lever Satin Chrome			Centur deadbo	,		ry trim w ude leve		Century trim with Merano lever		
Satin Nickel	Aged Bronze				Matte Black			Bright Chrome			Bronze	
STYLE & FINISH OPTIONS FOR												
SCHLAGE TOUCH	505/605	808	609	613	618	619	620	621	622	625	626	716
Camelot deadbolt	•		•			•			•	•	•	•
Camelot trim with Flai	r lever •		•			•					•	•
Camelot trim with Acce	ent lever		•			•			•	•	•	•
Century deadbolt						•			•	•	•	•
Century trim with Latitu	de lever					•			•	•	•	•
Century trim with Merai	no lever											

FOR COMPLETE LISTING, PLEASE VISIT SCHLAGE.COM



RECOMMENDED PAIRINGS













Camelot deadbolt Aged Bronze

Camelot trim with Accent lever Satin Chrome

Camelot trim with Georgian knob Aged Bronze

Plymouth Plymouth trim deadbolt with Latitude lever Satin Nickel Satin Chrome

Plymouth trim with Plymouth knob Bright Chrome

STYLE & FINISH OPTIONS FOR												_
SCHLAGE TOUCH	505/605	608	609	613	618	619	620	621	622	625	626	716
Camelot deadbolt	•		•			•	•				•	•
Camelot trim with Accent lever	•		•			•	•				•	•
Camelot trim with Georgian knob			•			•						•
Plymouth deadbolt	•		•			•	•				•	•
Plymouth trim with Latitude level	r					•					•	
Plymouth trim with Plymouth knob	•					•						

FOR COMPLETE LISTING, PLEASE VISIT SCHLAGE.COM

32 • SCHLAGE DESIGN ALBUM SCHLAGE DESIGN ALBUM • 33

Electronic options



Schlage Sense

BE479



Schlage **Connect**TM

BE468 & BE469



Schlage Touch

BE375 & FE695



Keypad locks

BE365 & FE595

KEYLESS BENEFIT

Use Schlage Sense app for iOS and Android™ to pair with smartphone for easy setup and control

Connects to your Z-Wave enabled home automation or security system

No more keys to lose, hide, carry or forget

Keyless entry with keypad or traditional keyed entry

SMART LOCKS

Lock/unlock from anywhere with the Schlage Sense Wi-Fi Adapter, sold separately*

More home automation options available: Schlage.com/ **SensePartners**

For best results, Schlage Sense Wi-Fi Adapter must be connected to Wi-Fi and in Bluetooth range (about 40 feet) Lock/unlock from anywhere using Z-Wave enabled system

For more info: Schlage.com/ ConnectPartners

*Remote access requires a compatible home automation or security system. Features dependent on platform

Mechanical options

F SERIES HANDLESETS



Addison

B SERIES DEADBOLTS

Single cylinder



Brookshire













Deco deadbolts

available. See

deco trim for details * No matching

deadbolt



DECORATIVE TRIM

Addison

Brookshire

Century



Andover*

Camelot

Collins

Greenwich Greyson*



Upland*

Wakefield

F-SERIES LEVERS AND KNOBS







Double cylinder









Birmingham







Flair



Jazz

Andover



Latitude





Manhattan

Bowery



Merano

Georgian





Northbrook

Orbit

Broadway



Plymouth





Siena


Finish options



Bright Brass

608

Satin Brass



Antique Brass




Oil Rubbed Bronze



Polished Nickel






Antique Pewter



Distressed Nickel






Matte Black



Bright Chrome



Satin Chrome



716 Aged Bronze

