
# INTERIOR MOULDING & TRIM





### WHO WE ARE

Since our beginnings as a small family-owned business in 1926, our dedication to creating high-quality, finely crafted architectural elements has helped us grow to become the largest supplier and manufacturer of solid wood and composite moulding in North America.

#### METRIE.COM

#### **DESIGN – PARTNERSHIP – CRAFTSMANSHIP**



Our success is driven by a commitment to deliver excellence rooted in design, partnership and craftsmanship.

We believe beauty is in the details, and know that even the smallest of details adds up to create big differences.

Design is in our DNA, and permeates many aspects of our business. Our teams work on everything from trend forecasting to creating new profiles that meet the needs of our customers and homeowners.

We design and craft relationships you can count on – partnerships you can rely on. We collaborate with our partners while listening and talking to designers, architects, builders and contractors – adding value throughout the supply chain. Our attention to the details helps people create beautiful interior spaces. Spaces to live, work and to truly call home.



FIND US, FOLLOW US, LIKE US & WATCH US!



#### MANUFACTURING EXCELLENCE

Metrie operates five domestic manufacturing facilities between the U.S. and Canada. Our solid and finger-jointed wood mills are located close to their respective fiber sources to minimize the costs and environmental impacts of transportation while ensuring that all raw materials are responsibly sourced. Our state-ofthe-art MDF mills are technologically advanced and designed for efficient operations, reflecting our customer commitment to delivering finely crafted, high quality products.



#### **UNMATCHED QUALITY**

Our mills allow us the flexibility to provide the right solutions to the markets we serve, understanding regional differences and adhering to strict specification standards. In addition, we have the ability to design, test and produce exclusive profiles to satisfy a custom order or to stay on top of the latest home trends. We have full in-house CAD capabilities and use computer-generated templates to manufacture profiles to extremely tight tolerances. Metrie has built a reputation for setting some of the highest industry standards.



#### **RESPONSIBLE ACTIONS**

With fine craftsmanship comes responsibility, and we are committed to being responsible stewards of forest resources. We strive to maximize the yield from every board using variable width and multiple ripsaws. Our resaws use ultra-thin blades to minimize saw kerf and any products that do not meet our length criteria are manufactured into finger-joint blocks to eventually become finger-jointed mouldings.





















TheFinished Space.com

Facebook.com /OfficialMetrie

Twitter.com Instagram.com /OfficialMetrie

/OfficialMetrie

LinkedIn.com /Company/Metrie Pinterest.com /OfficialMetrie

YouTube.com /OfficialMetrie

Houzz.com /pro/Metrie



- 6 Architraves
- 9 Baseboards
- 16 Baseboard Caps & Shoes
- 17 Casings
- 25 Chair Rails
- 26 Corner Guards
- 27 Coves
- 28 Crowns
- 34 Door Stops
- 35 Flat Stock


#### 35 Jambs

- 36 Miscellaneous
- 40 Index



#### Storage, Handling and Preparation of all Mouldings and S4S Boards

Prior to installation, it is important to acclimate your moulding and trim products by storing them in the installation space for at least 3 days. Wood and wood based products can expand and contract depending on internal and external environmental moisture levels. For best results, be sure to store products in a dry location and transport only if fully protected from water. Keep products clean from dirt and debris and finish according to paint and stain manufacturers' recommendations.




- **ARCHITRAVES:** In classical architecture, it described the main beam resting on the tops of the columns. Today it is often used as a decorative moulding for ornamentation or finishing at the top of windows and doors.
- **BASEBOARDS:** Baseboards are placed along the wall at the floor. They should be chosen to work in harmony with your casings to finish and tie the room together. Baseboards are usually thinner than the casing.
- BUILD-UPS: Combining two or more moulding profiles to create a new or custom look. Also called stacking, build-ups make it easy to create the look of custom made trimwork without the high cost.
- **CASINGS:** Casings define the overall character of a room and are often the most visible part of the trim. They are used primarily to cover the gap between drywall and the door or window frame. Casings are generally thicker than the base mouldings.
- **CROWNS:** Crowns are placed along the wall at the ceiling. They come in a wide range of patterns and sizes. Crowns soften the transition from wall to ceiling while adding a distinctive look and charm to your room.
- 6 FINISH BOARDS: Finish Boards come in either S4S (Surfaced 4 Sides) or S3S (Surfaced 3 Sides) and are used for a multitude of purposes including shelving, window liner, bases, casing, etc.
- 7 PANEL MOULDS: Panel Moulds are used to frame wall paneling and add an accent to your walls. Often used in furniture construction.
- 8 RAKE MOULD: Rakes are often used as crowns. In fact, they are sometimes called "solid crowns".
- WAINSCOT: Trimwork installed in the area below a chair rail. Numerous options are available including raised panel, shadow box and beaded. Combined with a chair rail and baseboard, Wainscoting creates a dramatic look to any room.
- WINDOW STOOL: Also called window sill, a Window Stool is the surface installed below the sash of a window. Trim installed under window stool creates a distinctive look and adds a decorative touch.

#### ARCHITRAVES

### ARCHITRAVES

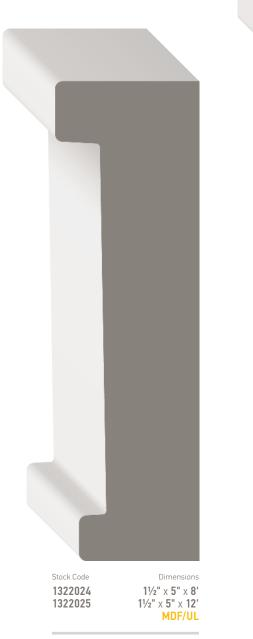
High above windows and doors, architraves work to add grandeur to any space – reducing miter lines and elevating your look. A great architrave is, above all else, the dressing that's built to impress.



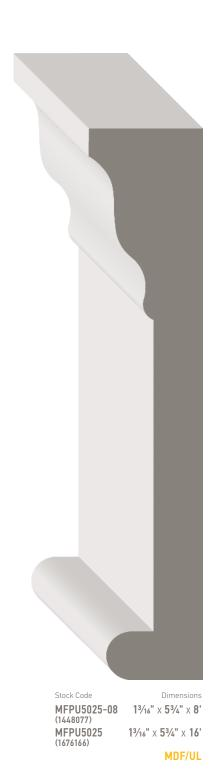




#### ARCHITRAVES




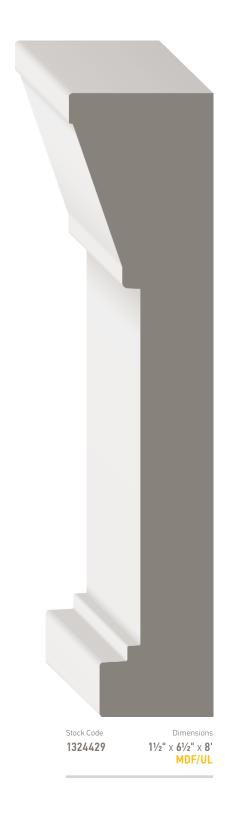




MDF/UL

#### ARCHITRAVES






### BASEBOARDS

Your look starts here – at the foundation of a room. A great baseboard complements a casing and creates a smooth transition from the wall to the floor, guiding you seamlessly from room to room.




#### BASEBOARDS















METRIE.COM

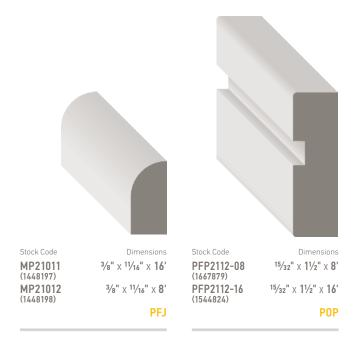




#### BASEBOARD CAPS & SHOES


### BASEBOARD CAPS & SHOES

Baseboard caps are added to the top of regular baseboard moulding and flush to the wall to create a finished and more complex architectural moulding. Baseboard shoes are primarily used to trim flooring materials and are often used in combination with a traditional baseboard to conceal variations between the flooring and the base. However, this versatile profile works great to solve numerous trimming needs.






Casings bring a room together – left to right, top to bottom. And like any framing element, the options are endless, from build-ups of multiple pieces to full wraps. With casings, there's no wrong way, only your way.

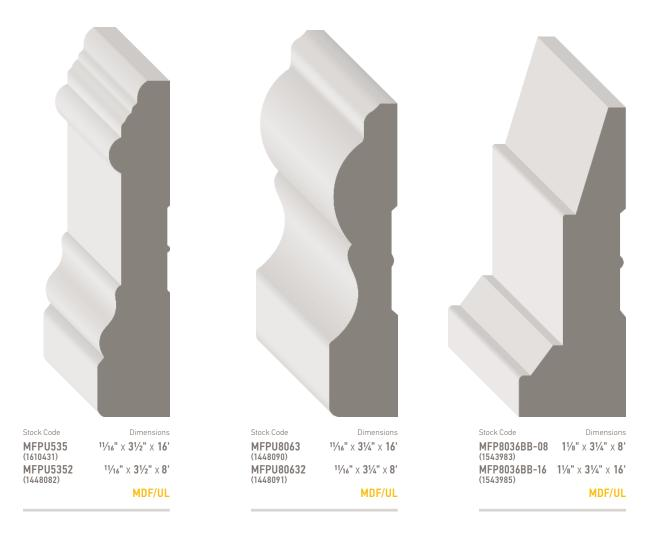












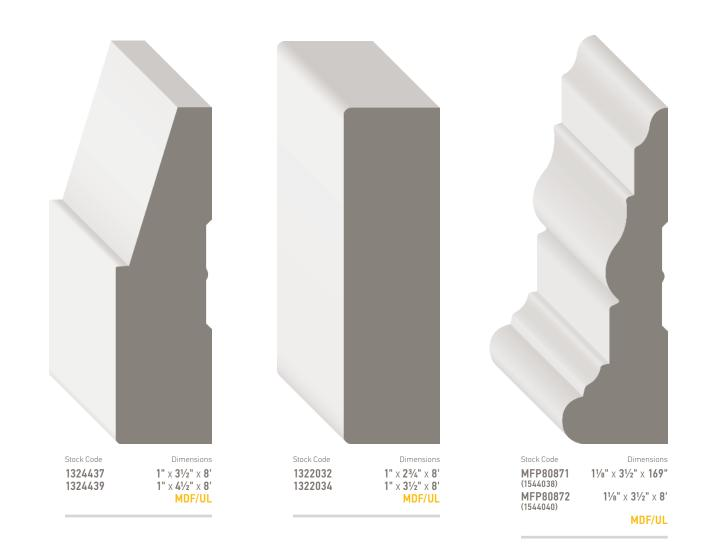








METRIE.COM



#### CHAIR RAILS




%16" × 13/4" × 12'

%16" × 13/4" × 8'

Stock Code MFP83001 (1448003) MFP83002 (1008285)

### CHAIR RAILS

The chair rail runs along the wall, parallel with the baseboard. Adding a refined decor to any space, it's the subtle choice that makes a big impact. The chair rail perfectly complements a wainscot design.








#### CORNER GUARDS

### CORNER GUARDS

Corner guards are used to protect the outside edges of the wall from damage and abrasion. Corner guards come in a wide variety of sizes and detailing.









### CROWNS

Cap off your look with the perfect crown. A great crown is the royal wrap-up of all your moulding decisions.












MOULDINGS

Images shown represent the standard profile shape and size. Images and dimensions are nominal.

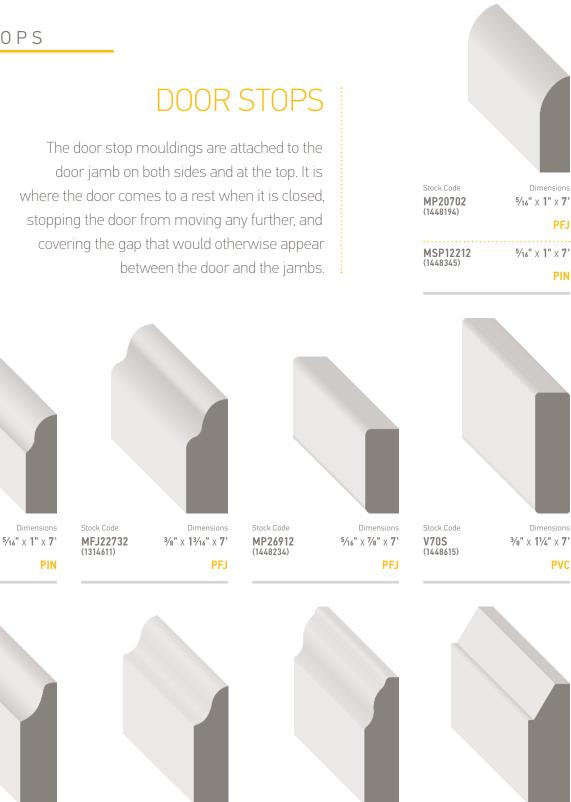








#### DOOR STOPS



Stock Code

(1509936)

(1544190)

MFP8662B2

MFP8662B-12

Dimensions

MDF/UL

3/8" × 11/4" × 14'

<sup>3</sup>/8" × 11/4" × 8'

 Stock Code
 Dimensions

 MFP86642
 7/16" × 11/4" × 7'

 (1448020)
 MDF/UL

Stock Code

(1544053)

(1667878)

MFP8119-14

MFP8119-08

METRIE.COM

Dimensions

MDF/UL

<sup>3</sup>/8" × 1<sup>3</sup>/8" × 7'

3/8" × 13/8" × 12'

Stock Code

(1663061)

MFP1223-14 (1543865)

MFP1223-98

Dimensions

MDF/UL

7/16" × 11/4" × 14'

7/16" × 11/4" × 98"

34 }

Stock Code

(1448346)

MSP12232

### FLAT STOCK JAMBS


Finished boards come in either S4S (Surfaced 4 Sides) or S3S (Surfaced 3 Sides) and are used for a multitude of purposes, including shelving, window ledges, base, casing, etc.

Stock Code	Thickness	Width	Length	Species
MFPU498-08 (1448068)	1/2"	5-1/2"	8'	MDF/UL
MFP1X2-08 (1447950)	9/16"	1-1/2"	8'	MDF/UL
MFP1X3-08 (1447951)	9/16"	2-1/2"	8'	MDF/UL
MFP1X4-08 (1447952)	9/16"	3-1/2"	8'	MDF/UL
MFP1X4-16 (1509757)	9/16"	3-1/2"	16'	MDF/UL
MFP1X5-08 (1447953)	9/16"	4-1/2"	8'	MDF/UL
MFP1X6-08 (1447954)	9/16"	5-1/2"	8'	MDF/UL
MFP1X6-16 (1006289)	9/16"	5-1/2"	16'	MDF/UL
MFP1X8-08 (1447955)	9/16"	7-1/4"	8'	MDF/UL
MFPU104 (1672863)	11/16"	3-1/2"	16'	MDF/UL
MFPU105 (1672762)	11/16"	4-9/16"	16'	MDF/UL
MFPU106 (1672866)	11/16"	5-1/2"	16'	MDF/UL
MFPU108 (1672867)	11/16"	7-1/4"	16'	MDF/UL
MP1X42 (1448184)	11/16"	3-1/2"	8'	PFJ
MP1X52 (1448186)	11/16"	4-1/2"	8'	PFJ
MP1X62 (1448188)	11/16"	5-1/2"	8'	PFJ
MP1X82 (1448190)	11/16"	7-1/4"	8'	PFJ
MP34X4-16 (1382735)	3/4"	3-1/2"	16'	PFJ
MP34X5-16 (1448258)	3/4"	4-1/2"	16'	PFJ
MP34X6-16 (1448260)	3/4"	5-1/2"	16'	PFJ
MP34X8-16 (1448262)	3/4"	7-1/4"	16'	PFJ

The top and two sides of a door or window frame that contact the door or sash: top jamb and side jambs. The most common size for interior use is 11/16" thick by 4-9/16" wide.

Thickness	Width	Length	Species
11/16"	4-5/8"	7'	PFJ
11/16"	6-5/8"	7'	PFJ
5/8"	4-5/8"	81-15/16"	MDF/UL
11/16"	3-7/8"	7'	PFJ
1-7/32"	4-9/16"	7'	PFJ
1-1/4"	6-5/8"	7'	PFJ
11/16"	4-9/16"	7'	PIN*
	11/16" 11/16" 5/8" 11/16" 1-7/32" 1-1/4"	11/16"         4-5/8"           11/16"         6-5/8"           5/8"         4-5/8"           11/16"         3-7/8"           1-7/32"         4-9/16"           1-1/4"         6-5/8"	11/16"         4-5/8"         7'           11/16"         6-5/8"         7'           5/8"         4-5/8"         81-15/16"           11/16"         3-7/8"         7'           11/16"         3-7/8"         7'           11/16"         3-7/8"         7'           11/16"         3-7/8"         7'           1-7/32"         4-9/16"         7'           1-1/4"         6-5/8"         7'

\*VENEER



#### MISCELLANEOUS

#### **BASE CORNERS**

A base corner is a radius corner that is used on rounded outside drywall corners. They are designed to match the corresponding profile that was used for the baseboard. When used, no outside miters are necessary.



FFP300 (1509384)

**FFP325** (1447803)

**FFP334** 

(1447804)

#### **CORNER BLOCK**

A raised decorative wood design used at the intersection of two materials, forming a decorative border. Sometimes corner blocks are used on flush doors for a custom look.

3" × 3" × 34" 31⁄4" × 31⁄4" × 7⁄8" 33⁄4" × 33⁄4" × 7⁄8"	МП	F/UL
	3³⁄4" × 3³⁄4"	х <b>%</b> "
3" × 3" × 3⁄4"	3¼" × 3¼"	X 7⁄8"
Dimensions	51110	1010110

#### **DECORATIVE MOULDING**

A thin strip of flat moulding commonly used to hide seams and edges. Stock Code MP26962 (1448235)

Dimensions 1/2" × 11/8" × 8'

PFJ


Stock Code Dimensions FFPBIC (1447808) 7∕8" × 7∕8" × **9**' <sup>7</sup>/8" × <sup>7</sup>/8" × **9**' **FFPBOC** (1447809) MDF/UL

MDF/UL MDF/Ultralite PFJ Primed FJ Pine

#### MISCELLANEOUS

#### PANEL STRIP/MULLION

Moulding to hide seams or other blemishes to create seamless transition from one panel or board to another.



#### PLINTH BLOCK

Decorative block installed at the bottom of a casing.



#### **TONGUE & GROOVE PANELING**

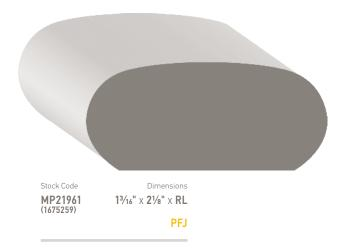
Trimwork installed in the area below a chair rail. Numerous options are available including raised panel, shadow box and beaded. Combined with a chair rail and baseboard, wainscoting creates a dramatic look in any room.



#### MISCELLANEOUS


#### HANDRAILS


Handrails provide safety and support.



#### SHINGLE/ PANEL MOULDS

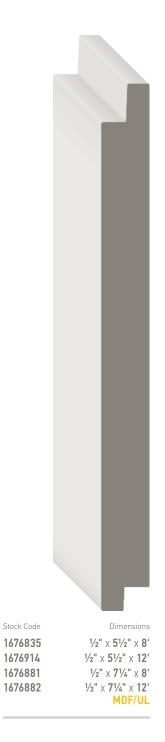
Originally used on the rake of a building or around exterior window frames. May also be used in applications similar to panel mould.





### SHIPLAPS

A wall paneling treatment made from wide wooden boards installed horizontally to create a rustic, cottage or coastal look.



#### **QUARTER ROUND**

#### MISCELLANEOUS


Quarter Rounds come in several sizes and serve a variety of functions. They are most often used with baseboards.


Stock Code	Dimensions	Stock Code	Dimensions	Stock Code
MP21001 (1448195)	7/16" × 7/16" × 16'	MP21021 (1382368)	<sup>11</sup> /16" × <sup>11</sup> /16" × <b>16</b> '	MM12322 (1448137)
MP21002	7⁄16" × 7⁄16" × 8'	MP21022 (1382369)	<sup>11</sup> / <sub>16</sub> " × <sup>11</sup> / <sub>16</sub> " × 8'	
(1448196)	PFJ		PFJ	V102S (1448607)
MSP12312	7⁄16" x 7∕16" x 8'	MSP12322 (1448350)	<sup>11</sup> /16" × <sup>11</sup> /16" × 8'	(14400077
(1448348)	PIN	MSP12321 (1544706)	<sup>11</sup> /16" × <sup>11</sup> /16" × <b>RL</b>	
			PIN	

Stock Code Dimensions MM12322 (1448137) 5%" x 5%" x 8' MAH V102S (1448607) 1%6" x 1%6" x 8' PVC

#### WAINSCOT/PLY CAP

Used to finish the top edge of a plywood wall treatment. It may also be used as one component of a larger chair rail profile.





### INDEX

Stock Code	Profile Type	Dimensions	Species	Page
1322024	Architrave	1- <sup>1</sup> /2" x 5" x 8'	MDF/UL	7
1322025	Architrave	1-1/2" x 5" x 12'	MDF/UL	7
1322026	Baseboard	<sup>3</sup> /4" x 4" x 8'	MDF/UL	14
1322029	Baseboard	<sup>3</sup> /4" x 5- <sup>3</sup> /4" x 8'	MDF/UL	14
1322032	Casing	1" x 2- <sup>3</sup> /4" x 8'	MDF/UL	24
1322034	Casing	1" x 3-1/2" x 8'	MDF/UL	24
1322036	Crown	1-1/2" x 4-1/4" x 8'	MDF/UL	30
1322039	Crown	1-1/2" x 5-1/4" x 8'	MDF/UL	30
1324429	Architrave	1- <sup>1</sup> /2" x 6- <sup>1</sup> /2" x 8'	MDF/UL	8
1324431	Baseboard	<sup>3</sup> /4" x 5- <sup>1</sup> /2" x 8'	MDF/UL	15
1324434	Baseboard	<sup>3</sup> /4" x 7- <sup>1</sup> /4" x 8'	MDF/UL	15
1324437	Casing	1" x 3-1/2" x 8'	MDF/UL	24
1324439	Casing	1" x 4-1/2" x 8'	MDF/UL	24
1325431	Chair Rail	1" x 3-1/2" x 8'	MDF/UL	25
1325433	Panel Mould	<sup>1</sup> /2" x 2" x 8'	MDF/UL	38
1326326	Crown	1-1/4" x 6-1/4" x 8'	MDF/UL	30
1326329	Crown	1-1/4" x 7-3/4" x 8'	MDF/UL	30
1461282	Crown	1- <sup>3</sup> /16" x 6- <sup>5</sup> /16" x 8'	MDF/UL	32
1509928	Crown	9/16" x 5-3/8" x 8'	MDF/UL	33
1676835	Shiplap	1/2" x 5-1/2" x 8'	MDF/UL	38
1676881	Shiplap	<sup>1</sup> /2" x 7- <sup>1</sup> /4" x 8'	MDF/UL	38
1676882		1/2" x 7-1/4" x 12'		38
1676914	Shiplap		MDF/UL	38
	Shiplap Corner Disel	<sup>1</sup> /2" x 5- <sup>1</sup> /2" x 12'	MDF/UL	
FFP300 (1509384)	Corner Block	3" x 3" x <sup>3</sup> /4"	MDF/UL	36
FFP325 (1447803)	Corner Block	3-1/4" x 3-1/4" x 7/8"	MDF/UL	36
FFP334 (1447804)	Corner Block	3-1/4" x 3-3/4" x 7/8"	MDF/UL	36
FFPBIC (1447808)	Inside Corner	<sup>7</sup> /8" x <sup>7</sup> /8" x 9'	MDF/UL	36
FFPBOC (1447809)	Outside Corner	<sup>7</sup> /8" x <sup>7</sup> /8" x 9'	MDF/UL	36
FFPPLIN (1447812)	Plinth Block	<sup>7</sup> /8" x 3- <sup>5</sup> /8" x 9'	MDF/UL	37
FFPPV (1543591)	Plinth Block	1" x 4- <sup>3</sup> /8" x 9'	MDF/UL	37
MFJ15JD (1314609)	Jamb	<sup>11</sup> / <sub>16</sub> " x 4– <sup>5</sup> /8" x 7'	PFJ	35
MFJ22271 (1447944)	Jamb	<sup>11</sup> / <sub>16</sub> " x 6– <sup>5</sup> /8" x 7'	PFJ	35
MFJ22732 (1314611)	Door Stop	<sup>3</sup> /8" x 1- <sup>3</sup> /16" x 7'	PFJ	34
MFP1223-14 (1543865)	Door Stop	<sup>7</sup> / <sub>16</sub> " x 1– <sup>1</sup> /4" x 14'	MDF/UL	34
MFP1223-98 (1663061)	Door Stop	7/16" x 1-1/4" x 8'	MDF/UL	34
MFP15JD (1447949)	Jamb	5/8" x 4-5/8" x 81-15/16"	MDF/UL	35
MFP1X2-08 (1447950)	Flat Stock	9/16" x 1-1/2" x 8'	MDF/UL	35
MFP1X3-08 (1447951)	Flat Stock	9/16" x 2-1/2" x 8'	MDF/UL	35
MFP1X4-08 (1447952)	Flat Stock	<sup>9</sup> / <sub>16</sub> " x 3- <sup>1</sup> / <sub>2</sub> " x 8'	MDF/UL	35
MFP1X4-16 (1509757)	Flat Stock	<sup>9</sup> / <sub>16</sub> " x 3- <sup>1</sup> / <sub>2</sub> " x 16'	MDF/UL	35
MFP1X5-08 (1447953)	Flat Stock	<sup>9</sup> / <sub>16</sub> " x 4- <sup>1</sup> / <sub>2</sub> " x 8'	MDF/UL	35
MFP1X6-08 (1447954)	Flat Stock	<sup>9</sup> /16" x 5- <sup>1</sup> /2" x 8'	MDF/UL	35
MFP1X6-16 (1006289)	Flat Stock	%16" x 5-1/2" x 16	MDF/UL	35
MFP1X8-08 (1447955)	Flat Stock	<sup>9</sup> / <sub>16</sub> " x 7- <sup>1</sup> /4" x 8'	MDF/UL	35
MFP3561 (1447959)	Casing	<sup>7</sup> / <sub>16</sub> " x 2- <sup>1</sup> /4" x 14'	MDF/UL	18
MFP3562 (1447960)	Casing	<sup>7</sup> / <sub>16</sub> " x 2- <sup>1</sup> /4" x 85"	MDF/UL	18
MFP4494-08 (1039555)	Casing	<sup>3</sup> /4" x 3- <sup>1</sup> /2" x 8'	MDF/UL	22
MFP4494-16 (1509797)	Casing	<sup>3</sup> /4" x 3- <sup>1</sup> /2" x 16'	MDF/UL	22
MFP718-32 (1328412)	Paneling T&G	1/4" x 7-1/8" x 32"	MDF/UL	37
MFP718-96 (1328413)	Paneling T&G	1/4" x 7-1/8" x 8'	MDF/UL	37
MFP80311 (1447967)	Casing	<sup>11</sup> / <sub>16</sub> " x 3- <sup>1</sup> / <sub>2</sub> " x 171"	MDF/UL	20

Staals Cada	Drofla Tuna	Dimensione	Creation	Daga
Stock Code MFP803182 (1447968)	Profile Type Casing	Dimensions 11/16" x 3-1/2" x 8'	Species MDF/UL	Page 20
MFP8036BB-08 (1543983)	0	1-1/8" x 3-1/4" x 8'	MDF/UL	20
MFP8036BB-16 (1543985)		1- <sup>1</sup> /8" x 3- <sup>1</sup> /4" x 16'	MDF/UL	21
MFP80391 (1039342)	Casing	<sup>3</sup> /4" x 3- <sup>1</sup> /2" x 16'	MDF/UL	20
MFP80392 (1328422)		<sup>3</sup> /4" x 3- <sup>1</sup> /2" x 8'	MDF/UL	20
	Casing	<sup>1</sup> /2" x 3- <sup>1</sup> /16" x 12'	MDF/UL	20
MFP80571 (1447971) MFP80572 (1447973)	Crown	1/2" x 3-1/16" x 8'	MDF/UL	20
MFP8062B1 (1447977)	Crown	<sup>3</sup> /4" x 3-7/8" x 14'		20
MFP8062B2 (1447977)	Casing	<sup>3</sup> /4" x 3- <sup>7</sup> /8" x 7'	MDF/UL MDF/UL	23
MFP8082B2 (1447978) MFP80871 (1544038)	Casing	1-1/8" x 3-1/2" x 169"	MDF/UL	23
MFP80872 (1544040)	Casing	1-1/8" x 3-1/2" x 8'	MDF/UL	24
	Casing			
MFP8091-08 (1447988)		<sup>9</sup> /16" x 5- <sup>3</sup> /16" x 8'	MDF/UL	12
MFP80911 (1447989)	Baseboard	9/16" x 5-3/16" x 16'	MDF/UL	12
MFP8119-08 (1667878)	Door Stop	<sup>3</sup> /8" x 1- <sup>1</sup> /4" x 8'	MDF/UL	34
MFP8119-14 (1544053)	Door Stop	<sup>3</sup> /8" x 1- <sup>1</sup> /4" x 14'	MDF/UL	34
MFP82182 (1447992)	Crown	5/8" x 2-1/4" x 8'	MDF/UL	28
MFP82341 (1544068)	Baseboard	9/16" x 5-1/2" x 16'	MDF/UL	14
MFP82342 (1447994)	Baseboard	<sup>9</sup> / <sub>16</sub> " x 5- <sup>1</sup> /2" x 8'	MDF/UL	14
MFP8237A-16 (1662890)		<sup>9</sup> ∕16" x 5−1⁄2" x 16'	MDF/UL	15
MFP82391 (1447995)	Baseboard	5/8" x 7-1/4" x 12'	MDF/UL	15
MFP82392 (1447996)	Baseboard	5/8" x 7-1/4" x 8'	MDF/UL	15
MFP82871 (1544099)	Baseboard	5/8" x 7-1/4" x 12'	MDF/UL	12
MFP82872 (1461223)	Baseboard	5/8" x 7-1/4" x 8'	MDF/UL	12
MFP83001 (1448003)	Chair Rail	<sup>9</sup> /16" x 1- <sup>3</sup> /4" x 12'	MDF/UL	25
MFP83002 (1008285)	Chair Rail	<sup>9</sup> /16" x 1- <sup>3</sup> /4" x 8'	MDF/UL	25
MFP8320-08 (1509905)	Baseboard	1/2" x 4-3/4" x 8'	MDF/UL	11
MFP8320-16 (1675358)	Baseboard	<sup>1</sup> /2" x 4- <sup>3</sup> /4" x 16'	MDF/UL	11
MFP8345-07 (1509912)	Casing	<sup>5</sup> /8" x 2- <sup>3</sup> /4" x 7'	MDF/UL	19
MFP8345-14 (1509915)	Casing	5/8" x 2-3/4" x 14'	MDF/UL	19
MFP83901 (1509921)	Chair Rail	<sup>5</sup> /8" x 2- <sup>1</sup> /2" x 12'	MDF/UL	25
MFP83902 (1448006)	Chair Rail	<sup>5</sup> /8" x 2- <sup>1</sup> /2" x 8'	MDF/UL	25
MFP85121 (1448008)	Crown	<sup>9</sup> /16" x 5- <sup>3</sup> /8" x 12'	MDF/UL	33
MFP8622B1 (1448015)	Baseboard	<sup>3</sup> /8" x 3- <sup>1</sup> /8" x 12'	MDF/UL	9
MFP8622B2 (1448016)	Baseboard	<sup>3</sup> /8" x 3- <sup>1</sup> /8" x 8'	MDF/UL	9
MFP8662B-12 (1544190)	Door Stop	<sup>3</sup> /8" x 1- <sup>3</sup> /8" x 12'	MDF/UL	34
MFP8662B2 (1509936)	Door Stop	<sup>3</sup> /8" x 1- <sup>3</sup> /8" x 7'	MDF/UL	34
MFP86642 (1448020)	Door Stop	<sup>7</sup> / <sub>16</sub> " x 1- <sup>1</sup> /4" x 7'	MDF/UL	34
MFP87301 (1448023)	Casing	<sup>3</sup> /4" x 3- <sup>1</sup> /2" x 14'	MDF/UL	23
MFP87302 (1448024)	Casing	<sup>3</sup> /4" x 3- <sup>1</sup> /2" x 7'	MDF/UL	23
MFP8732-07 (1448025)	Casing	5/8" x 3-1/2" x 7'	MDF/UL	23
MFP87321 (1448026)	Casing	<sup>5</sup> /8" x 3-1/2" x 14'	MDF/UL	23
MFP8733-07 (1448027)	Baseboard	<sup>1</sup> /2" x 5- <sup>1</sup> /4" x 7'	MDF/UL	13
MFP87331 (1448028)	Baseboard	<sup>1</sup> /2" x 5- <sup>1</sup> /4" x 14'	MDF/UL	13
MFP8900B1 (1509958)	Casing	<sup>9</sup> /16" x 2- <sup>3</sup> /4" x 14'	MDF/UL	19
MFP8900B2 (1509960)	Casing	<sup>9</sup> /16" x 2- <sup>3</sup> /4" x 7'	MDF/UL	19
MFP89101 (1448036)	Baseboard	<sup>3</sup> /8" x 3- <sup>7</sup> /8" x 12'	MDF/UL	10
MFP89102 (1448037)	Baseboard	<sup>3</sup> /8" x 3- <sup>7</sup> /8" x 8'	MDF/UL	10
MFP89151 (1448038)	Baseboard	<sup>1</sup> /2" x 7- <sup>1</sup> /4" x 12'	MDF/UL	12
MFP89152 (1448039)	Baseboard	1/2" x 7-1/4" x 8'	MDF/UL	12
····· 0/102 (144000/)	Paschoard	12 A 1- 14 A U	HDI/UL	
MFP89541 (1448040)	Casing	<sup>11</sup> / <sub>16</sub> " x 3- <sup>1</sup> / <sub>2</sub> " x 14'	MDF/UL	22



#### INDEX

Stock Code Pr	rofile Type	Dimensions	Species	Page	;	Stock Code	Profile Type	Dimensions	Species	Page
MFP89551 (1448042) Ba	aseboard	<sup>9</sup> /16" x 5- <sup>9</sup> /16" x 12'	MDF/UL	11		MFPU9091-08 (1039482)		<sup>5</sup> /8" x 3- <sup>1</sup> /2" x 8'	MDF/UL	20
MFP89552 (1448043) Ba	aseboard	<sup>9</sup> /16" x 5- <sup>9</sup> /16" x 8'	MDF/UL	11		MFPU9290 (1626240)	Baseboard	<sup>1</sup> /2" x 5" x 16'	MDF/UL	13
MFPARCH45 (1448045) Ar	rchitrave	1" x 4-1/2" x 8'	MDF/UL	6		MFPU9290-08 (1039348)	Baseboard	<sup>1</sup> /2" x 5" x 8'	MDF/UL	13
MFPARCH451 (1448046) Ar		1" x 4-1/2" x 16'	MDF/UL	6		MFPU9291 (1626242)	Baseboard	<sup>1</sup> /2" x 6- <sup>1</sup> /2" x 16'	MDF/UL	13
MFPTBM1-08 (1448048) Ca		<sup>5</sup> /8" x 3" x 8'	MDF/UL	19		MFPU9291-08 (1039503)		<sup>1</sup> /2" x 6- <sup>1</sup> /2" x 8'	MDF/UL	13
MFPTBM1-16 (1448051) Ca		<sup>5</sup> /8" x 3" x 16'	MDF/UL	19	÷	MFPWAINSET-96 (1626249)	Wainscot Set	<sup>5</sup> /8" x 2- <sup>5</sup> /8" x 8'	MDF/UL	39
MFPTBM2-08 (1448052) Ba		1/2" x 5-1/4" x 8'	MDF/UL	11		MM12092 (1448128)	Casing	<sup>9</sup> /16" x 2- <sup>3</sup> /4" x 7'	MAH	19
MFPTBM2-16 (1448053) Ba	aseboard	<sup>1</sup> /2" x 5- <sup>1</sup> /4" x 16'	MDF/UL	11		MM12322 (1448137)	Quarter Round	<sup>5</sup> /8" x <sup>5</sup> /8" x 8'	MAH	39
MFPTBM3-08 (1448054) Cr	rown	<sup>5</sup> /8" x 4- <sup>5</sup> /8" x 8'	MDF/UL	33	1	MM12422 (1448140)	Cove	<sup>11</sup> /16" x <sup>11</sup> /16" x 8'	MAH	27
MFPTBM3-16 (1448055) Cr		<sup>5</sup> /8" x 4- <sup>5</sup> /8" x 16'	MDF/UL	33		MP12431 (1448164)	Cove	1" x 1" x RL	PFJ	27
	lat Stock	<sup>11</sup> /16" x 3- <sup>1</sup> /2" x 16'	MDF/UL	35		MP1258-08 (1448166)	Wainscot/Plycap	<sup>7</sup> /8" x 1- <sup>5</sup> /8" x 8'	PFJ	39
	lat Stock	<sup>11</sup> /16" x 4- <sup>9</sup> /16" x 16'	MDF/UL	35	1	MP15JD378 (1448171)	Jamb	<sup>11</sup> / <sub>16</sub> " x 3- <sup>7</sup> /8" x 7'	PFJ	35
	lat Stock	<sup>11</sup> /16" x 5- <sup>1</sup> /2" x 16'	MDF/UL	35		MP1X42 (1448184)	Flat Stock	<sup>23</sup> / <sub>32</sub> " x 3- <sup>1</sup> / <sub>2</sub> " x 8'	PFJ	35
	lat Stock	<sup>11</sup> / <sub>16</sub> " x 7- <sup>1</sup> /4" x 16'	MDF/UL	35		MP1X52 (1448186)	Flat Stock	<sup>23</sup> / <sub>32</sub> " x 4- <sup>1</sup> / <sub>2</sub> " x 8'	PFJ	35
	rown	1- <sup>3</sup> /16" x 6- <sup>5</sup> /16" x 16'	MDF/UL	32		MP1X62 (1448188)	Flat Stock	<sup>23</sup> / <sub>32</sub> " x 5- <sup>1</sup> / <sub>2</sub> " x 8'	PFJ	35
	rown	<sup>5</sup> /8" x 4- <sup>1</sup> /4" x 16'	MDF/UL	28		MP1X82 (1448190)	Flat Stock	<sup>23</sup> / <sub>32</sub> " x 7- <sup>1</sup> / <sub>4</sub> " x 8'	PFJ	35
	rown	<sup>5</sup> /8" x 4- <sup>1</sup> /4" x 8'	MDF/UL	28	1	MP20702 (1448194)	Door Stop	<sup>5</sup> /16" x 1" x 7'	PFJ	34
	asing	<sup>7</sup> / <sub>16</sub> " x 3- <sup>1</sup> / <sub>2</sub> " x 16'	MDF/UL	22		MP21001 (1448195)	Quarter Round	<sup>7</sup> /16" x <sup>7</sup> /16" x 16'	PFJ	39
	aseboard	<sup>1</sup> /2" x 5- <sup>1</sup> /2" x 16'	MDF/UL	14		MP21002 (1448196)	Quarter Round	7/16" x 7/16" x 8'	PFJ	39
MFPU498-08 (1448068) FL		1/2" x 5-1/2" x 8'	MDF/UL	35		MP21011 (1448197)	Baseboard Shoe	<sup>3</sup> /8" x <sup>11</sup> /16" x 16'	PFJ	16
	rchitrave	1- <sup>1</sup> /8" x 3- <sup>3</sup> /4" x 16'	MDF/UL	6		MP21012 (1448198)	Baseboard Shoe	<sup>3</sup> /8" x <sup>11</sup> /16" x 8'	PFJ	16
	rchitrave	1- <sup>1</sup> /8" x 3- <sup>3</sup> /4" x 8'	MDF/UL	6	÷	MP21021 (1382368)	Quarter Round	<sup>11</sup> /16" x <sup>11</sup> /16" x 16'	PFJ	39
	rchitrave	1-1/2" x 5-1/2" x 12'	MDF/UL	8		MP21022 (1382369)	Quarter Round	<sup>11</sup> / <sub>16</sub> " x <sup>11</sup> / <sub>16</sub> " x 8'	PFJ	39
MFPU5015-08 (1448073) Ar		1-1/2" x 5-1/2" x 8'	MDF/UL	8		MP21052 (1448201)	Cove	<sup>1</sup> /2" x <sup>1</sup> /2" x 8'	PFJ	27
	rchitrave	1- <sup>3</sup> /16" x 5- <sup>1</sup> /4" x 16'	MDF/UL	7		MP21061 (1448202)	Cove	<sup>11</sup> /16" x <sup>11</sup> /16" x 16'	PFJ	27
MFPU50202 (1448075) Ar		1-3/16" x 5-1/4" x 8'	MDF/UL	7		MP21062 (1382343)	Cove	<sup>11</sup> /16" x <sup>11</sup> /16" x 8'	PFJ	27
	rchitrave	1- <sup>3</sup> /16" x 5- <sup>3</sup> /4" x 16'	MDF/UL	7		MP21101 (1448204)	Casing	<sup>3</sup> /8" x 2- <sup>1</sup> /8" x 14'	PFJ	17
MFPU5025-08 (1448077) Ar		1-3/16" x 5-3/4" x 8'	MDF/UL	7		MP21102 (1448205)	Casing	<sup>3</sup> /8" x 2- <sup>1</sup> /8" x 7'	PFJ	17
	rown	<sup>9</sup> /16" x 5- <sup>1</sup> /4" x 16'	MDF/UL	29		MP21301 (1448208)	Baseboard	<sup>5</sup> /16" x 3- <sup>1</sup> /8" x 16'	PFJ	9
		9/16" x 5-1/4" x 8'	MDF/UL	29			Baseboard	<sup>5</sup> /16" x 3- <sup>1</sup> /8" x 8'	PFJ	9
MFPU512-08 (1448079) Cr MFPU535 (1610431) Ca				27		MP21302 (1448209) MP2163-08 (1544493)			PFJ	16
	asing	<sup>11</sup> / <sub>16</sub> " x 3- <sup>1</sup> / <sub>2</sub> " x 16' <sup>11</sup> / <sub>16</sub> " x 3- <sup>1</sup> / <sub>2</sub> " x 8'	MDF/UL	21	1	MP2163-08 (1544493) MP2163-12 (1544494)	Baseboard Cap	<sup>5</sup> /8" x 1- <sup>3</sup> /8" x 8' <sup>5</sup> /8" x 1- <sup>3</sup> /8" x 12'	PFJ	16
	asing		MDF/UL				Baseboard Cap			
	aseboard	<sup>9</sup> /16" x 5" x 16'	MDF/UL	14		MP21662 (1448210)	Panel Strips/Mullion		PFJ	37
	aseboard	9/16" x 5" x 8'	MDF/UL	14		MP21702 (1448211)	Corner Guard	<sup>11</sup> /16" x <sup>11</sup> /16" x 8'	PFJ	26
	rown	<sup>11</sup> / <sub>16</sub> " x 5- <sup>1</sup> / <sub>2</sub> " x 16'	MDF/UL	29		MP21712 (1448212)	Corner Guard	<sup>15</sup> / <sub>16</sub> " x <sup>15</sup> / <sub>16</sub> " x 8'	PFJ	26
	rown	<sup>11</sup> / <sub>16</sub> " x 5– <sup>1</sup> / <sub>2</sub> " x 8'	MDF/UL	29		MP21732 (1448214)	Crown	<sup>7</sup> / <sub>16</sub> " x 1- <sup>5</sup> / <sub>8</sub> " x 8'	PFJ	28
	rown	<sup>11</sup> / <sub>16</sub> " x 4- <sup>1</sup> / <sub>2</sub> " x 16'	MDF/UL	32		MP21891 (1448217)	Shingle Mould	9/16" x 1-7/16" x RL	PFJ	38
	rown	<sup>11</sup> / <sub>16</sub> " x 4- <sup>1</sup> / <sub>2</sub> " x 8'	MDF/UL	32		MP21892 (1448218)	Shingle Mould	9/16" x 1-7/16" x 8'	PFJ	38
	asing	<sup>11</sup> / <sub>16</sub> " x 3- <sup>1</sup> / <sub>4</sub> " x 16'	MDF/UL	21		MP21961 (1675259)	Hand Rail	1-3/16" x 2-1/8" x RL	PFJ	38
	asing	<sup>11</sup> / <sub>16</sub> " x 3- <sup>1</sup> /4" x 8'	MDF/UL	21		MP2298-08 (1544520)	Chair Rail	5/8" x 2-1/2" x 8'	PFJ	25
	aseboard	9/16" x 6-1/2" x 16'	MDF/UL	13		MP2298-12 (1544521)	Chair Rail	5/8" x 2-1/2" x 12'	PFJ	25
	aseboard	<sup>9</sup> /16" x 6- <sup>1</sup> /2" x 8'	MDF/UL	13		MP26212 (1448229)	Casing	<sup>3</sup> /8" x 2- <sup>1</sup> /16" x 7'	PFJ	17
	rown	1-3/16" x 5-1/4" x 16'	MDF/UL	31		MP26222 (1448231)	Baseboard	5/16" x 3-1/8" x 8'	PFJ	10
MFPU900-08 (1328542) Cr		1- <sup>3</sup> / <sub>16</sub> " x 5- <sup>1</sup> / <sub>4</sub> " x 8'	MDF/UL	31		MP26892 (1448233)	Baseboard Cap	<sup>11</sup> / <sub>16</sub> " x 1- <sup>3</sup> / <sub>4</sub> " x 8'	PFJ	16
	rown	1- <sup>3</sup> / <sub>16</sub> " x 6- <sup>3</sup> / <sub>4</sub> " x 12'	MDF/UL	31	-	MP26912 (1448234)	Door Stop	<sup>5</sup> / <sub>16</sub> " x <sup>7</sup> /8" x 7'	PFJ	34
MFPU901-08 (1007269) Cr	rown	1- <sup>3</sup> / <sub>16</sub> " x 6- <sup>3</sup> /4" x 8'	MDF/UL	31		MP26962 (1448235)	Decorative Mould	1/2" x 1-1/8" x 8'	PFJ	36
	asing	<sup>9</sup> /16" x 3- <sup>1</sup> /4" x 16'	MDF/UL	23		MP27101 (1448236)	Casing	5/8" x 2-1/2" x 14'	PFJ	18
	asing	<sup>9</sup> /16" x 3- <sup>1</sup> /4" x 8'	MDF/UL	23		MP27102 (1448237)	Casing	<sup>5</sup> /8" x 2- <sup>1</sup> /2" x 7'	PFJ	18
	asing	<sup>5</sup> /8" x 3" x 16'	MDF/UL	20		MP29001 (1448238)	Casing	<sup>9</sup> / <sub>16</sub> " x 2- <sup>3</sup> / <sub>4</sub> " x 14'	PFJ	19
MFPU9090-08 (1039349) Ca	asing	<sup>5</sup> /8" x 3" x 8'	MDF/UL	20		MP29002 (1448239)	Casing	<sup>9</sup> /16" x 2- <sup>3</sup> /4" x 7'	PFJ	19
MFPU9091 (1039352) Ca	asing	<sup>5</sup> /8" x 3- <sup>1</sup> /2" x 16'	MDF/UL	20	÷	MP29161 (1448241)	Baseboard	<sup>3</sup> /8" x 4" x 16'	PFJ	9

41

### INDEX

Stock Code	Profile Type	Dimensions	Species	Page
MP29162 (1448242)	Baseboard	<sup>3</sup> /8" x 4" x 8'	PFJ	9
MP34X4-16 (1382735)	Flat Stock	<sup>3</sup> /4" x 3- <sup>1</sup> /2" x 16'	PFJ	35
MP34X5-16 (1448258)	Flat Stock	<sup>3</sup> /4" x 4- <sup>1</sup> /2" x 16'	PFJ	35
MP34X6-16 (1448260)	Flat Stock	<sup>3</sup> /4" x 5- <sup>1</sup> /2" x 16'	PFJ	35
MP34X8-16 (1448262)	Flat Stock	<sup>3</sup> /4" x 7- <sup>1</sup> /4" x 16'	PFJ	35
MP458RAB138 (1448265)	Jamb	1- <sup>7</sup> / <sub>32</sub> " x 4- <sup>9</sup> / <sub>16</sub> " x 7'	PFJ	35
MP466-08 (1544569)	Baseboard Cap	<sup>5</sup> /8" x 1- <sup>1</sup> /2" x 8'	PFJ	16
MP466-16 (1544570)	Baseboard Cap	<sup>5</sup> /8" x 1- <sup>1</sup> /2" x 16'	PFJ	16
MP658RAB138 (1448267)	Jamb	1- <sup>1</sup> /4" x 6- <sup>5</sup> /8" x 7'	PFJ	35
MR012072 (1448278)	Casing	<sup>5</sup> /8" x 2- <sup>1</sup> /4" x 7'	0	18
MSP12032 (1448336)	Casing	<sup>3</sup> /8" x 2- <sup>1</sup> /8" x 7'	PIN	17
MSP12052 (1448337)	Casing	<sup>3</sup> /8" x 2- <sup>1</sup> /16" x 7'	PIN	17
MSP12072 (1448339)	Casing	<sup>11</sup> / <sub>16</sub> " x 2- <sup>1</sup> / <sub>2</sub> " x 7'	PIN	19
MSP12112 (1448340)	Baseboard	<sup>5</sup> / <sub>16</sub> " x 3- <sup>1</sup> / <sub>8</sub> " x 8'	PIN	9
MSP12122 (1448342)	Baseboard	<sup>5</sup> / <sub>16</sub> " x 3- <sup>1</sup> / <sub>8</sub> " x 8'	PIN	10
MSP12152 (1448344)	Baseboard	<sup>3</sup> /8" x 4" x 8'	PIN	10
MSP12212 (1448345)	Door Stop	5/16" x 1" x 7'	PIN	34
MSP12232 (1448346)	Door Stop	<sup>5</sup> /16" x 1" x 7'	PIN	34
MSP12312 (1448348)	Quarter Round	<sup>7</sup> /16" x <sup>7</sup> /16" x 8'	PIN	39
MSP12321 (1544706)	Quarter Round	11/16" x 11/16" x RL	PIN	39
MSP12322 (1448350)	Quarter Round	<sup>11</sup> /16" x <sup>11</sup> /16" x 8'	PIN	39
MSP12412 (1448351)	Cove	1/2" x 1/2" x 8'	PIN	27
MSP12422 (1448353)	Cove	<sup>11</sup> /16" x <sup>11</sup> /16" x 8'	PIN	27
MSP12522 (1448356)	Shingle Mould	<sup>9</sup> /16" x 1- <sup>7</sup> /16" x 8'	PIN	38
MSP12532 (1448357)	Corner Guard	<sup>11</sup> /16" x <sup>11</sup> /16" x 8'	PIN	26
MSP12542 (1448358)	Corner Guard	<sup>15</sup> /16" x <sup>15</sup> /16" x 8'	PIN	26
MSP12582 (1448359)	Wainscot/Plycap	<sup>7</sup> /8" x 1- <sup>5</sup> /8" x 8'	PIN	39
MSP12602 (1448360)	Baseboard Cap	<sup>11</sup> / <sub>16</sub> " x 1- <sup>3</sup> /4" x 8'	PIN	16
MSP1271V1 (1393277)	Jamb	<sup>11</sup> /16" x 4-9/16" x 7'	PIN	35
PFP2112-08 (1667879)	Baseboard Shoe	<sup>15</sup> / <sub>32</sub> " x 1- <sup>1</sup> / <sub>2</sub> " x 8'	POP	16
PFP2112-16 (1544824)	Baseboard Shoe	<sup>15</sup> / <sub>32</sub> " x 1- <sup>1</sup> / <sub>2</sub> " x 16'	POP	16
V102S (1448607)	Quarter Round	<sup>11</sup> /16" x <sup>11</sup> /16" x 8'	PVC	39
V106S (1448608)	Cove	<sup>3</sup> /4" x <sup>3</sup> /4" x 8'	PVC	27
V110S (1448609)	Casing	<sup>3</sup> /8" x 2- <sup>1</sup> /8" x 7'	PVC	17
V130S (1448610)	Baseboard	<sup>3</sup> /8" x 3- <sup>1</sup> /8" x 8'	PVC	9
V170S (1448611)	Corner Guard	<sup>3</sup> /4" x <sup>3</sup> /4" x 8'	PVC	26
V601S (1510770)	Casing	<sup>9</sup> /16" x 2- <sup>1</sup> /8" x 7'	PVC	18
V606S (1510771)	Baseboard	<sup>3</sup> /8" x 2- <sup>15</sup> /16" x 8'	PVC	10
V70S (1448615)	Door Stop	<sup>3</sup> /8" x 1- <sup>1</sup> /4" x 7'	PVC	34





### EXPLORE OTHER PRODUCTS FROM METRIE<sup>®</sup>

In addition to our vast profile assortment, we offer unique product solutions that make it easy to select and install millwork.



Coordinated Collections of interior moulding and doors that are professionally designed to ensure harmonious proportions, timeless beauty and perfect scale.



Curated moulding & interior door combinations that complement today's top décor trends.



Pre-painted & ready to install moulding solution that allows you to finish before you start.



Quality interior doors distributed with Metrie moulding, simplifies ordering and delivery.







METRIE<sup>®</sup> IS NORTH AMERICA'S LEADING MANUFACTURER AND DISTRIBUTOR OF INTERIOR FINISHINGS.

Our industry position has allowed us the resources, strength and leadership to create solutions that make it easier for consumers and design professionals to select, purchase and design with interior mouldings.





## 

200 AKERLEY BOULEVARD DARTMOUTH, NS B3B 1Z9 T: 902.468.9292 F: 902.468.3268 TOLL-FREE: 800.565.1501 8 Metrie<sup>®</sup> MET-480-ATLCAN\_0618 Printe

METRIE.COM

