

SLIDE-CO°





• The following Window Manufacturers are just a few of those using this type of hardware:

- American Craftsmen
- Better-Bilt
- Caradco
- Caradco (Illinois)
- Champion
- Crestline
- Crystal

- D7
- Gentek
- Homestead
- Marvin
- Milgard
- Northeast
- Peach Tree

- Pella
- Phillips
- Royal Pine
- Solar
- Viking
- and Others





• The following Window Manufacturers are just a few of those using this type of hardware:

- American Craftsmen
- Better-Bilt
- Caradco
- Caradco (Illinois)
- Champion
- Crestline
- Crystal

- D7
- Gentek
- Homestead
- Marvin
- Milgard
- Northeast
- Peach Tree

- Pella
- Phillips
- Royal Pine
- Solar
- Viking
- and Others



**TRUTH HARDWARE** is the largest manufacturer of awning & casement window hardware in North America. They also produce a large variety of sash, double hung & slider window locks.

Most **TRUTH HARDWARE** is clearly marked with the "**TRUTH**" name etched or molded into the various parts.

All **TRUTH** products are manufactured in the U.S.A. to the highest standards of quality and craftsmanship.

#### **Finishes in stock:**

- Bronze
- White
- Brass Brite Gold Solid Brass

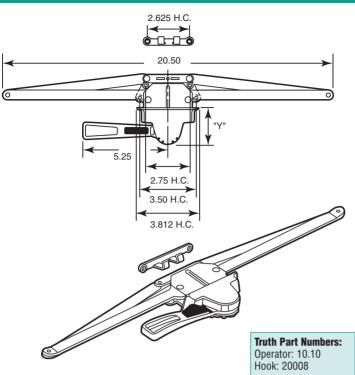
Coppertone

- Clav
- "E-GARD" finish\*
- Other finishes available on special order.
- \* "E-GARD" finish, where specified, refers to a 3 step electroplating process designed to protect both steel and zinc parts from corrosion.
- Numbers stamped or cast into TRUTH products do not denote the corresponding TRUTH part numbers.
- CASEMENT AND AWNING WINDOW OPERATORS: The operators and finishes currently in stock are the most popular, however, a variety of other sizes, styles and finishes are available on special order. (See Pages 1 thru 9).
- OPERATOR COVERS are available in both plastic and diecast versions. Use on "ENTRYGARD" operators only. (See Page 12).
- FOLDING CRANK HANDLE: This product replaces crank or "T" handles. When folded this crank handle offers a lower profile than a "T" handle. This eliminates interference with window coverings (especially vertical and mini blinds). When lifted to the operating position it allows easier operation and less torque when opening window. (See Page 11).
- All **CRANK HANDLES** fit 11/32" spindles only. (See Pages 10 thru 11).
- WINDOW LOCKS are available in many styles for various windows. This includes casement, awning, slider and double hung windows. We carry the most popular models but can special order others when required. (See Pages 12 thru 15).
- **KEEPERS** for window locks are available in a large variety of sizes and shapes. We stock those most commonly used. Keepers are supplied with all window locks and may be ordered separately. (See Pages 17-18).

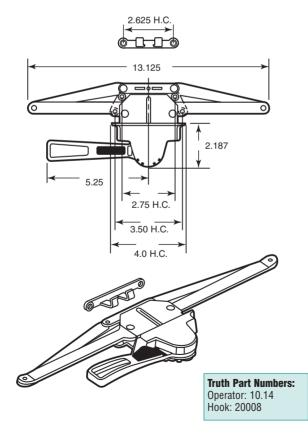
• HINGES:

- Standard Duty 4 Bar Steel construction (Zinc Plated) with stops. Used on both awning and casement windows — non-handed. (See Pages 18-19).
- Awning Must order by the pair (left & right hand), Other sizes available, (See Page 16),
- Concealed Casement Flat bottom stainless steel track with "Delrin" shoe slide and steel support arms. Supplied with 90° stop device to limit window opening and to protect operator. Many additional sizes available, must order by the pair. (See Pages 15).
- Contact Customer Service for special requirements or quotations.
- Prime-Line (800) 255-3505
  Slide-Co (800) 475-4332

## **Casement Hardware (Awning Window)**



**Regular handing:** When **viewed from the inside**, a regular handle will be pointed to the left when window is in the closed position.



**Regular handing:** When **viewed from the inside**, a regular handle will be pointed to the left when window is in the closed position.

#### **Single Pull Lever Operator**

**Contents:** 1 operator; 1 hook and 1 set of installation screws.

Dimension "Y"	Finish	Part No.
Under 2"	Bronze	TH-23070
Over 2"	Bronze	TH-23069
Under 2"	Gold	TH-23072
Over 2"	Gold	TH-23071
Under 2"	White	TH-24077
Over 2"	White	TH-24078

**Description:** High pressure **diecast zinc** case and lever handle has baked enamel finish; **steel** base plate, sash hook and lever arms; steel components are protected with the **corrosive resistant E-Gard**<sup>™</sup> coating process; used on **awning windows** by many manufacturers; holds window open in any of five positions; features a simple release clip for quick sash detachment.

 Use with EP-23065, EP-23066, EP-23067 or EP-23068 awning window hinges.

TH-24096 (Bronze) TH-24097 (White)

#### **Single Pull Lever Operator**

**Contents:** 1 operator; 1 hook; 1 set of installation screws.

**Description:** High pressure **diecast zinc** case and lever handle has baked enamel finish; **steel** base plate, sash hook and lever arms; steel components are protected with the **corrosive resistant E-Gard**<sup>™</sup> coating process; used on **awning windows** by many manufacturers; holds window open in any of five positions; features a simple release clip for quick sash detachment.

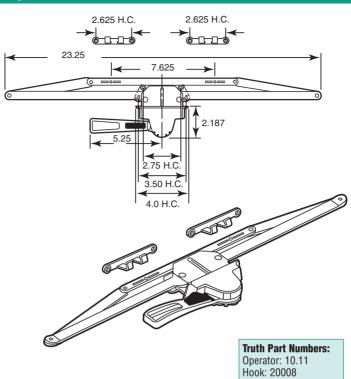
TH-23097 (Bronze) TH-24079 (White)

#### **Dual Pull Lever Operator**

Contents: 1 operator; 2 hooks; 1 set of installation screws.

**Description:** High pressure **diecast zinc** case and lever handle has baked enamel finish; **steel** base plate, sash hook and lever arms; steel components are protected with the **corrosive resistant E-Gard**<sup>™</sup> coating process; used on **awning windows** by many manufacturers; holds window open in any of five positions; features a simple release clip for quick sash detachment; this model is particularly effective, and offers improved stability, on wide sash windows when in the open position.

 Use with EP-23065, EP-23066, EP-23067 or EP-23068 awning window hinges.



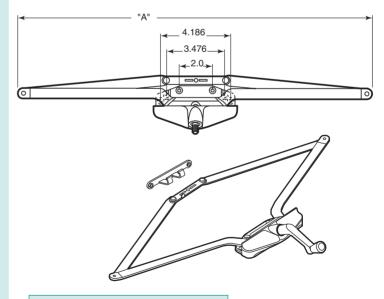
**Regular handing:** When **viewed from the inside**, a regular handle will be pointed to the left when window is in the closed position.

#### **Roto Gear Operator**

Contents: 1 operator; 1 hook and 1 set of installation screws.

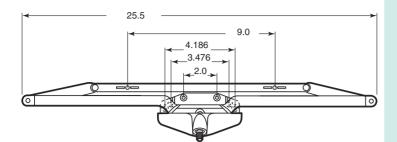
Dimension "A"	Finish	Part No.
16-1/8"	Bronze	TH-23011
16-1/8"	Coppertone	TH-23012
16-1/8"	White	TH-23013
21-1/2"	Bronze	TH-23008
21-1/2"	Coppertone	TH-23009
21-1/2"	Gold	TH-23073
21-1/2"	White	TH-23010

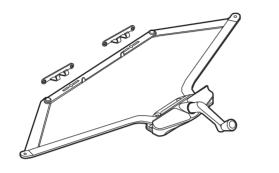
**Description:** High pressure **diecast zinc** case and crank handle has baked enamel finish; **hardened steel** worm drive and gear arms; a simple detach feature disengages the operator from the sash for quick window removal.



Truth Part Numbers: Operator: 11.10 (21-1/2"); 11.12 (16-1/8") Handle: 10579 Hook: 20008







TH-24058 (Bronze) TH-24121 (Coppertone) TH-24059 (White)

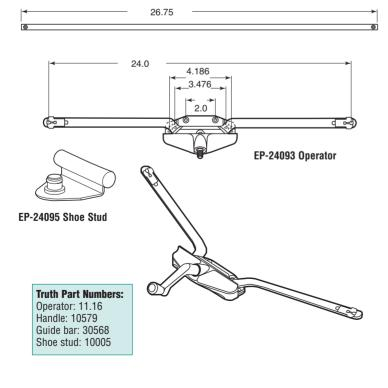
#### **Roto Gear Operator**

Contents: 1 operator; 2 hooks and 1 set of installation screws.

**Description:** High pressure **diecast zinc** case and crank handle has baked enamel finish; **hardened steel** worm drive and gear arms; a simple detach feature disengages the operator from the sash for quick window removal.

Truth Part Numbers: Operator: 11.14 Handle: 10579 Hook: 20008

#### EP-24094 Guide Bar



**EP-24093** (1 Operator with crank handle) **EP-24094** (1 Guide bar) **EP-24095** (2 Shoe studs)

#### Roto Gear Operator & Guide Bar (Bronze)

**Description:** High pressure **diecast zinc** case and crank handle has baked enamel finish; **hardened steel** worm drive and gear arms; a simple detach feature disengages the operator from the sash for quick window removal.

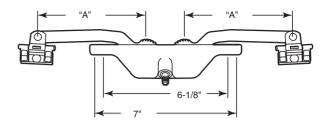
#### **Pivot Shoe Operator**

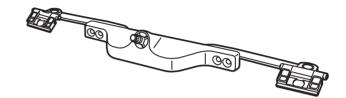
**Contents:** 1 operator; 1 handle and 1 set of installation screws.

Dimension "A"	Finish	Part No.
5-1/2"	Bronze	TH-24113
5-1/2" 5-1/2"	Coppertone Black	TH-24119 TH-24115
5-1/2"	White	TH-24114
11"	Bronze	TH-24116
11" 11"	Coppertone Black	TH-24120 TH-24118
11"	White	TH-24117

**Description:** High pressure **diecast zinc** case and crank handle has baked enamel finish; **hardened steel** worm drive and gear arms; a simple detach feature disengages the operator from the sash for quick window removal.

• Use H-4148 for replacement track.





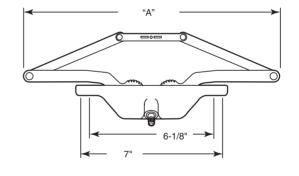
Truth Part Numbers: Operator: 22.10 (11"); 22.17 (5-1/2") Handle: 10579

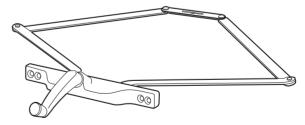
## **Scissor Arm Operator**

Contents: 1 operator; 1 handle and 1 set of installation screws.

Dimension "A"	Finish	Part No.
16"	Aluminum	TH-24161
21-1/2"	Aluminum	TH-24162
16"	Bronze	TH-24163
21-1/2	Bronze	TH-24164

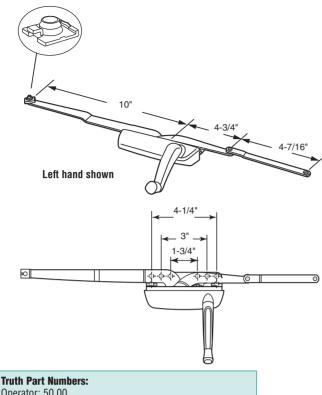
**Description:** High pressure **diecast zinc** case and crank handle has baked enamel finish; **hardened steel** worm drive and gear arms; a simple detach feature disengages the operator from the sash for quick window removal.





Truth Part Numbers: Operator: 22.27 (21-1/2"); 22.29 (16") Handle: 10579

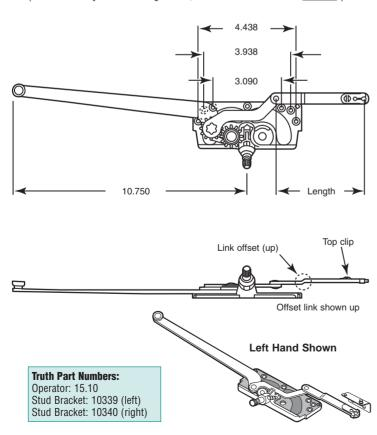




Operator: 50.00 Handle: 11454 Bracket: 12510 (Left Hand); 12511 (Right Hand)

#### Specify right or left hand

(Determined by the side hinge is on, when viewed from the outside.)



#### Specify right or left hand

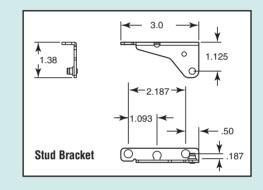
(Determined by the side hinge is on, when viewed from the *outside*.)

#### **Dual Arm Maxim Operator**

**Contents:** 1 operator; 1 handle; 1 bracket and 1 set of installation screws.

Finish	Handing	Part No.
White	Left	TH-24010
Brite White	Left	TH-24011
Bronze	Left	TH-24012
Coppertone	Left	TH-24013
White	Right	TH-24022
Brite White	Right	TH-24023
Bronze	Right	TH-24024
Coppertone	Right	TH-24025

**Description:** High pressure **die cast zinc case**, handle and knob in baked enamel finishes; **hardened steel** arm, drive worm and gear are protected with corrosion resistant finish; nylon roller assures smooth operation; operator provides a full 90° window opening and disconnects easily from the sash.



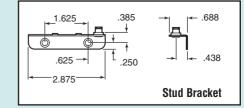
#### "Entrygard" Dual Arm Operator (Mechanism only)

**Contents:** 1 operator; 1 stud bracket; 1 set of installation screws.

Handing	Length	Link Offset	Part No.
Left	2-7/16"	Up	TH-24030
Left	3-5/16"	Up	TH-24032
Left	4-1/16"	Up	TH-23076
Left	4-1/16"	Down	TH-24008
Right	2-7/16"	Up	TH-24031
Right	3-5/16"	Up	TH-24033
Right	4-1/16"	Up	TH-23077
Right	4-1/16"	Down	TH-24009

**Description:** High pressure diecast zinc operator base; steel arms and stud bracket; hardened steel worm drive and gears; all raw metal parts are protected with the corrosive resistant **E-Gard™** coating process; patented dual arm action pushes the sash open while pulling the hinge side of sash to the open position; offers almost effortless operation.

• Use TH-22397 for replacement track.

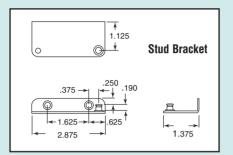


**TH-23078** (Left hand) **TH-23079** (Right hand)

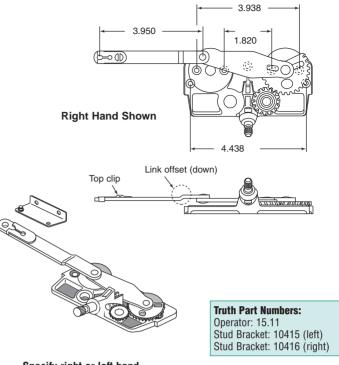
"Entrygard" Dyad Operator (Mechanism only)

**Contents:** 1 operator; 1 stud bracket; 1 set of installation screws.

**Description:** High pressure **diecast zinc** operator base; **steel** arms and stud bracket; **hardened steel** worm drive and gears; all raw metal parts are protected with the **corrosive resistant E-Gard™** coating process; designed for narrow style windows (minimum of 11" between the stops); offers excellent low torque operation.



Left Hand Shown



Specify right or left hand

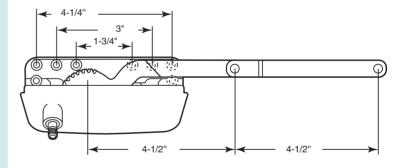
(Determined by the side hinge is on, when viewed from the *outside*.)

TH-24082	(White - Left hand)
TH-24083	(White - Right hand)
TH-24216	(Bronze - Left hand)
TH-24217	(Bronze - Right hand)

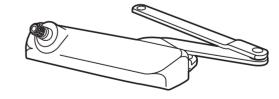
## **Maxim Dyad Operator**

Contents: 1 operator; 1 stud bracket; 1 set of installation screws.

**Description:** High pressure **diecast zinc** case, handle and knob in baked enamel finishes; **hardened steel** arm, drive worm and gear are protected with corrosion resistant finish; **nylon** roller assures smooth operation; disconnects easily from the sash; designed for narrow windows 16" to 32" wide.



Left Hand Shown

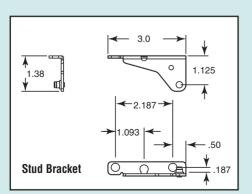


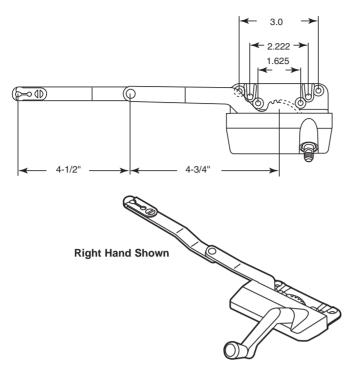
Truth Part Numbers: Operator: 50.50 Stud Bracket: 12510 (left) Stud Bracket: 12511 (right)

PRIME-LINE

Specify right or left hand (Determined by the side hinge is on, when viewed from the *outside*.)

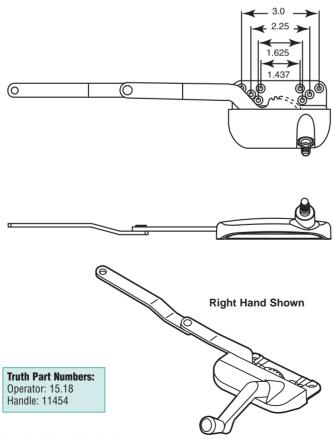
SLIDE-CO





#### Specify right or left hand

(Determined by the side hinge is on, when viewed from the *outside*.)



#### Specify right or left hand (Determined by the side hinge is on, when viewed from the *outside*.)

TH-24018 (Bronze - Left hand) TH-24019 (Bronze - Right hand) TH-24020 (White - Left hand) TH-24021 (White - Right hand)

**Dyad Operator** (Surface mount)

**Contents:** 1 operator; 1 handle and 1 set of installation screws.

**Description:** High pressure **diecast zinc** case, handle and knob in baked enamel finishes; **hardened steel** arm, drive worm and gear are protected with corrosion resistant finish; **nylon** roller assures smooth operation; operator provides a full 90° window opening and disconnects easily from the sash; **replacement operator for Truth "Entry Guard" product, now discontinued**.

	(Bronze - Left hand)
	(Bronze - Right hand)
	(White - Left hand)
TH-24177	(White - Right hand)

Ellipse Dyad Operator (Surface mount)

Contents: 1 operator; 1 handle and 1 set of installation screws.

**Description: Designed to replace old "Entry Guard" operators;** high pressure **diecast zinc** case, handle and knob in baked enamel finishes; **hardened steel** arm, drive worm and gear are protected with corrosion resistant finish; **nylon** roller assures smooth operation; operator provides a full 90° window opening and disconnects easily from the sash.

#### Single Arm Operator (Surface mount)

Contents: 1 operator; 1 handle and 1 set of installation screws.

Arm	Handing	Finish	Part No.
		Bronze	TH-23020
		Coppertone	TH-23021
9-1/2"	Left	White	TH-23022
		Gold	TH-23061
		Clay	TH-24037
		Bronze	TH-23023
		Coppertone	TH-23024
9-1/2"	Right	White	TH-23025
	J	Gold	TH-23062
		Clay	TH-24038
		Bronze	TH-23026
		Coppertone	TH-23027
13-1/2"	Left	White	TH-23028
		Gold	TH-23063
		Clay	TH-24039
		Bronze	TH-23029
13-1/2"		Coppertone	TH-23030
	Right	 White	TH-23031
	5	Gold	TH-23064
		Clay	TH-24040

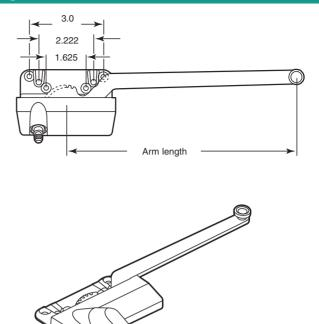
**Description:** High pressure **diecast zinc** case, handle and knob in baked enamel finishes; **hardened steel** arm, drive worm and gear are protected with corrosion resistant finish; **nylon** roller assures smooth operation; operator provides a full 90° window opening and disconnects easily from the sash; **replacement operator for Truth "Entry Guard" product, now discontinued.** 

## Ellipse Single Arm Operator (Surface mount)

**Contents:** 1 operator; 1 handle and 1 set of installation screws.

Arm	Handing	Finish	Part No.
		Bronze	TH-24182
		Coppertone	TH-24184
9-1/2"	Left	White	TH-24186
		Gold	TH-24188
		Clay	TH-24190
		Bronze	TH-24183
		Coppertone	TH-24185
9-1/2"	Right	White	TH-24187
	· ·	Gold	TH-24189
		Clay	TH-24191
		Bronze	TH-24194
		Coppertone	TH-24196
13-1/2"	Left	White	TH-24198
		Gold	TH-24200
		Clay	TH-24202
		Bronze	TH-24195
13-1/2"		Coppertone	TH-24197
	Right	White	TH-24199
		Gold	TH-24201
		Clay	TH-24203

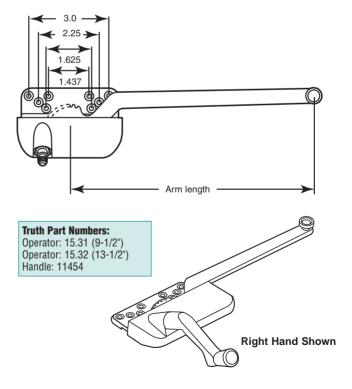
**Description: Designed to replace old "Entry Guard" operators;** high pressure **diecast zinc** case, handle and knob in baked enamel finishes; **hardened steel** arm, drive worm and gear are protected with corrosion resistant finish; **nylon** roller assures smooth operation; operator provides a full 90° window opening and disconnects easily from the sash.



**Right Hand Shown** 

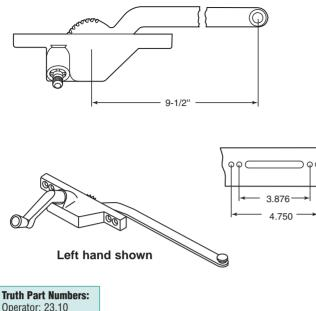
#### Specify right or left hand

(Determined by the side hinge is on, when viewed from the *outside*.)



Specify right or left hand (Determined by the side hinge is on, when viewed from the <u>outside</u>.)





Handle: 10579

#### Specify right or left hand

(Determined by the side hinge is on, when viewed from the *inside*.)

#### Single Arm Operator (Face mount)

**Contents:** 1 operator; 1 handle and 1 set of installation screws.

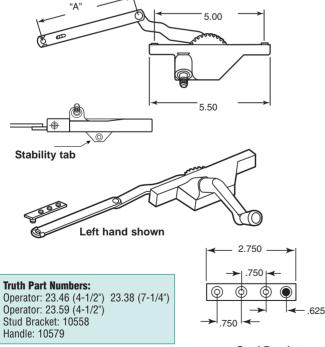
Finish	Handing	Part No.
Bronze	Left	TH-23014
White	Left	TH-23016
Bronze	Right	TH-23017
White	Right	TH-23019

**Description:** High pressure **diecast zinc** case, crank handle and knob in baked enamel finishes; **hardened steel** worm gear and gear arm are protected with corrosive resistant finish; **stainless steel** arm roller and rivet; operator provides arm movement for 90° window opening; used on steel framed windows.

• Use EP-22825 for replacement track.

## Dyad Operator (Reverse mount)

**Contents:** 1 operator; 1 handle and 1 set of installation screws.



Stud Bracket

Specify right or left hand

(Determined by the side hinge is on, when viewed from the *inside*.)

Dimension

" <b>A</b> "	Handing	Finish	Part No.
4-1/2"	Left	Bronze	TH-23089
4-1/2"	Right	Bronze	TH-23090
4-1/2"	Left	White	TH-23091
4-1/2"	Right	White	TH-23092

#### Dyad Operator w/stability tab

**Description:** High pressure **diecast zinc** case, crank handle and knob in baked enamel finishes; **hardened steel** arms, worm and gear are protected with corrosive resistant finish; excellent for casement or single vent awning windows; detachable clip linkage allows for easy removal from sash; used extensively on vinyl windows; machine screws thread thru window frame and into back of operator case.

## **Casement Hardware (Handles)**

TH-22134 (Bronze) TH-22135 (Coppertone) TH-22136 (Gold) TH-22142 (White) TH-24036 (Clay)

#### **Crank Handle**

Contents: 1 handle.

**Description:** Diecast zinc handle and knob in **baked enamel** and **plated finishes**; ideal for low profile applications with mini-blinds and vertical blinds; **new snap-on design** does not require a set screw; **fits 11/32"** *Truth* spindles only.

TH-24098 (Bronze) TH-24100 (Coppertone) TH-24099 (Brite White) TH-24101 (Clay)

#### **Casement Knob Handle**

**Contents:** 1 handle.

**Description:** Diecast zinc handle and knob in **baked enamel** and **plated finishes**; ideal for low profile applications with mini-blinds and vertical blinds; **new snap-on design** does not require a set screw; **fits 11/32"** *Truth* spindles only.

# **Operator Crank Handle**

Contents: 1 handle.

Finish	Part No.
Bronze	TH-21996
Coppertone	TH-21998
White	TH-22007
Gold	TH-21999
Clay	TH-24076
Black	TH-24215
Nickel Plated	TH-21898

**Description: Diecast zinc** and **solid brass** handle and knob; diecast handles are in **baked enamel finishes; fits 11/32**" *Truth* **spindles only.** 

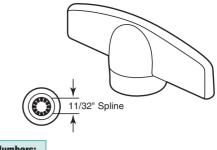
#### TH-24026 (White) TH-24027 (Brite White)

TH-24028 (Bronze) TH-24029 (Coppertone) TH-24041 (Clay) TH-24165 (Sandlewood)

#### **Maxim Crank Handle**

Contents: 1 handle.

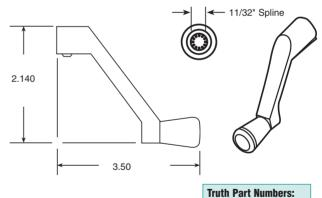
Description: Diecast zinc handle and knob in baked enamel finishes; smooth contour design; fits Truth "Maxim" series.



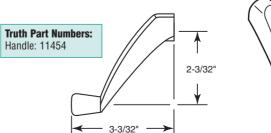
Truth Part Numbers: Handle: 11573





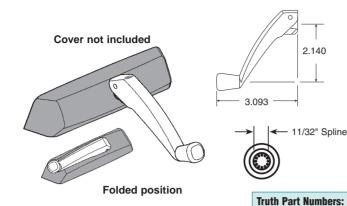


Handle: 10579 (3-1/2")



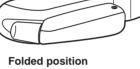




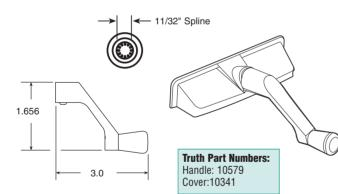


3-1/2

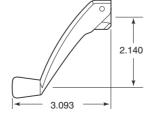
**Truth Part Numbers:** Handle: 12905



Handle: 11329



**Folded position** 





**Truth Part Numbers:** Cover: 11329 Handle: 11328

# **Casement Hardware (Handles)**

TH-22243 (Bronze) TH-22245 (Coppertone) TH-22246 (Gold) TH-22253 (White) TH-24035 (Clav)

## **Folding Handle**

Contents: 1 handle.

Description: Diecast zinc handle and knob in baked enamel and plated finishes; this unique handle offers an exceptionally low **profile** when folded, yet the crank handle styling requires far less torque, to operate window, than traditional low-profile handles.

TH-24087 (Bronze) TH-24086 (White) TH-24089 (Clay)

#### **Crank Handle & Cover**

Contents: 1 handle; 1 cover.

Description: Molded plastic cover; fits Truth "Entrygard" operators; sleek nesting design upgrades look on existing operators; diecast crank handle.

TH-24000 (Bronze) TH-24001 (Coppertone) TH-24002 (Gold) TH-24003 (White) TH-24034 (Clav)

## **Crank Handle & Cover**

Contents: 1 handle: 1 cover.

Description: High impact plastic cover; diecast zinc handle and knob in baked enamel and plated finishes; combination pack saves on merchandising space; fits **Truth "Entrygard"** operators.

TH-24056 (Gold) TH-24057 (Clay)

## **Crank Handle & Cover**

Contents: 1 handle; 1 cover.

Description: Diecast zinc cover; diecast zinc handle and knob in baked enamel and plated finishes; combination pack saves on merchandising space; fits Truth "Entrygard" operators.

# **Casement Hardware (Covers)**

TH-22232 (Bronze) TH-22233 (Coppertone) TH-22240 (White)

#### "Entrygard" Operator Cover (Diecast)

Contents: 1 cover.

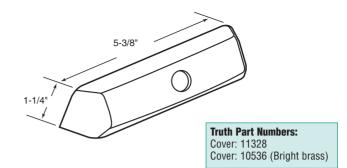
**Description:** Diecast zinc cover is baked enamel or plated finishes; contemporary styling; designed to snap-on to the worm housing of *Truth "Entrygard"* operators.

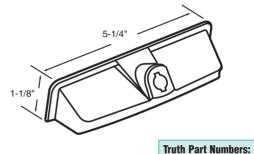
TH-21928 (Bronze) TH-21931 (Coppertone) TH-21986 (Bright Brass) TH-21937 (White) TH-21932 (Gold) TH-24055 (Clav)

#### "Entrygard" Operator Cover (Plastic)

Contents: 1 cover.

**Description:** High impact plastic snap-on cover offers traditional styling and easy replacement.





Cover: 10341

# **Casement Hardware (Cam Locks)**

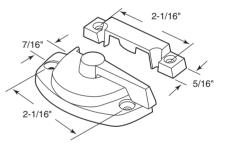
TH-23080 (Bronze) TH-23081 (White)

## "Entrygard II" Cam Lock (With lugs)

Contents: 1 lock; 1 keeper; 1 set of installation screws.

**Description:** High pressure, corrosive resistant diecast zinc; baked enamel finish; alignment lugs serve to prevent shifting of rails during locking, also enhances window seal.



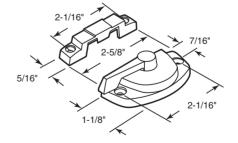


**TH-23082** (Bronze) **TH-23083** (White)

#### "Entrygard II" Cam Lock (Without lugs)

Contents: 1 lock; 1 keeper; 1 set of installation screws.

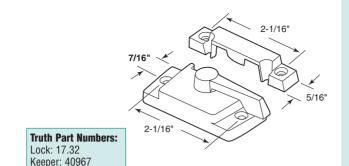
**Description:** High pressure, corrosive resistant diecast zinc; baked enamel finish; concealed locking mechanism reduces air infiltration by pulling meeting rails tightly together.

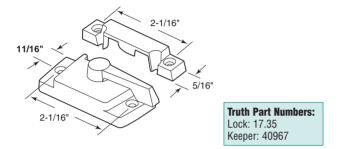


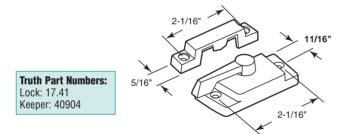
Truth Part Numbers: Lock: 17.23 Keeper: 40367

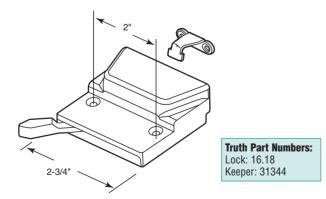


## **Casement Hardware (Cam & Sash Locks)**









TH-23084 (Bronze) TH-23085 (White)

## "Trimline" Cam Lock (With lugs)

Contents: 1 lock; 1 keeper; 1 set of installation screws.

**Description:** High pressure, corrosive resistant diecast zinc; baked enamel finish; concealed locking mechanism pulls rails together helping to reduce air infiltration; alignment lugs prevent side shift of the sash; **slim-line design for narrow rail application**; lower profile allows maximum sash opening.

#### TH-23086 (Bronze) TH-23087 (White)

#### "Trimline" Cam Lock (With lugs)

Contents: 1 lock; 1 keeper; 1 set of installation screws.

**Description:** High pressure, corrosive resistant diecast zinc; baked enamel finish; concealed locking mechanism pulls rails together helping to reduce air infiltration; alignment lugs prevent side shift of the sash; **slim-line design for narrow rail application**; lower profile allows maximum sash opening.

#### TH-24104 (Coppertone)

"Trimline" Cam Lock (Without lugs)

Contents: 1 lock; 1 keeper; 1 set of installation screws.

**Description:** High pressure, corrosive resistant diecast zinc; baked enamel finish; concealed locking mechanism pulls rails together helping to reduce air infiltration; alignment lugs prevent side shift of the sash; **slim-line design for narrow rail application**; lower profile allows maximum sash opening.

TH-23053 (Bronze) TH-23054 (Coppertone) TH-23055 (Bright Brass) TH-23056 (White) TH-24004 (Gold)

#### Low Profile Sash Lock (Non-handed)

Contents: 1 lock; 1 keeper; 1 set of installation screws.

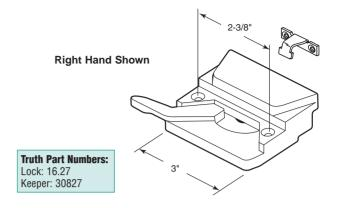
**Description:** Painted and plated high pressure diecast zinc case and handle; painted steel backplate, keeper and locking cam; low profile design requires only a 5/8" stop thickness.

## "Entrygard" Sash Lock

Contents: 1 lock; 1 keeper; 1 set of installation screws.

Finish	Handing	Part No.
Bronze Coppertone	Left Left	TH-23044 TH-23045
White Gold	Left	TH-23045 TH-23047 TH-24005
Bronze	Right	TH-23048
Coppertone White Gold	Right Right Right	TH-23049 TH-23051 TH-24006

**Description:** Painted and plated high pressure diecast zinc case and handle; painted steel backplate, keeper and locking cam; heavy duty for large casement windows; securely holds sash against weather stripping to help prevent water and air leakage.



#### Specify right or left hand

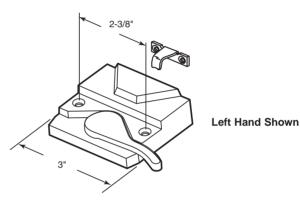
(Determined by the side hinge is on, when viewed from the *outside*.)

**TH-23095** (Bronze - Left hand) **TH-23096** (Bronze - Right hand) **TH-23098** (White - Left hand) **TH-23099** (White - Right hand)

## Sash Lock

**Contents:** 1 lock; 1 keeper; 1 set of installation screws.

**Description: Baked enamel high pressure diecast zinc** case and handle; **painted steel** latch and keeper; designed for easy removal of screen panel; excellent cam-acting sealing characteristics.



Specify right or left hand

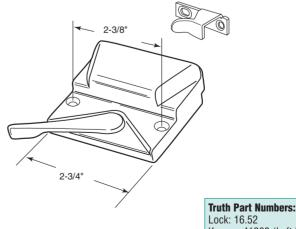
(Determined by the side hinge is on, when viewed from the *outside*.)

**TH-24152** (Bronze) **TH-24153** (White)

## **Sash Lock**

Contents: 1 lock; 1 keeper; 1 set of installation screws.

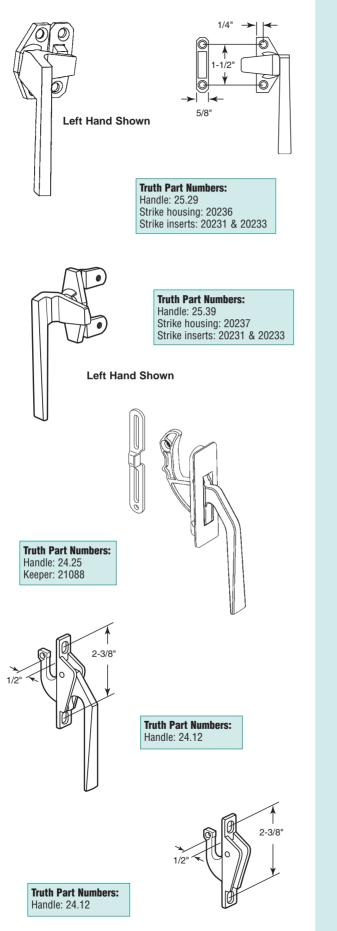
**Description: Baked enamel high pressure diecast zinc** case and handle; **painted steel** latch and keeper; designed for easy removal of screen panel; excellent cam-acting sealing characteristics.



Truth Part Numbers: Lock: 16.52 Keeper: 41268 (Left Hand) Keeper: 41269 (Right Hand)



## **Casement Hardware (Sash Locks)**



#### "Trimline" Cam Handle Lock

**Contents:** 1 lock; 1 strike housing; 2 strike inserts; 1 set of installation screws.

Finish	Handing	Part No.
Bronze	Left	TH-23057
Dark Bronze	Left	TH-24066
White	Left	TH-23059
Bronze	Right	TH-23058
Dark Bronze	Right	TH-24067
White	Right	TH-23060

**Description: Baked enamel high pressure diecast zinc** handle, base and strike housing; **black polyester** strike inserts (.218 and .344 high) accommodates various mounting applications; a 90° rotation of the handle locks or unlocks the sash.

# TH-24091 (Left)

TH-24092 (Right)

#### "Trimline" Cam Handle Lock (Chestnut)

**Contents:** 1 lock; 1 strike housing; 2 strike inserts; 1 set of installation screws.

**Description:** Baked enamel high pressure diecast zinc handle and base; a 90° rotation of the handle locks or unlocks the sash.

#### TH-23093 (Bronze) TH-23094 (White) TH-23100 (Coppertone)

#### **Locking Handle**

**Contents:** 1 handle; 1 keeper; 1 set of installation screws.

**Description:** Baked enamel high pressure diecast zinc locking handle assembly; painted steel keeper; face mounted style with threaded holes for rear mounting; new design enhances grip to frame and improves sealing against dust and air infiltration.

TH-24103 (Black) EP-20449 (Bronze) EP-20451 (White)

#### **Locking Handle**

**Contents:** 1 handle; 1 keeper; 1 set of installation screws.

**Description: Baked enamel high pressure diecast zinc** locking handle; used in dual lock windows with a tie bar.

# **EP-20450** (Bronze) **EP-20452** (White)

#### Locking Cam

**Contents:** 1 cam; 1 keeper; 1 set of installation screws.

**Description: Baked enamel high pressure diecast zinc** locking cam; used in dual lock windows with a tie bar.

## **Casement Locking Handle**

Contents: 1 lock; 1 set of installation screws.

Finish	Handing	Part No.
Bronze	Left	TH-24105
Coppertone	Left	TH-24107
Brass	Left	TH-24108
White	Left	TH-24106
Bronze	Right	TH-24109
Coppertone	Right	TH-24111
Brass	Right	TH-24112
White	Right	TH-24110

**Description:** Diecast body and lever; powder coated finish; used on multi-point locking systems; progressive locking system.

TH-24016 (Bronze) TH-24017 (Coppertone) TH-24015 (Brite White) TH-24014 (White)

## **Locking Handle**

**Contents:** 1 handle; 1 set of installation screws.

**Description: Diecast** body and lever; blind tap 10-24 mounting; multi-point actuator.

#### EP-22593 (Bagged)

## **Torsion Bar**

#### Contents: 1 bar.

**Description: Painted steel** torsion bar serves as additional stability to wide awning sash in open position; also assists in improving the seal at the corners on closing; use with lever and roto gear operators.

## EP-24081 (Bagged)

## **Casement Operator Track**

Contents: 1 track; 1 set of installation screws.

Description: Painted steel track; used with *Truth "Maxim"* dual arm operators.

5/8

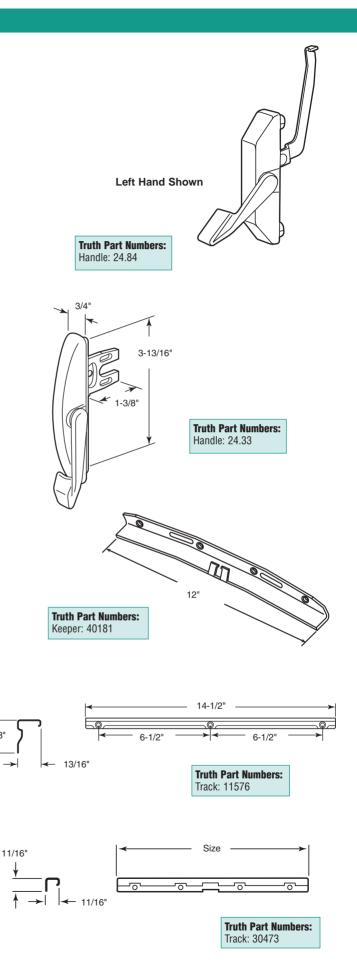
PRIME-LINE

**TH-22397** (11-3/8" Carded) **EP-22397** (11-3/8" Bagged) **EP-22374** (13-3/4" Bagged)

## **Casement Operator Track**

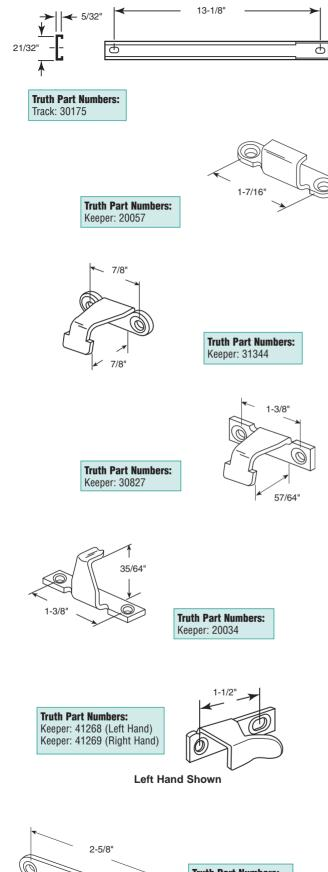
**Contents:** 1 track; 1 set of installation screws.

**Description:** Painted steel track; used with "Entrygard" dual arm operators (TH-23076 and TH-23077) as well as all surface mounted operators.



SLIDE-CO

**TH-16** 



# **Casement Hardware (Tracks & Keepers)**

#### **EP-22825** (Bagged)

#### **Casement Operator Track**

Contents: 1 track; 1 set of installation screws.

Description: Stainless steel track; use with single arm, face mounting, operators.

## EP-22322 (Bagged)

#### **Toggle Lock Keeper**

Contents: 1 keeper.

Description: Painted steel keeper; "E-gard" neutral color finish has excellent corrosive resistant properties; use with toggle locks (TH-23074 and TH-23075).

#### EP-22499 (Bagged)

#### Low Profile Lock Keeper

Contents: 1 keeper.

Description: Painted steel keeper; "E-gard" neutral color finish has excellent corrosive resistant properties; use with low profile sash locks (TH-23053 thru TH-23056).

#### EP-22453 (Bagged)

#### Sash Lock Keeper

Contents: 1 keeper.

Description: Painted steel keeper; "E-gard" neutral color finish has excellent corrosive resistant properties; use with sash locks (TH-23044 thru TH-23051).

#### EP-22319 (Bagged)

#### Sash Lock Keeper

Contents: 1 keeper.

Description: Painted steel keeper; "E-gard" neutral color finish has excellent corrosive resistant properties; use with sash locks (TH-23095 thru TH-23099).

#### TH-24155 (Left & Right Hand)

#### Sash Lock Keeper

Contents: 2 keepers.

Description: Painted steel keeper; "E-gard" neutral color finish has excellent corrosive resistant properties; use with sash locks (TH-24152 & TH-24153).

#### EP-22317 (Bagged)

#### Sash Hook

Contents: 1 hook.

Description: Painted steel keeper; "E-gard" neutral color finish has excellent corrosive resistant properties; use with lever and roto gear operators on awning windows.

Prime-Line (800) 255-3505 Slide-Co (800) 475-4332

**Truth Part Numbers:** 

Keeper: 20008

EP-22826 (Bagged)

#### **Locking Handle Keeper**

#### Contents: 1 hook.

**Description: Painted steel** keeper; "*E-gard*" neutral color finish has excellent corrosive resistant properties; use with casement locking handle (TH-23093 & TH-23094).

#### EP-23088 (Bagged)

#### **Concealed Casement Hinge**

Contents: 1 pair of hinges (1 left and 1 right).

**Description: Stainless steel** track with special "Corrosion Gard" plated **stee**I sash and support arms; **delrin** shoe glide provides self-cleaning action in the track for extended life; special stop feature on support arm prevents window from opening past 90°; flat bottom track reduces rocking.

Used with **TH-23076**, **TH-23077** and all surface or face mount operators.

## 4-Bar Hinges (Non-handed)

Contents: 1 hinge.

Dimension "A"	Truth No.	Bagged Part No.
8"	34.17	EP-21080
10"	34.18	EP-21083
12"	34.19	EP-21090
14"	34.20	EP-21094
16"	34.21	EP-21099
20"	34.23	EP-21105

**Description: Zinc plated steel** hinges with **yellow dichromate dip** for protection against corrosion; **standard duty** with stop **for awning and projected windows; sliding brass** shoe guide; generally used with "Dyad" (two link design) operators.

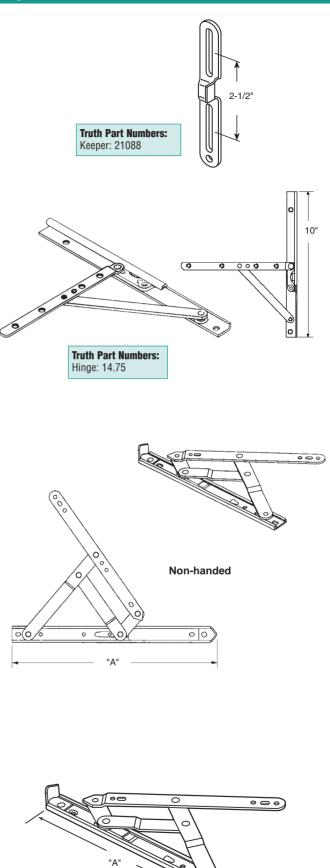
# **4-Bar Hinges** (Non-handed / Heavy duty - Stainless steel) 301 series

#### Contents: 1 hinge.

**TH-18** 

Dimension "A"	Truth No.	Bagged Part No.
10"	34.24	EP-24043
12"	34.25	EP-24044
14"	34.26	EP-24045
16"	34.27	EP-24046
18"	34.28	EP-24047
20"	34.29	EP-24048
24"	34.31	EP-24049

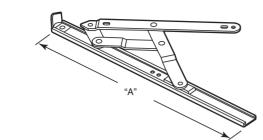
**Description:** Stainless steel heavy duty hinges; brass shoe; with stop; for commercial applications on sash weights up to 200 lbs.

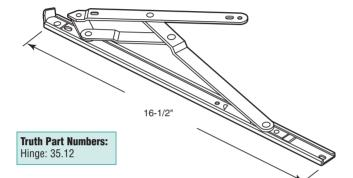


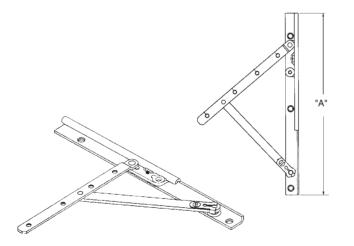


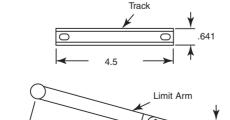


## **Casement Hardware (Hinges)**











Adjuster: 99.20

4-Bar Hinges (Non-handed / Standard duty - Stainless steel) Contents: 1 hinge.

Dimension "A"	Truth No.	Bagged Part No.
8"	34.10	EP-24060
10"	34.11	EP-24061
12"	34.12	EP-24062
14"	34.13	EP-24063
16"	34.14	EP-24064
20"	34.16	EP-24065

Description: Stainless steel standard duty hinges; brass shoe; with stop.

## EP-24050 (Bagged)

#### 4-Bar Egress Casement Hinge (Non-handed)

Contents: 1 hinge.

Description: Stainless steel heavy duty egress design; with stop; allows for 90° opening; for emergency exit codes.

#### **Awning Window Hinges**

Contents: 1 pair of hinges (1 left and 1 right).

Dimension	Truth	Sash	Sash	Bagged
"A"	No.	Height	Weight	Part No.
10"	13.13	14"	7 lbs.	EP-24042
14"	13.14	19"	20 lbs.	EP-23065
18"	13.15	26"	38 lbs.	EP-23066
22"	13.16	34"	50 lbs.	EP-23067
26"	13.17	42"	61 lbs.	EP-23068

**Description:** Steel track with heavy gauge steel support arms are plated with "Corrosion Gard" for protection; acetal shoe guide with stainless steel insert; these hinges balance a sash as it opens, for smooth effortless operation; detachable support arms allow aviable interface at the cash is the test the test. arms allow quick installation of the sash into the frame.

Used with awning window operators.

## EP-24074 (Bagged)

#### Limit Device & Friction Adjuster

Contents: 1 pair.

**Description: Steel** arm and base; **steel** track.

625

## Limit Device & Friction Adjuster (Standard duty)

Contents: 1 device.

Dimension "A"	Truth No.	Bagged Part No.
8"	37.35	EP-24051
10"	37.36	EP-24052
12"	37.37	EP-24053
14"	37.38	EP-24054

Description: Zinc plated steel; brass shoe; adjustable tension.

# Limit Device & Friction Adjuster (Heavy duty)

Contents: 1 device.

Dimension	Truth	Bagged
"A"	No.	Part No.
10"	37.41	EP-24068
12"	37.42	EP-24069
14"	37.43	EP-24070

Description: Zinc plated steel; brass shoe; adjustable tension.

## Limit Device & Friction Adjuster (With key release) Contents: 1 device.

Dimension "A"	Bar Length	Truth No.	Bagged Part No.
8"	8"	37.29	EP-24071
10"	8"	37.31	EP-24072
12"	6"	37.33	EP-24073
Key Release	Only	16002	EP-21552

Description: Zinc plated steel; brass shoe; adjustable tension.

## EP-24080

#### **Maxim Guide Shoe**

Contents: 4 shoes.

**Description: Black nylon** guide shoe used on "*Maxim*" style operators.

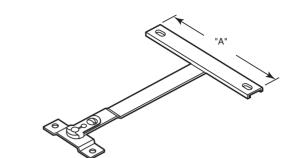
## EP-24090

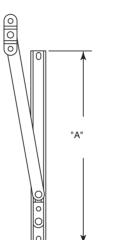
Maxim Operator Face Gasket (Self Adhesive)

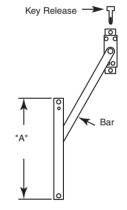
Contents: 4 gaskets.

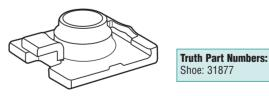
Description: Air seal gasket used on "Maxim" style operators.

PRIME-LINE

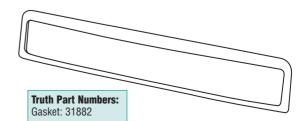








SLIDE-CO



# Truth Hardware (Index)

Part No.	Description	Page No.	Part No.	Description	Page No.
EP-20449 (Bronze)	Locking Handle	15	TH-22233 (Coppertone)	) "Entrygard" Operator Cove	r (Diecast)12
	Locking Cam			"Entrygard" Operator Cove	
	Locking Handle		TH-22243 (Bronze)	Folding Handle	11
	Locking Cam			)Folding Handle	
				Folding Handle	
				Folding Handle	
	4-Bar Hinges (Non-handed). 4-Bar Hinges (Non-handed).			Casement Operator ' Roto Gear Operat	
				)Roto Gear Operat	
				Roto Gear Operat	
	Key Release Only			Roto Gear Operat	
	Sash Hook			)Roto Gear Operat	
	Sash Lock Keeper			Roto Gear Operat	
EP-22322 (Bagged)				Single Arm Operator (Fac	
EP-223/4 (13-3/4 Bag EP 22207 (Paggad)	ged)Casement Operator Track Casement Operator Track	10		Single Arm Operator (Fac	
	Sash Lock Keeper			Single Arm Operator (Fac Single Arm Operator (Fac	
	Low Profile Lock Keeper			Single Arm Operator (Surfa	
EP-22825 (Bagged)	Casement Operator Track	17		Single Arm Operator (Surfa	
	Locking Handle Keeper		TH-23023	Single Arm Operator (Surfa	ace mount)8
	Awning Window Hinges			Single Arm Operator (Surfa	
EP-23066	Awning Window Hinges			Single Arm Operator (Surfa	
	Awning Window Hinges			Single Arm Operator (Surfa	
	Awning Window Hinges Concealed Casement Hinge.			Single Arm Operator (Surfa	
	Awning Window Hinges			Single Arm Operator (Surfa Single Arm Operator (Surfa	
				Single Arm Operator (Surfa	
				Single Arm Operator (Surfa	
				"Entrygard" Sash L	
	4-Bar Hinges (Non-handed).			) "Entrygard" Sash L	
	4-Bar Hinges (Non-handed).			"Entrygard" Sash L	
				"Entrygard" Sash L	
				e)"Entrygard" Sash L	
	4-Bar Egress Casement Hinge Limit Device & Friction Adjuste			Entrygard" Sash L Low Profile Sash Lock (No	
	Limit Device & Friction Adjuste			Low Profile Sash Lock (No	
EP-24053	Limit Device & Friction Adjuste	er 20		)Low Profile Sash Lock (No	
	Limit Device & Friction Adjuste			Low Profile Sash Lock (No	
	4-Bar Hinges (Non-handed - Stainles		TH-23057 (Bronze)	"Trimline" Cam Handle	e Lock15
	4-Bar Hinges (Non-handed - Stainles			"Trimline" Cam Handle	
	4-Bar Hinges (Non-handed - Stainles		TH-23059 (White)	"Trimline" Cam Handle	e Lock15
	4-Bar Hinges (Non-handed - Stainles			"Trimline" Cam Handle	
	4-Bar Hinges (Non-handed - Stainles 4-Bar Hinges (Non-handed - Stainles			Single Arm Operator (Surfa	
	Limit Device & Friction Adjuste			Single Arm Operator (Surfa Single Arm Operator (Surfa	
EP-24069	Limit Device & Friction Adjuste	er20			
	Limit Device & Friction Adjuste			Single Pull Lever Ope	
EP-24071	Limit Device & Friction Adjuste	e20		Single Pull Lever Ope	
EP-24072	Limit Device & Friction Adjuste	er20	TH-23071 (Gold)	Single Pull Lever Ope	erator1
EP-24073	Limit Device & Friction Adjuste	er20	TH-23072 (Gold)	Single Pull Lever Ope	erator1
EP-24074 (Bagged)	Limit Device & Friction Adjuste	er19	TH-23073 (Gold)	Roto Gear Operat	or2
	Maxim Guide Shoe Casement Operator Track		TH 22077 (Dight hand)	"Entrygard" Dual Arm C "Entrygard" Dual Arm C	perator
	Maxim Operator Face Gasket (Self Ac		TH-23078 (Left hand)	"Entrygard" Dual Alli C	erator 6
	Roto Gear Operator & Guide Bar (B			"Entrygard" Dyad Op	
	Guide Bar			"Entrygard II" Cam Lock (	
	Shoe Stud			"Entrygard II" Cam Lock (	
TH-21898 (Nickel plate	d)Operator Crank Handle	10		"Entrygard II" Cam Lock (W	
	"Entrygard" Operator Cover (Plas			"Entrygard II" Cam Lock (W	
	)"Entrygard" Operator Cover (Plas			"Trimline" Cam Lock (W	
	"Entrygard" Operator Cover (Plas			"Trimline" Cam Lock (W	
	"Entrygard" Operator Cover (Plas )"Entrygard" Operator Cover (Plas			"Trimline" Cam Lock (W "Trimline" Cam Lock (W	
	Operator Crank Handle			Dyad Operator (Reverse	
TH-21998 (Coppertone)	)Operator Crank Handle	10		Dyad Operator (Reverse	
	Operator Crank Handle			Dyad Operator (Reverse	
TH-22007 (White)	Operator Crank Handle	10	TH-23092	Dyad Operator (Reverse	mount)9
	Crank Handle		TH-23093 (Bronze)	Locking Handle	15
TH-22135 (Coppertone)	)Crank Handle	10		Locking Handle	
	Crank Handle			ft hand)Sash Lock	
	Crank Handle "Entrygard" Operator Cover (Diec			ght hand)Dual Pull Lever Ope	
111-22202 (DIUIIZE)	Linuyganu operator cover (Diec	ust)16	111-20097 (DIOIIZE)	Duai ruii Lever Ope	αισιλ

# **Truth Hardware (Index)**

1H 2008 (White Left hand)    Stah Lock.    1H      1H 2008 (White Left hand)    Stah Lock.    1H      1H 2008 (Corpertone)    Locking Handle.    16      1H 2008 (Corpertone)    Locking Handle.    16      1H 2008 (Corpertone)    Crant Handle & Cover.    11      1H 2008 (Corpertone)    The 2008 (Corpertone)    Sone Operator.    14      1H 2008 (Corpertone)    The 2008 (Corpertone)    Provid Sone Operator.    14      1H 2008 (Corpertone)    The 2008 (Corpertone)    Provid Sone Operator.    14      1H 2008 (Corpertone)    The 2008 (Corpertone)    Provid Sone Operator.    14      1H 2008 (Corpertone)    The 2008 (Corpertone)    Provid Sone Operator.    14      1H 2008 (Corpertone)    The 2008 (Corpertone)    The 2008 (Corpertone)    Provid Sone Operator.    14      1H 2008 (Corpertone)    The 2008 (Corpertone)    The 2008 (Corpertone)    The 2008 (Corpertone)	Part No.	Description	Page No.	Part No.	Description	Page No.
TH -2100 (Coppertone)						
TH-3400 (Borne)      Crank Hande & Cover      11        TH-3411 (Copertone)      Crank Hande & Cover      11        TH-3400 (Cale)      Crank Hande & Cover      11        TH-3400 (Cale)      Crank Hande & Cover      11        TH-3400 (Cale)      Lor Portio      4        TH-3400 (Cale)      Lor Portio      4        TH-3400 (Cale)      Terrypart' Sash Lock (Mandel)      11        TH-3401 (Coverance)      Sash Lock (Mandel)      11        TH-3401 (Coverance)      Sash Lock (Mandel)      11        TH-3411 (Supertone)      Sash Lock (Mandel)      11        TH-3413 (Cale)      Sash Lock (Mandel)      11        TH-3414 (Mandel)      Sash Lock (Mandel)      11        TH-3414 (Ma						
TH-24001 (Gopenton)    Crank Hands & Cover.    11      TH-24002 (Gold)    Crank Hands & Cover.    11      TH-24003 (Winke)    Crank Hands & Cover.    11      TH-24003 (Gold)    Crank Hands & Cover.    11      TH-24003 (Gold)    Crank Hands & Cover.    11      TH-24003 (Gold)    Prove Shee Operator.    4      TH-24003 (Gold)    Through Mark State Cover.    11      TH-24003 (Gold)    Prove Shee Operator.    4      TH-24008 (Gold)    Through Mark State Operator.    5      TH-24008 (Gold)    Dual Arm Maxim Operator.    5      TH-24018 (Goperator)    Dual Arm Maxim Operator.    5      TH-24013 (Goperator)    Dual Arm Maxim Operator.    5      TH-24013 (Goperator)    Dual Arm Maxim Operator.    7      TH-24013 (Goperator)    Dual Arm Maxim Operator.    7      TH-24013 (Goperator)    11    TH-24143 (Goperator)    4      TH-24013 (Goperator)    11    TH-24143 (Goperator)    11      TH-24013 (Goperator)    11    TH-24143 (Goperator)    11      TH-24143 (Goperator)    11    TH-24143 (Goperator)    11      TH	TH-23100 (Coppertone)	Crank Handle & Cove				
TH 2402 (Gold)      Crank Iandle & Cover      11        TH 24013 (Winte)      Prot Shoe Operator      4        TH 24013 (Bana)      Th 24111 (Bana)      Prot Shoe Operator      4        TH 24013 (Couper Inne)      Prot Shoe Operator      4      11        TH 24010 (Left)      Dual Arm Maxin Operator      5      11      12411 (Bana)      Prot Shoe Operator      4        TH 24010 (Left)      Dual Arm Maxin Operator      5      11      12411 (Bona)      Sole Operator      4        TH 24010 (Coperton)      Dual Arm Maxin Operator      7      11      12412 (Coperton)      Sole Operator      4        TH 24013 (Bona)      Locking Handle      16      11      12412 (Sole K Right Handl)      Sole Operator      4        TH 24013 (Bona)      Locking Handle      11      12413 (Bona)      Sole Operator      4        TH 24014 (Mine Left)      Locking Handle      11      12414 (Sona)      Sole Operator      <						0
TH-2403 (Wite)    Crank Bandle & Cover.    11      TH-2404 (Gold)    Low Fredingson (Sash Lack, model)    11      TH-2405 (Gold)    "Travingson" Sash Lock						
TH-2104 (Gold)						
TH-24066 (Gold)      — Torriggard' Sash Lock      14        TH-24076 (Gold)      — Front Sand      TH-24117 (White)      Proot Shoe Operator      4        TH-24086 (Edth hand)      — Torriggard' Data Am Queetor      5      TH-24118 (Goperton)      Proot Shoe Operator      4        TH-24016 (Edth)      — Data Am Maxim Operator      5      TH-24118 (Goperton)      Proot Shoe Operator      4        TH-24016 (Edth)      — Data Am Maxim Operator      5      TH-24135 (Unit & Comm)      Locking Hande      16        TH-24013 (Edth White)      — Locking Hande      16      TH-24135 (Unit & Comm)      Scissor Am Operator      17        TH-24017 (Unit & Vinite)      — Locking Hande      16      TH-24135 (Unit & Comm)      Scissor Am Operator      17        TH-24017 (Unite)      — Locking Hande      16      TH-24145 (Monze Lill)      Maxim Commit Ande      10        TH-24017 (Unite)      — Locking Hande      16      TH-24147 (Monze Lill)      Maxim Commit Ande      10        TH-24027 (Mine)      — Data Am Maxim Operator      7      TH-24175 (Monze Lill)      Maxim Commit Ande      10        TH-24028 (Edth)      — Data Am Maxim Operator      7	TH-24004 (Gold)	Low Profile Sash Lock (Non-	handed)13			
111 24080 [Left hand)futrygard' Du Arm Operator    5    111 24118 [Black)Prot Shoe Operator    4      112 4208 [Left hand)futrygard' Du Arm Maxin Operator    5    112 42118 (Edt)    Dual Arm Maxin Operator    5      112 4208 [Left hand)bat Gene Operator    4    112 42118 (Edt)    Dual Arm Maxin Operator    5      112 4208 [Left hand)						
TH:24000 (Right hand)	TH-24006 (Gold)	"Entrygard" Sash Loc	:k14			
TH-24101 (Left)    Dual Arm Maxim Operator    TH-24121 (Coppertone)    Pherotor    TH      TH-24121 (Left)    Dual Arm Maxim Operator    TH    TH    2412 (Coppertone)    Roto Cean Operator    3      TH-24121 (Left)    Dual Arm Maxim Operator    TH    TH    2413 (Coppertone)    Roto Cean Operator    3      TH-24121 (Coppertone)    Locking Handle    16    TH    2413 (Whic)    Sash Lock    14      TH    2413 (Whic)    Sash Lock    14    17    1413 (Whic)    Sash Lock    14      TH    2413 (Whic)    Locking Handle    16    TH    174 (2418 (Whic)    Sash Lock    14      TH    2418 (Whic)    Locking Handle    16    TH    174 (2418 (Whic)    Sash Lock    14      TH    1418 (Maxim)    Dyad Operator    TH    174 (2418 (Whic)    Locking Handle    17    TH    174 (2418 (Rouze)    Locking Handle    17    TH    174 (2428 (Rouze)    Locking Handle    17    174 (2428 (Rouze)    Locking Handle    17    TH (2418 (Rouze)    Locking Handle    17    174 (2428 (Rouze)    Locking Handle    17    114 (2418 (Rouze) </td <td></td> <td></td> <td></td> <td></td> <td></td> <td></td>						
TH:2411 (Left)    Dual Arm Maxim Operator    TH:2412 (Copperture)    Sach Lock Ac    14      TH:2413 (Left)    Dual Arm Maxim Operator    TH:2415 (White)    Sach Lock Ac    14      TH:2413 (Left)    Dual Arm Maxim Operator    TH:2415 (White)    Sach Lock Acc    14      TH:2413 (Left)    Davis Maxim Operator    TH:2415 (White)    Sach Lock Acc    14      TH:2413 (Left)    Davis Maxim Operator    TH:2416 (Score Arm Operator    17      TH:2419 (Bronze - Left)    Davis Operator    TH:2416 (Score - Ke)    14      TH:2419 (Bronze - Left)    Davis Operator    TH:2416 (Score - Ke)    14      TH:2419 (Bronze - Left)    Davis Operator    TH:2416 (Score - Ke)    16      TH:2412 (White)    Davis Operator    TH:2417 (Bronze - KE)    17    <						
TI1 24012 (Lcl)    Dual Arm Maxim Operator    TI1 24123 (Brinze)    Sash Lock.    14      TI1 24112 (Cream)    Locking Handle.    TI1 24115 (Brinze)    Sash Lock.    14      TI1 24115 (Brinze)    Locking Handle.    TI1 24115 (Brinze)    Sash Lock.    14      TI1 24115 (Brinze)    Locking Handle.    TI1 24115 (Brinze)    TI1 24115 (Brinze)    Sash Lock.    14      TI1 24112 (Brinze)    Locking Handle.    TI1 24115 (Brinze)    TI1 24115 (Brinze)    Scissor Arm Operator    17      TI1 24122 (White)    Locking Handle.    TI1 24116 (Brinze)    Scissor Arm Operator    17    TI1 24123 (Brinze)    Decision Family Decision						
TH-2013 (lcft)						
1H-2016 (Brite White)						
TH-2016 (Bronze)    Locking Handle    16      TH-2017 (Copertone)    Locking Handle    16      TH-2018 (Bronze - Left hand)    Dyad Operator    7      TH-2018 (Bronze - Left hand)    Dyad Operator    7      TH-2019 (Bronze - Left hand)    Dyad Operator    7      TH-2019 (Bronze - Left hand)    Dyad Operator    7      TH-2012 (Bronze - Left hand)    Dyad Operator (Burlace mount)    7      TH-2012 (Bronze - Left hand)    Deparator (Burlace mount)    7      TH-2012 (Bronze)    Maxin Crant Handle    17    71      TH-2012 (Bronze)    Maxin Crant Handle    17    71    71    71      TH-2012 (Bronze)    Maxin Crant Handle    17    71						
1H:24101 (Copertone)    Locking Handle    6      1H:241018 (Brouze - Left hand)    Dyad Operator    7      7    TH:24104 (Brouze - Eight hand)    Dyad Operator    7      7    TH:24104 (Brouze - Eight hand)    Dyad Operator    7      7    TH:24104 (Brouze - Eight hand)    Dyad Operator    7      7    TH:24126 (Brouze - Eight hand)    Dyad Operator (Surface mount)    .7      7    TH:24127 (Brouze - Eight hand)    Dual Arm Maxim Operator    5    7      7    TH:24126 (Brouze - Eight hand)    Dual Arm Maxim Operator    5    7    7      7    TH:24126 (Brouze - Lift hand)    Dual Arm Maxim Operator    5    7						
$ \begin{array}{c} \text{TH} 24018 (\operatorname{Broize} - \operatorname{Iefh} \operatorname{hand}) \\ \text{Dyad} Operator & T \\ \text{TH} 24019 (\operatorname{Broize} - \operatorname{Iefh} \operatorname{hand}) \\ \text{Dyad} Operator & T \\ \text{TH} 24126 (\operatorname{Broize} - \operatorname{LH}) \\ \text{Dyad} Operator (\operatorname{Surface} \operatorname{mount}) \\ \text{TH} 24126 (\operatorname{Broize} - \operatorname{LH}) \\ \text{Dyad} Operator (\operatorname{Surface} \operatorname{mount}) \\ \text{TH} 24122 (\operatorname{Right}) \\ \text{Dual} Am Maxin Operator \\ \text{TH} 24125 (\operatorname{Broize} - \operatorname{LH}) \\ \text{Dyad} Operator (\operatorname{Surface} \operatorname{mount}) \\ \text{TH} 24124 (\operatorname{Right}) \\ \text{Dual} Am Maxin Operator \\ \text{TH} 24125 (\operatorname{Broize} - \operatorname{LH}) \\ \text{Dyad} Operator (\operatorname{Surface} \operatorname{mount}) \\ \text{TH} 24126 (\operatorname{Right}) \\ \text{Dual} Am Maxin Operator \\ \text{TH} 24126 (\operatorname{Right}) \\ \text{Dual} Am Maxin Operator \\ \text{TH} 24128 (\operatorname{Broize} - \operatorname{LH}) \\ \text{Dyad} Operator (\operatorname{Surface} \operatorname{mount}) \\ \text{TH} 24128 (\operatorname{Right}) \\ \text{Dual} Am Maxin Operator \\ \text{TH} 24128 (\operatorname{Broize} - \operatorname{LH}) \\ \text{Dyad} Operator (\operatorname{Surface} \operatorname{mount}) \\ \text{TH} 24128 (\operatorname{Right}) \\ \text{Dual} Am Maxin Operator \\ \text{TH} 24128 (\operatorname{Right}) \\ \text{Dual} Am Maxin Operator \\ \text{TH} 24128 (\operatorname{Broize}) \\ \text{Maxin Crank Handle \\ 111 24128 (\operatorname{Right}) \\ \text{TH} 24128 (\operatorname{Right}) \\ \text{TH} 24128 (\operatorname{Right}) \\ \text{TH} 24128 (\operatorname{Right}) \\ \text{Maxin Crank Handle \\ 111 24128 (\operatorname{Right}) \\ \text{TH} 24128 ($						
TH-24019 (Bronze - Bight hand)    Dyad Operator    T      TH-24020 (While - Lifth hand)    Dyad Operator    T      TH-24127 (Brotze - Lift)    Dyad Operator (Surface mount)    .7      TH-24202 (Right)    Dual Arm Maxim Operator    T    TH-24176 (White - Lift)    Dyad Operator (Surface mount)    .7      TH-24202 (Right)    Dual Arm Maxim Operator    T    TH-24176 (White - Lift)    Dyad Operator (Surface mount)    .7      TH-24222 (Right)    Dual Arm Maxim Operator    T    TH-24176 (White - Lift)    Dyad Operator (Surface mount)    .7      TH-24022 (Right)    Dual Arm Maxim Operator    T    TH-24182    Single Arm Operator (Surface mount)    .8      TH-24022 (Right White)    Maxim Crank Handle    0    T    TH-24182    Single Arm Operator (Surface mount)    .8      TH-24023 (Right hand)    Tetrygard' Dual Arm Operator    T    TH-24182    Single Arm Operator (Surface mount)    .8      TH-24023 (Right hand)    Tetrygard' Dual Arm Operator    T    TH-24182    Single Arm Operator (Surface mount)    .8      TH-24030 (Right hand)    Tetrygard' Dual Arm Operator    T    TH-24186    Single Arm Operator (Surface mount)    .8      <						
$\begin{split} & \text{TH} 2402 (White - Left) = Dayad Operator (Surface mount) =7 \\ & \text{TH} 24202 (Rght) = Datal Arm Maxim Operator7 \\ & \text{TH} 24202 (Rght) = Datal Arm Maxim Operator7 \\ & \text{TH} 24202 (Rght) = Datal Arm Maxim Operator7 \\ & \text{TH} 24202 (Rght) = Datal Arm Maxim Operator7 \\ & \text{TH} 24202 (Rght) = Datal Arm Maxim Operator7 \\ & \text{TH} 24202 (Rght) = Datal Arm Maxim Operator7 \\ & \text{TH} 24202 (Rght) = Datal Arm Maxim Operator7 \\ & \text{TH} 24202 (Rght) = Datal Arm Maxim Operator7 \\ & \text{TH} 24202 (Rght) = Datal Arm Maxim Operator7 \\ & \text{TH} 24202 (Rght) = Datal Arm Maxim Operator7 \\ & \text{TH} 24202 (Rght) = Datal Arm Maxim Operator7 \\ & \text{TH} 24202 (Rght) = Datal Arm Maxim Operator7 \\ & \text{TH} 24202 (Rght) = Datal Arm Maxim Operator7 \\ & \text{TH} 24202 (Rght) = Datal Arm Maxim Operator7 \\ & \text{TH} 24202 (Rght) = Datal Arm Maxim Operator7 \\ & \text{TH} 24202 (Rght) = Datal Arm Maxim Operator7 \\ & \text{TH} 24202 (Rght) = Datal Arm Maxim Operator7 \\ & \text{TH} 24202 (Rght) = Datal Arm Maxim Operator7 \\ & \text{TH} 24202 (Rght) = Datal Arm Maxim Crank Handle0 \\ & \text{TH} 24203 (Left hand)7 \\ & \text{TH} 24202 (Rght) = Datal Arm Maxim Operator5 \\ & \text{TH} 241885 \\ & \text{Single Arm Operator (Straface mount) =8 \\ & \text{TH} 24203 (Left hand)7 \\ & \text{Th} 24202 (Left hand)7 \\ & \text{Th} 24203 (Left hand)7 \\ & \text{Th} 24204 (Rght)7 \\ & \text{Th} 24204 (Rght) \\ & \text{Th} 24205 (Rght)7 \\ & \text{Th} 24204 (Rght) \\ & \text{Th} 24204 (Rght) \\ & \text{Th} 24204 (Rgh$	TH-24010 (Bronze - Rig	ht hand) Dvad Operator				
111-2412    (White - Bight hand)    Dijad Operator    7      112-2412    (Wight)    Dual Arm Maxim Operator    5      112-2412    (Wight)    Maxim Crank Handle    0      112-2402    (Operator)    Maxim Crank Handle    0      112-2403    (Kight)    Maxim Crank Handle    0      112-2403    (Kight)    Maxim Crank Handle    0      112-2403    Coppertone    Maxim Crank Handle    0      112-2403    Coppertone    Maxim Crank Handle    0      112-2403    Cippertone    Maxim Crank Handle    0      112-2403    Cippertone    Maxim Crank Handle    0      112-2403    Kight handl    Thrtygat    Operator    Single Arm Operator						
$\begin{array}{llllllllllllllllllllllllllllllllllll$	TH-24021 (White - Righ	t hand)Dvad Operator				
$\begin{array}{llllllllllllllllllllllllllllllllllll$						
$\begin{aligned} TH 24428 \ (Bight) & Dual Arm Maxim Operator & 5 \\ TH 24428 \ (Bight) & Maxim Crank Handle & 10 \\ TH 24426 \ (White) & Maxim Crank Handle & 10 \\ TH 24428 \ (Bronze) & Maxim Crank Handle & 10 \\ TH 24428 \ (Bronze) & Maxim Crank Handle & 10 \\ TH 24428 \ (Bronze) & Maxim Crank Handle & 10 \\ TH 24428 \ (Bronze) & Maxim Crank Handle & 10 \\ TH 24428 \ (Bronze) & Maxim Crank Handle & 10 \\ TH 24428 \ (Bronze) & Maxim Crank Handle & 10 \\ TH 24428 \ (Bronze) & Maxim Crank Handle & 10 \\ TH 24428 \ (Bronze) & Maxim Crank Handle & 10 \\ TH 24430 \ (Left hand) & "Entrygard" Dual Arm Operator 5 \\ TH 24438 \ (Sigle hand) & "Entrygard" Dual Arm Operator 5 \\ TH 24438 \ (Sigle hand) & "Entrygard" Dual Arm Operator 5 \\ TH 24439 \ (Caly) & Crank Handle & Cover & 11 \\ TH 24403 \ (Caly) & Crank Handle & Cover & 11 \\ TH 24403 \ (Caly) & Crank Handle & Cover & 11 \\ TH 24403 \ (Caly) & Crank Handle & Cover & 11 \\ TH 24403 \ (Caly) & Crank Handle & Cover & 11 \\ TH 24403 \ (Caly) & Maxim Crank Handle & Cover & 11 \\ TH 24403 \ (Caly) & Maxim Crank Handle & Cover & 11 \\ TH 24403 \ (Caly) & Maxim Crank Handle & Cover & 11 \\ TH 24403 \ (Caly) & Maxim Crank Handle & Cover & 11 \\ TH 24403 \ (Caly) & Maxim Crank Handle & Cover & 11 \\ TH 24403 \ (Caly) & Maxim Crank Handle & Cover & 11 \\ TH 24404 \ (Caly) & Maxim Crank Handle & Cover & 11 \\ TH 24405 \ (Caly) & Crank Handle & Cover & 11 \\ TH 24405 \ (Caly) & Maxim Crank Handle & Cover & 11 \\ TH 24405 \ (Caly) & Maxim Crank Handle & Cover & 11 \\ TH 24406 \ (Caly) & Crank Handle & Cover & 11 \\ TH 24407 \ (Mhite) & Maxim Crank Handle & Cover & 11 \\ TH 24408 \ (Bronze) & Thrygard' Operator (Surface mount) & 8 \\ TH 24420 \ (Caly) & Crank Handle & Cover & 11 \\ TH 24408 \ (Caly) & Crank Handle & Cover & 11 \\ TH 24408 \ (Caly) & Crank Handle & Cover & 11 \\ TH 24407 \ (White) & Roto C Car Operator & 11 \\ TH 24408 \ (Mite) & Casement Kob Handle & Cover & 11 \\ TH 24408 \ (Maxim Dyad Operator (Casemat Handle & Cover & 11 \\ TH 24408 \ (Caly) & Crank Handle & Cover & 11 \\ TH 24408 \ (Caly) & Crank Handle & C$						
TH 24026 (White)    Maxim Crank Handle    ITH 24184    Single Arm Operator (Surface mount)    8      TH 24028 (Bronze)    Maxim Crank Handle    ITH 24185    Single Arm Operator (Surface mount)    8      TH 24028 (Bronze)    Maxim Crank Handle    ITH 24188    Single Arm Operator (Surface mount)    8      TH 24030 (Left hand)    "Entrygard" Dual Arm Operator    5    TH 24188    Single Arm Operator (Surface mount)    8      TH 24032 (Left hand)    "Entrygard" Dual Arm Operator    5    TH 24188    Single Arm Operator (Surface mount)    8      TH 24032 (Left hand)    "Entrygard" Dual Arm Operator    5    TH 24189    Single Arm Operator (Surface mount)    8      TH 24034 (Clay)    Crank Handle & Cover    11    TH 24195    Single Arm Operator (Surface mount)    8      TH 24036 (Clay)    Folding Handle    11    TH 24195    Single Arm Operator (Surface mount)    8      TH 24037 (Slage Arm Operator (Surface mount)    8    TH 24198    Single Arm Operator (Surface mount)    8      TH 24038    Single Arm Operator (Surface mount)    8    TH 24195    Single Arm Operator (Surface mount)    8      TH 24039    Single Arm Operator (Surface mount)	TH-24024 (Right)	Dual Arm Maxim Opera	ator5	TH-24182.	Single Arm Operato	or (Surface mount)8
$\begin{array}{c} \text{TH} 24027 (Brite White) \\ \text{TH} 24027 (Brite White) \\ \text{TH} 24027 (Brite White) \\ \text{Maxim Crank Handle} \\ \text{O} \\ \text{TH} 24028 (Coppertone) \\ \text{Maxim Crank Handle} \\ \text{O} \\ \text{TH} 24038 (Cal hand) \\ \text{Th} 24032 (Left hand) \\ \text{Th} 24031 (Right hand) \\ \text{Th} 24032 (Left hand) \\ \text{Th} 24034 (Cal y) \\ \text{Th} 24038 (Cal y) \\ \text{Crank Handle & Cover \\ \text{Th} 24038 (Cal y) \\ \text{Th} 24040 (Cal $						
$\begin{array}{c c c c c c c c c c c c c c c c c c c $						
$\begin{aligned} & \text{TH} 24029 \ (Coppertone) & Maxim Crank Handle & 10 \\ \text{TH} 24030 \ (Right hand) & Entrygard Dual Arm Operator 5 \\ \text{TH} 24031 \ (Right hand) & Entrygard Dual Arm Operator 5 \\ \text{TH} 24032 \ (Right hand) & Entrygard Dual Arm Operator 5 \\ \text{TH} 24032 \ (Right hand) & Entrygard Dual Arm Operator 5 \\ \text{TH} 24033 \ (Right hand) & Tentygard Dual Arm Operator 5 \\ \text{TH} 24034 \ (Ciay) & Crank Handle & Cover 11 \\ \text{TH} 24034 \ (Ciay) & Crank Handle & Cover 11 \\ \text{TH} 24037 \ (Ciay) & Crank Handle & Cover 11 \\ \text{TH} 24038 \ (Ciay) & Crank Handle & Cover 11 \\ \text{TH} 24038 \ (Ciay) & Crank Handle & Cover 11 \\ \text{TH} 24038 \ (Ciay) & Crank Handle & Cover 11 \\ \text{TH} 24038 \ (Ciay) & Crank Handle & Cover 11 \\ \text{TH} 24038 \ (Ciay) & Crank Handle & Cover 11 \\ \text{TH} 24038 \ (Ciay) & Crank Handle & Cover 11 \\ \text{TH} 24038 \ (Ciay) & Crank Handle & Cover 11 \\ \text{TH} 24038 \ (Ciay) & Crank Handle & Cover 11 \\ \text{TH} 24038 \ (Ciay) & Crank Handle & Cover 18 \\ \text{TH} 24039 \ (Ciay) & Crank Handle & Cover 11 \\ \text{TH} 24039 \ (Ciay) & Crank Handle & Cover 11 \\ \text{TH} 24040 \ (Ciay) & Crank Handle & Cover 11 \\ \text{TH} 24040 \ (Ciay) & Crank Handle & Cover 11 \\ \text{TH} 24040 \ (Ciay) & Crank Handle & Cover 11 \\ \text{TH} 24040 \ (Ciay) & Crank Handle & Cover 11 \\ \text{TH} 24020 \ (Ciay) & Crank Handle & Cover 11 \\ \text{TH} 24202 \ (Ciay) & Crank Handle & Cover 11 \\ \text{TH} 24205 \ (Ciay) & Crank Handle & Cover 11 \\ \text{TH} 24206 \ (Ciay) & Crank Handle & Cover 11 \\ \text{TH} 24207 \ (Ciay) & Crank Handle & Cover 11 \\ \text{TH} 24208 \ (Ciay) & Crank Handle & Cover 11 \\ \text{TH} 24208 \ (Ciay) & Crank Handle & Cover 11 \\ \text{TH} 24208 \ (Ciay) & Crank Handle & Cover 11 \\ \text{TH} 24208 \ (Ciay) & Crank Handle & Cover 11 \\ \text{TH} 24208 \ (Ciay) & Crank Handle & Cover 11 \\ \text{TH} 24208 \ (Ciay) & Crank Handle & Cover 11 \\ \text{TH} 24208 \ (Ciay) & Crank Handle & Cover 11 \\ \text{TH} 24208 \ (Ciay) & Crank Handle & Cover 11 \\ \text{TH} 24208 \ (Ci$	TH-24027 (Brite White)	Maxim Crank Handle	e10			
TH-24030 (Left hand)    "Entrygard" Dual Arm Operator    5      TH-24031 (Right hand)    "Entrygard" Dual Arm Operator    5      TH-24032 (Left hand)    "Entrygard" Dual Arm Operator    5      TH-24033 (Right hand)    "Entrygard" Dual Arm Operator    5      TH-24033 (Right hand)    "Entrygard" Dual Arm Operator    5      TH-24034 (Left hand)    "Entrygard" Dual Arm Operator    5      TH-24035 (Lay)    Crank Handle & Cover    11      TH-24036 (Clay)    Crank Handle    10    TH-24193 (Single Arm Operator (Surface mount)    8      TH-24037 (Single Arm Operator (Surface mount)    8    TH-24198    Single Arm Operator (Surface mount)    8      TH-24038 (Clay)    "Entrygard" Dual Arm Operator (Surface mount)    8    TH-24198    Single Arm Operator (Surface mount)    8      TH-24039 (Wite)    Maxim Crank Handle    10    TH-24198    Single Arm Operator (Surface mount)    8      TH-24039 (Wite)    Crank Handle & Cover    11    TH-2403    Single Arm Operator (Surface mount)    8      TH-24039 (Wite)    Clay)    Crank Handle & Cover    11    TH-2403    Single Arm Operator (Surface mount)    8      TH-24030 (Solg Arm						
TH-24031 (Right hand)    "Entrygard" Dual Arm Operator    5      TH-24032 (Right hand)    "Entrygard" Dual Arm Operator    5      TH-24033 (Right hand)    "Entrygard" Dual Arm Operator    5      TH-24032 (Clay)   Crank Handle & Cover    11      TH-24033 (Clay)   Crank Handle & Cover    11      TH-24035 (Clay)   Crank Handle    10      TH-24036 (Clay)   Crank Handle    10      TH-24038 (Slay)   Crank Handle    10      TH-24039 (Slay)   Crank Handle    11      TH-24039 (Slay)   Crank Handle    11      TH-24030 (Slay)   Crank Handle    11      TH-24031 (Clay)						
TH-24032 (Left hand)    "Thrtygard" Dual Arm Operator    5      TH-24033 (Right hand)    "Carny Handle & Cover    11      TH-24033 (Clay)    Crank Handle & Cover    11      TH-24033 (Clay)    Folding Handle    11      TH-24034 (Clay)    Crank Handle & Cover    11      TH-24035 (Clay)    Folding Handle    10      TH-24037 (Slay)    Single Arm Operator (Surface mount)    8      TH-24038 (Clay)    Single Arm Operator (Surface mount)    8      TH-24039 (Mile)    Single Arm Operator (Surface mount)    8      TH-24039 (Mile)    Single Arm Operator (Surface mount)    8      TH-24041 (Clay)    Maxim Crank Handle    10    TH-24198    Single Arm Operator (Surface mount)    8      TH-24038 (Clay)    Thrtygard" Deprator (Surface mount)    8    TH-24200    Single Arm Operator (Surface mount)    8      TH-24039 (White)    Roto Gear Operator    TH-24198    Single Arm Operator (Surface mount)    8      TH-24030 (Slay)    Crank Handle & Cover    11    TH-24203    Single Arm Operator (Surface mount)    8      TH-24030 (White)    Roto Gear Operator    11    TH-24200    Single Arm Operator (Surfa						
TH-24033 (Right hand)    "Entrygard" Dual Arm Operator    5      TH-24034 (Clay)    Crank Handle & Cover    11      TH-24035 (Clay)    Folding Handle    11      TH-24036 (Clay)    Crank Handle    10      TH-24037 (Slag)    Single Arm Operator (Surface mount)    8      TH-24038 (Slag)    Single Arm Operator (Surface mount)    8      TH-24039 (Clay)    Single Arm Operator (Surface mount)    8      TH-24038 (Slag)    Single Arm Operator (Surface mount)    8      TH-24039 (Slag)    Single Arm Operator (Surface mount)    8      TH-24040 (Clay)    Maxin Crank Handle    10    TH-24195      TH-24041 (Clay)    Maxin Crank Handle    10    TH-24197    Single Arm Operator (Surface mount)    8      TH-24040 (Clay)    Maxin Crank Handle & Cover    11    TH-24199    Single Arm Operator (Surface mount)    8      TH-24040 (Clay)    Maxin Crank Handle & Cover    11    TH-24203    Single Arm Operator (Surface mount)    8      TH-24040 (Clay)    Crank Handle & Cover    11    TH-24203    Single Arm Operator (Surface mount)    8      TH-24051 (Clay)    Crank Handle & Cover    11    TH-2						
$ \begin{array}{c} \mbox{TH} -24035 (Clay) & folding Handle 11 \\ \mbox{TH} -24035 (Clay) & Crank Handle 10 \\ \mbox{TH} -24036 (Clay) & Crank Handle 10 \\ \mbox{TH} -24038 (Clay) & Crank Handle 10 \\ \mbox{TH} -24038 & Single Arm Operator (Surface mount) & 8 \\ \mbox{TH} -24038 & Single Arm Operator (Surface mount) & 8 \\ \mbox{TH} -24038 & Single Arm Operator (Surface mount) & 8 \\ \mbox{TH} -24039 & Single Arm Operator (Surface mount) & 8 \\ \mbox{TH} -24040 & Single Arm Operator (Surface mount) & 8 \\ \mbox{TH} -24040 & Single Arm Operator (Surface mount) & 8 \\ \mbox{TH} -24040 & Single Arm Operator (Surface mount) & 8 \\ \mbox{TH} -24040 & Single Arm Operator (Surface mount) & 8 \\ \mbox{TH} -2405 (Clay) & Tentrygard' Operator (Cver (Plastic) 12 \\ \mbox{TH} -2405 (Clay) & Tentrygard' Operator (Cver (Plastic) 12 \\ \mbox{TH} -2405 (Sold) & Crank Handle & Cover 11 \\ \mbox{TH} -24205 (Sold) & Crank Handle & Cover 11 \\ \mbox{TH} -24206 & Dyad Operator (Surface mount) 8 \\ \mbox{TH} -2405 (Sold) & Crank Handle Lock 15 \\ \mbox{TH} -24206 (Dark Bronze) & Trimline' Cam Handle Lock 15 \\ \mbox{TH} -24207 (White) & Solge Pull Lever Operator 11 \\ \mbox{TH} -24207 (White) & Solge Pull Lever Operator 11 \\ \mbox{TH} -24207 (White) & Solge Pull Lever Operator 11 \\ \mbox{TH} -24217 (Bronze - Left Hand) & Maxim Dyad Operator (Reverse mount) 9 \\ \mbox{TH} -2408 (White ) & Crank Handle & Cover 11 \\ \mbox{TH} -2408 (White ) & Crank Handle & Cover 11 \\ \mbox{TH} -24208 (Bronze) & Crank Handle & Cover 11 \\ \mbox{TH} -2408 (White ) & Crank Handle & Cover 11 \\ \mbox{TH} -2408 (White ) & Crank Handle & Cover 11 \\ \mbox{TH} -2408 (Ronze) & Crank Handle & Cover 11 \\ \mbox{TH} -2408 (Ronze) & Crank Handle & Cover 11 \\ \mbox{TH} -2408 (Ronze) & Crank Handle & Cover 11 \\ \mbox{TH} -2408 (Ronze) & Crank Handle & Cover 11 \\ \mbox{TH} -2409 (R$	TH-24033 (Right hand)	"Entrygard" Dual Arm Op	erato5	TH-24191.	Single Arm Operato	or (Surface mount)8
$\begin{tabular}{ c c c c c c c c c c c c c c c c c c c$						
TH-24037.Single Arm Operator (Surface mount)8TH-24137.Single Arm Operator (Surface mount)8TH-24038.Single Arm Operator (Surface mount)8TH-24198.Single Arm Operator (Surface mount)8TH-24040.Single Arm Operator (Surface mount)8TH-24198.Single Arm Operator (Surface mount)8TH-24040.Single Arm Operator (Surface mount)8TH-24199.Single Arm Operator (Surface mount)8TH-24045.Clay).Maxim Crank Handle10TH-24201.Single Arm Operator (Surface mount)8TH-24055.Clay).Crank Handle & Cover12TH-24202.Single Arm Operator (Surface mount)8TH-24055.Clay).Crank Handle & Cover11TH-24202.Single Arm Operator (Surface mount)8TH-24055.Clay).Crank Handle & Cover11TH-24202.Single Arm Operator (Surface mount)9TH-24055.White).Roto Gear Operator3TH-24202.Single Arm Operator (Surface mount)9TH-24056.White).Roto Gear Operator3TH-24208.Dyad Operator (Reverse mount)9TH-24057.WhiteSingle Pull Lever Operator1TH-24209.Dyad Operator (Reverse mount)9TH-24077.WhiteSingle Pull Lever Operator1TH-24211.Dyad Operator (Reverse mount)9TH-24077.WhiteSingle Pull Lever Operator1TH-24212.Dyad Operator (Reverse mount)9TH-24077.WhiteSingle Pull Lever						
$ \begin{array}{c} \mathrm{TH}{24038}, \qquad \qquad$						
$ \begin{array}{c} \mbox{TH} - 24039. \label{eq:TH} TH - 24039. \label{eq:TH} TH - 24040. \label{eq:TH} Single Arm Operator (Surface mount) & 8 \\ \mbox{TH} - 24041 (Clay) & Maxim Crank Handle & 10 \\ \mbox{TH} - 24055 (Clay) & "Entrygard' Operator (Sver (Pastic) 12 \\ \mbox{TH} - 24055 (Clay) & "Entrygard' Operator Cover (Plastic) 12 \\ \mbox{TH} - 24055 (Clay) & Crank Handle & Cover & 11 \\ \mbox{TH} - 24056 (Cold) & Crank Handle & Cover & 11 \\ \mbox{TH} - 24057 (Clay) & Crank Handle & Cover & 11 \\ \mbox{TH} - 24058 (Bronze) & Roto Gear Operator & 3 \\ \mbox{TH} - 24058 (Bronze) & Roto Gear Operator & 3 \\ \mbox{TH} - 24066 (Oark Bronze) & "Trimline" Cam Handle Lock & 15 \\ \mbox{TH} - 24066 (Oark Bronze) & "Trimline" Cam Handle Lock & 15 \\ \mbox{TH} - 24076 (Clay) & Operator Crank Handle & 10 \\ \mbox{TH} - 24076 (Clay) & Operator Crank Handle & 10 \\ \mbox{TH} - 24076 (Clay) & Operator Crank Handle & 10 \\ \mbox{TH} - 24076 (White) & Single Pull Lever Operator & 1 \\ \mbox{TH} - 24076 (White) & Single Pull Lever Operator & 11 \\ \mbox{TH} - 24076 (White) & Single Pull Lever Operator & 10 \\ \mbox{TH} - 24078 (White - Right hand) & Maxim Dyad Operator & 1 \\ \mbox{TH} - 24078 (White - Right hand) & Maxim Dyad Operator & 1 \\ \mbox{TH} - 24088 (White - Right hand) & Maxim Dyad Operator & 1 \\ \mbox{TH} - 24088 (White - Right hand) & Maxim Dyad Operator & 1 \\ \mbox{TH} - 24088 (White - Right hand) & Maxim Dyad Operator & 1 \\ \mbox{TH} - 24088 (White - Right hand) & Maxim Dyad Operator & 1 \\ \mbox{TH} - 24098 (Bronze) & Crank Handle & Cover & 11 \\ \mbox{TH} - 24098 (Bronze) & Crank Handle & Cover & 11 \\ \mbox{TH} - 24098 (Bronze) & Crank Handle & Cover & 11 \\ \mbox{TH} - 24088 (White) & Crank Handle & Cover & 11 \\ \mbox{TH} - 24088 (White) & Crank Handle & Cover & 11 \\ \mbox{TH} - 24088 (Bronze) & Crank Handle & Cover & 11 \\ \mbox{TH} - 24098 (Bronze) & Crank Handle & Cover & 11 \\ \mbox{TH} - 24098 (Bronze) & Crank Handle & Cover & 11 \\ \mbox{TH} - 24098 (Bronze) & Crank Handle & Cover & 11 \\ \mbox{TH} - 24098 (Bronze) & Crank Handle & Co$						
$\begin{array}{c c c c c c c c c c c c c c c c c c c $				TH-24198.	Single Arm Operato	or (Surface mount) 8
$\begin{array}{c c c c c c c c c c c c c c c c c c c $						
$ \begin{array}{llllllllllllllllllllllllllllllllllll$	TH-24041 (Clay)	Maxim Crank Handle	e10			
TH-24057 (Clay)Crank Handle & Cover11TH-24206Dyad Operator (Reverse mount)9TH-24058 (Bronze)Roto Gear Operator3TH-24208Dyad Operator (Reverse mount)9TH-24066 (Dark Bronze)"Trimline" Cam Handle Lock15TH-24208Dyad Operator (Reverse mount)9TH-24067 (Dark Bronze)"Trimline" Cam Handle Lock15TH-24208Dyad Operator (Reverse mount)9TH-24067 (Dark Bronze)"Trimline" Cam Handle Lock15TH-24210Dyad Operator (Reverse mount)9TH-24077 (White)Single Pull Lever Operator1TH-24211Dyad Operator (Reverse mount)9TH-24079 (White)Duperator (Reverse mount)9TH-24211Dyad Operator (Reverse mount)9TH-24079 (White)Duperator (Reverse mount)9TH-24211Dyad Operator (Reverse mount)9TH-24079 (White)Duperator (Reverse mount)9TH-24211Dyad Operator (Reverse mount)9TH-24079 (White)Dupal Pull Lever Operator2TH-24213Dyad Operator (Reverse mount)9TH-24088 (White)Cank Handle & Cover11TH-24216 (Bronze - Left Hand)Maxim Dyad Operator6TH-24086 (White)Crank Handle & Cover11TH-24217 (Bronze - Right hand)Maxim Dyad Operator6TH-24090 (Bronze)Crank Handle & Cover11TH-24217 (Bronze - Right hand)Maxim Dyad Operator6TH-24090 (White)Single Pull Lever Operator11TH-24216 (Bronze - Right hand)Maxim Dyad Ope	TH-24055 (Clay)	"Entrygard" Operator Cover	(Plastic)12			
TH-24058 (Bronze)Roto Gear Operator3TH-24059 (White)Roto Gear Operator3TH-24059 (White)Roto Gear Operator3TH-24067 (Dark Bronze)"Trimline" Cam Handle Lock15TH-24076 (Clay)Operator Crank Handle10TH-24077 (White)Single Pull Lever Operator1TH-24078 (White)Single Pull Lever Operator1TH-24078 (White)Dual Pull Lever Operator1TH-24078 (White)Dual Pull Lever Operator2TH-24078 (White)Dual Pull Lever Operator2TH-24078 (White)Dual Pull Lever Operator2TH-24078 (White)Crank Handle & Cover11TH-24078 (White)Crank Handle & Cover11TH-2408 (White)Crank Handle & Cover11TH-2408 (White)Crank Handle & Cover11TH-2408 (White)Crank Handle & Cover11TH-24099 (Right)"Trimline" Cam Handle Lock (Chestnut)15TH-24099 (Bronze)Crasement Knob Handle10TH-24100 (Coppertone)Casement Knob Handle10TH-24101 (Clay)Casement Knob Handle10TH-24103 (Black)Locking Handle15TH-24104 (Coppertone)Trimline" Cam Handle16TH-24105 (Bronze)Crasement Locking Handle16TH-24106 (White)Locking Handle16						
TH-24059 (White)Roto Gear Operator3TH-24059 (White)Dyad Operator (Reverse mount)9TH-24066 (Dark Bronze)"Trimline" Cam Handle Lock.15TH-24070 (Clay)Dyad Operator (Reverse mount)9TH-24076 (Clay)Operator Crank Handle10TH-24070 (White)Dyad Operator (Reverse mount)9TH-24077 (White)Single Pull Lever Operator1TH-24210Dyad Operator (Reverse mount)9TH-24078 (White)Dual Pull Lever Operator1TH-24211Dyad Operator (Reverse mount)9TH-24078 (White)Dual Pull Lever Operator2TH-24213Dyad Operator (Reverse mount)9TH-24078 (White)Dual Pull Lever Operator2TH-24215Operator (Reverse mount)9TH-24078 (White)Carak Handle & Cover11TH-24216 (Bronze - Left Hand)Maxim Dyad Operator6TH-24088 (White)Crank Handle & Cover11TH-24217 (Bronze - Right hand)Maxim Dyad Operator6TH-24097 (White)Crank Handle & Cover11TH-24097 (White)Maxim Dyad Operator6TH-24088 (Bronze)Crank Handle & Cover11TH-24097 (White)Maxim Dyad Operator6TH-24099 (Brite White)Casement Knob Handle10TH-24207 (White)Maxim Dyad Operator6TH-24099 (Brite White)Casement Knob Handle10TH-24207 (White)Maxim Dyad Operator6TH-24097 (White)Casement Knob Handle10TH-24207 (Clay)Casement Knob Handle10TH-24098 (Bron						
TH-24066 (Dark Bronze)"Trimilne" Cam Handle Lock						
TH-24067 (Dark Bronze)Trimline" Cam Handle Lock15TH-24076 (Clay)Operator Crank Handle10TH-24077 (White)Single Pull Lever Operator1TH-24078 (White)Dual Pull Lever Operator1TH-24079 (White)Dual Pull Lever Operator2TH-24083 (White - Left hand)Maxim Dyad Operator6TH-24083 (White)Crank Handle & Cover11TH-24083 (Bronze)Crank Handle & Cover11TH-24089 (Clay)Crank Handle & Cover11TH-24090 (Clay)Crank Handle & Cover15TH-24090 (White)Single Pull Lever Operator1TH-24090 (Coppertone)Casement Knob Handle10TH-24100 (Coppertone)Casement Knob Handle10TH-24100 (Coppertone)Casement Knob Handle10TH-24101 (Clay)Casement Knob Handle10TH-24103 (Black)Locking Handle15TH-24104 (Coppertone)Thilding Cam Lock (Without lugs)13TH-24106 (White - L.H)Casement Locking Handle16						
TH-24076 (Clay)Operator Crank Handle10TH-24077 (White)Single Pull Lever Operator1TH-24078 (White)Dual Pull Lever Operator1TH-24078 (White)Dual Pull Lever Operator2TH-24078 (White)Dual Pull Lever Operator2TH-24082 (White - Left hand)Maxim Dyad Operator6TH-24083 (White - Right hand)Maxim Dyad Operator6TH-24084 (White)Crank Handle & Cover11TH-24087 (Bronze)Crank Handle & Cover11TH-24087 (Bronze)Crank Handle & Cover11TH-24089 (Clay)Crank Handle Lock (Chestnut)15TH-24096 (Bronze)Single Pull Lever Operator1TH-24096 (Bronze)Casement Knob Handle10TH-24100 (Coppertone)Casement Knob Handle10TH-24101 (Clay)Casement Knob Handle10TH-24103 (Black)Locking Handle10TH-24104 (Coppertone)Thile" Cam Locking Handle10TH-24106 (White - L.H.)Casement Locking Handle16					J 1	-
TH-24078 (White)Single Pull Lever Operator1TH-24213Dyad Operator (Reverse mount)9TH-24078 (White)Dual Pull Lever Operator2TH-24082 (White - Left hand)Maxim Dyad Operator6TH-24082 (White - Left hand)Maxim Dyad Operator66TH-24083 (White)Crank Handle & Cover11TH-24086 (White)Crank Handle & Cover11TH-24087 (Bronze)Crank Handle & Cover11TH-24092 (Right)Crank Handle & Cover11TH-24092 (Right)Trimline" Cam Handle Lock (Chestnut)15TH-24098 (Bronze)Single Pull Lever Operator1TH-24099 (Bronze)Single Pull Lever Operator1TH-24099 (Bronze)Casement Knob Handle10TH-24101 (Cay)Casement Knob Handle10TH-24103 (Black)Locking Handle15TH-24104 (Coppertone)Casement Locking Handle15TH-24105 (White - L.H.)Casement Locking Handle16						
TH-24079 (White)    Dual Pull Lever Operator    2      TH-24082 (White - Left hand)    Maxim Dyad Operator    6      TH-24083 (White - Right hand)    Maxim Dyad Operator    6      TH-24086 (White)    Crank Handle & Cover    11      TH-24087 (Bronze)    Crank Handle & Cover    11      TH-24087 (Bronze)    Crank Handle & Cover    11      TH-24087 (Bronze)    Crank Handle & Cover    11      TH-24089 (Clay)    Crank Handle & Cover    11      TH-24091 (Left)    "Trimline" Cam Handle Lock (Chestnut)    15      TH-24092 (Right)    "Single Pull Lever Operator    1      TH-24098 (Bronze)    Casement Knob Handle    10      TH-24098 (Bronze)    Casement Knob Handle    10      TH-24100 (Coppertone)    Casement Knob Handle    10      TH-24103 (Black)    Coking Handle    15      TH-24105 (Bronze - L.H.)    Casement Locking Handle    15      TH-24106 (White - L.H.)    Casement Locking Handle    16				TH-24212.	Dyad Operator (	Reverse mount)9
TH-24082 (White - Left hand)Maxim Dyad Operator6TH-24083 (White - Right hand)Maxim Dyad Operator6TH-24086 (White)Crank Handle & Cover11TH-24086 (White)Crank Handle & Cover11TH-24087 (Bronze)Crank Handle & Cover11TH-24099 (Clay)Crank Handle & Cover11TH-24091 (Left)"Trimline" Cam Handle Lock (Chestnut)15TH-24092 (Right)"Trimline" Cam Handle Lock (Chestnut)15TH-24093 (Bronze)Single Pull Lever Operator1TH-24098 (Bronze)Casement Knob Handle10TH-24109 (Coppertone)Casement Knob Handle10TH-24101 (Clay)Locking Handle15TH-24105 (Bronze - L.H.)Casement Locking Handle15TH-24106 (White - L.H.)Casement Locking Handle16						
TH-24083 (White - Right hand)    Maxim Dyad Operator    6      TH-24086 (White)    Crank Handle & Cover    11      TH-24087 (Bronze)    Crank Handle & Cover    11      TH-24089 (Clay)    Crank Handle & Cover    11      TH-24097 (Bronze)    Crank Handle & Cover    11      TH-24092 (Right)    "Trimline" Cam Handle Lock (Chestnut)    15      TH-24092 (Right)    "Trimline" Cam Handle Lock (Chestnut)    15      TH-24097 (White)    Single Pull Lever Operator    1      TH-24098 (Bronze)    Casement Knob Handle    10      TH-24100 (Coppertone)    Casement Knob Handle    10      TH-24103 (Black)    Locking Handle    15      TH-24105 (Bronze - L.H.)    Casement Locking Handle    16						
TH-24086 (White)    Crank Handle & Cover    11      TH-24087 (Bronze)    Crank Handle & Cover    11      TH-24089 (Clay)    Crank Handle & Cover    11      TH-24091 (Left)    Trimline" Cam Handle Lock (Chestnut)    15      TH-24092 (Right)    "Trimline" Cam Handle Lock (Chestnut)    15      TH-24096 (Bronze)    Single Pull Lever Operator    1      TH-24097 (White)    Single Pull Lever Operator    1      TH-24098 (Bronze)    Casement Knob Handle    10      TH-24099 (Brite White)    Casement Knob Handle    10      TH-24103 (Coppertone)    Casement Knob Handle    10      TH-24103 (Black)    Locking Handle    10      TH-24103 (Black)    Locking Handle    15      TH-24104 (Coppertone)    "Trimline" Cam Lock (Without lugs)    13      TH-24105 (Bronze - L.H.)    Casement Locking Handle    16      TH-24106 (White - L.H.)    Casement Locking Handle    16						
TH-24087 (Bronze)    Crank Handle & Cover    11      TH-24089 (Clay)    Crank Handle & Cover    11      TH-24091 (Left)    "Trimline" Cam Handle Lock (Chestnut)    15      TH-24092 (Right)    "Trimline" Cam Handle Lock (Chestnut)    15      TH-24096 (Bronze)    Single Pull Lever Operator    1      TH-24097 (White)    Single Pull Lever Operator    1      TH-24098 (Bronze)    Casement Knob Handle    10      TH-24099 (Brite White)    Casement Knob Handle    10      TH-24100 (Coppertone)    Casement Knob Handle    10      TH-24103 (Black)    Locking Handle    10      TH-24103 (Bronze)    Trimline" Cam Lock (Without lugs)    13      TH-24105 (Bronze - L.H.)    Casement Locking Handle    16				1H-24217	(Bronze - Right hand)Maxim Dya	d Operator6
TH-24089 (Clay)    Crank Handle & Cover    11      TH-24091 (Left)    "Trimline" Cam Handle Lock (Chestnut)    15      TH-24092 (Right)    "Trimline" Cam Handle Lock (Chestnut)    15      TH-24096 (Bronze)    Single Pull Lever Operator    1      TH-24097 (White)    Single Pull Lever Operator    1      TH-24098 (Bronze)    Casement Knob Handle    10      TH-24099 (Brite White)    Casement Knob Handle    10      TH-24100 (Coppertone)    Casement Knob Handle    10      TH-24103 (Black)    Locking Handle    10      TH-24103 (Black)    Locking Handle    10      TH-24103 (Bronze - L.H.)    Casement Locking Handle    10      TH-24104 (Coppertone)    Trimline" Cam Lock (Without lugs)    13      TH-24105 (Bronze - L.H.)    Casement Locking Handle    16      TH-24106 (White - L.H.)    Casement Locking Handle    16						
TH-24091 (Left)    "Trimline" Cam Handle Lock (Chestnut)    15      TH-24092 (Right)    "Trimline" Cam Handle Lock (Chestnut)    15      TH-24096 (Bronze)    Single Pull Lever Operator    1      TH-24097 (White)    Single Pull Lever Operator    1      TH-24098 (Bronze)    Casement Knob Handle    10      TH-24099 (Brite White)    Casement Knob Handle    10      TH-24100 (Coppertone)    Casement Knob Handle    10      TH-24103 (Black)    Locking Handle    10      TH-24103 (Black)    Locking Handle    10      TH-24103 (Bronze)    Casement Knob Handle    10      TH-24103 (Black)    Locking Handle    10      TH-24103 (Black)    Locking Handle    15      TH-24104 (Coppertone)    Trimline" Cam Lock (Without lugs)    13      TH-24105 (Bronze - L.H.)    Casement Locking Handle    16      TH-24106 (White - L.H.)    Casement Locking Handle    16						
TH-24096 (Bronze)    Single Pull Lever Operator    1      TH-24097 (White)    Single Pull Lever Operator    1      TH-24098 (Bronze)    Casement Knob Handle    10      TH-24099 (Brite White)    Casement Knob Handle    10      TH-24100 (Coppertone)    Casement Knob Handle    10      TH-24101 (Clay)    Casement Knob Handle    10      TH-24103 (Black)    Locking Handle    15      TH-24104 (Coppertone)    Trimline" Cam Lock (Without lugs)    13      TH-24105 (Bronze - L.H.)    Casement Locking Handle    16      TH-24106 (White - L.H.)    Casement Locking Handle    16						
TH-24097 (White)    Single Pull Lever Operator    1      TH-24098 (Bronze)    Casement Knob Handle    10      TH-24099 (Brite White)    Casement Knob Handle    10      TH-24100 (Coppertone)    Casement Knob Handle    10      TH-24101 (Clay)    Casement Knob Handle    10      TH-24103 (Black)    Locking Handle    15      TH-24104 (Coppertone)    Timiline" Cam Lock (Without lugs)    13      TH-24105 (Bronze - L.H.)    Casement Locking Handle    16      TH-24106 (White - L.H.)    Casement Locking Handle    16						
TH-24098 (Bronze)    Casement Knob Handle    10      TH-24099 (Brite White)    Casement Knob Handle    10      TH-24100 (Coppertone)    Casement Knob Handle    10      TH-24101 (Clay)    Casement Knob Handle    10      TH-24103 (Black)    Locking Handle    10      TH-24104 (Coppertone)    Timline" Cam Lock (Without lugs)    13      TH-24105 (Bronze - L.H.)    Casement Locking Handle    16      TH-24106 (White - L.H.)    Casement Locking Handle    16						
TH-24099 (Brite White)    Casement Knob Handle    10      TH-24100 (Coppertone)    Casement Knob Handle    10      TH-24101 (Clay)    Casement Knob Handle    10      TH-24103 (Black)    Locking Handle    15      TH-24104 (Coppertone)    "Trimline" Cam Lock (Without lugs)    13      TH-24105 (Bronze - L.H.)    Casement Locking Handle    16      TH-24106 (White - L.H.)    Casement Locking Handle    16						
TH-24100 (Coppertone)    Casement Knob Handle    10      TH-24101 (Clay)    Casement Knob Handle    10      TH-24103 (Black)    Locking Handle    15      TH-24104 (Coppertone)    "Trimline" Cam Lock (Without lugs)    13      TH-24105 (Bronze - L.H.)    Casement Locking Handle    16      TH-24106 (White - L.H.)    Casement Locking Handle    16						
TH-24101 (Clay)						
TH-24103 (Black)Trimline" Cam Lock (Without lugs)15 TH-24104 (Coppertone)"Trimline" Cam Lock (Without lugs)13 TH-24105 (Bronze - L.H.)Casement Locking Handle						
TH-24104 (Coppertone)"Trimline" Cam Lock (Without lugs)						
TH-24105 (Bronze - L.H.)Casement Locking Handle						
TH-24106 (White - L.H.)Casement Locking Handle16						
TH-24107 (Coppertone - L.H.)Casement Locking Handle16						
	TH-24107 (Coppertone	- L.H.)Casement Locking Han	dle16			



# **North America's Largest Supplier** of Replacement Window & Door Hardware

